



# Basicity as a Thermodynamic Descriptor of Carbanions Reactivity with Carbon Dioxide: Application to the Carboxylation of $\alpha$ , $\beta$ -Unsaturated Ketones

Pietro Franceschi<sup>1†</sup>, Catia Nicoletti<sup>1†</sup>, Ruggero Bonetto<sup>1</sup>, Marcella Bonchio<sup>1</sup>, Mirco Natali<sup>2</sup>, Luca Dell'Amico<sup>1</sup> and Andrea Sartorel<sup>1</sup>\*

<sup>1</sup>Nano and Molecular Catalysis Laboratory, Department of Chemical Sciences, University of Padova, Padova, Italy, <sup>2</sup>Department of Chemical, Pharmaceutical and Agricultural Sciences (DOCPAS), University of Ferrara, and Centro Interuniversitario per La Conversione Chimica Dell'Energia Solare (SOLARCHEM), Ferrara, Italy

#### **OPEN ACCESS**

#### Edited by:

Simelys Hernández, Politecnico di Torino, Italy

#### Reviewed by:

Vitaly Chaban, Harvard University, United States Liang-Nian He, Nankai University, China Ji-Woong Lee, University of Copenhagen, Denmark

#### \*Correspondence:

Andrea Sartorel andrea.sartorel@unipd.it <sup>†</sup>These authors have contributed equally to this work

#### Specialty section:

This article was submitted to Catalysis and Photocatalysis, a section of the journal Frontiers in Chemistry

Received: 27 September 2021 Accepted: 28 October 2021 Published: 24 November 2021

#### Citation:

Franceschi P, Nicoletti C, Bonetto R, Bonchio M, Natali M, Dell'Amico L and Sartorel A (2021) Basicity as a Thermodynamic Descriptor of Carbanions Reactivity with Carbon Dioxide: Application to the Carboxylation of α, β-Unsaturated Ketones. Front. Chem. 9:783993. doi: 10.3389/fchem.2021.783993 The utilization of carbon dioxide as a raw material represents nowadays an appealing strategy in the renewable energy, organic synthesis, and green chemistry fields. Besides reduction strategies, carbon dioxide can be exploited as a single-carbon-atom building block through its fixation into organic scaffolds with the formation of new C-C bonds (carboxylation processes). In this case, activation of the organic substrate is commonly required, upon formation of a carbanion C<sup>-</sup>, being sufficiently reactive toward the addition of CO<sub>2</sub>. However, the prediction of the reactivity of C<sup>-</sup> with CO<sub>2</sub> is often problematic with the process being possibly associated with unfavorable thermodynamics. In this contribution, we present a thermodynamic analysis combined with density functional theory calculations on 50 organic molecules enabling the achievement of a linear correlation of the standard free energy ( $\Delta G^0$ ) of the carboxylation reaction with the basicity of the carbanion C<sup>-</sup>, expressed as the pK<sub>a</sub> of the CH/C<sup>-</sup> couple. The analysis identifies a threshold pK<sub>a</sub> of ca 36 (in CH<sub>3</sub>CN) for the CH/C<sup>-</sup> couple, above which the  $\Delta G^0$  of the carboxylation reaction is negative and indicative of a favorable process. We then apply the model to a real case involving electrochemical carboxylation of flavone and chalcone as model compounds of  $\alpha$ , $\beta$ -unsaturated ketones. Carboxylation occurs in the  $\beta$ -position from the doubly reduced dianion intermediates of flavone and chalcone (calculated  $\Delta G^0$  of carboxylation in  $\beta = -12.8$  and -20.0 Kcalmol<sup>-1</sup> for flavone and chalcone, respectively, associated with pK<sub>a</sub> values for the conjugate acids of 50.6 and 51.8, respectively). Conversely, the one-electron reduced radical anions are not reactive toward carboxylation ( $\Delta G^0 > +20$ Kcalmol<sup>-1</sup> for both substrates, in either  $\alpha$  or  $\beta$  position, consistent with pKa of the conjugate acids < 18.5). For all the possible intermediates, the plot of calculated  $\Delta G^0$  of carboxylation vs.  $pK_a$  is consistent with the linear correlation model developed. The application of the  $\Delta G^0$  vs. pKa correlation is finally discussed for alternative reaction mechanisms and for carboxylation of other C=C and C=O double bonds. These results offer a new mechanistic tool for the interpretation of the reactivity of CO<sub>2</sub> with organic intermediates.

Keywords: carbon dioxide fixation, thermodynamic analysis, DFT calculations, reaction intermediates, unsaturated carbonyl

1

#### INTRODUCTION

The activation and transformation of small molecules are pillars of artificial photosynthesis. In particular, carbon dioxide is an appealing target substrate because it is the product of combustion of organic compounds, and its levels in the atmosphere are continuously rising due to anthropogenic emissions while contributing to the greenhouse effect and global warming. Activation of CO<sub>2</sub> can be accomplished through reduction routes (Francke et al., 2018; Melchionna et al., 2021) in which desirable products are carbon monoxide, formic acid, methanol, methane, or > C2 species (Albero et al., 2020). Alternatively, carbon dioxide can be exploited in cyclic carbonates or heterocycle formation (North et al., 2010; Fiorani et al., 2015; Yu and He, 2015; Guo et al., 2021; Vieira et al., 2018, 2019; Faria et al., 2021) or as a single-carbon-atom building block for its fixation into organic compounds (Liu et al., 2015; Cao et al., 2018; Cherubini-Celli et al., 2018; Tlili and Lakhdar, 2020; Zhang et al., 2020; Sahoo et al., 2021; Yuan et al., 2021; He et al., 2020) upon creation of new C-C or C-heteroatom bonds. Mechanistically, these processes can be accomplished through 1) the reduction of carbon dioxide to its radical anion, followed by its reaction with the organic scaffold (in dimethylformamide,  $E^0(CO_2/CO_2^{\bullet-}) =$ -2.21 V vs. saturated calomel electrode, SCE, corresponding to -1.97 V vs. standard hydrogen electrode) (Lamy et al., 1977; Otero et al., 2006; Berto et al., 2015) or 2) upon the formation of reduced intermediates of the organic substrate accomplished through chemical, electrochemical, or photochemical routes and their subsequent reactivity with  $CO_2$  (Yuan et al., 2021).

This second possibility includes reductive activation of C-LG bonds (LG<sup>-</sup> is a leaving group, often a halide ion) (Meng et al., 2017; Isse et al., 1998; Isse et al., 2002; Isse and Gennaro, 2002; Scialdone et al., 2008; Durante et al., 2013) of C=C or C=N double bonds (Seo et al., 2017; Fan et al., 2018; Chen et al., 2020; Fan et al., 2018; Schmalzbauer et al., 2020) and of C-H bonds (Gui et al., 2017; Seo et al., 2017; He et al., 2020). Recent examples include activation of substituted olefins (Alkayal et al., 2021), of diverse carbonyl compounds (Okumura and Uozumi, 2021) including  $\alpha$ -ketoamides and  $\alpha$ -ketoesters (Cao et al., 2021),  $\alpha,\beta$ -unsaturated esters (Sheta et al., 2021) and ketones (Chen et al., 2020), and of aldimines generated *in situ* for  $\alpha$ -aminoacid synthesis (Naito et al., 2021).

In all cases, a carbanion (hereafter generally indicated as  $C^-$ ) is postulated to be the key intermediate that reacts with  $CO_2$ although the nature of the reactive species and the mechanistic comprehension of the reactivity often remain elusive.

As reported by Mayr and coworkers (Li et al., 2020), the prediction of the reactivity of carbon-based nucleophiles with  $CO_2$  is problematic using linear-free energy relationships based on nucleophilicity and electrophilicity parameters (Li et al., 2020; Orlandi et al., 2021); the failure to observe carboxylation products with a variety of nucleophilic carbanions may be caused by unfavorable thermodynamics of the reaction (Li et al., 2020).

Therefore, we aimed at developing a general tool to predict the thermodynamics of a carboxylation reaction involving a carbonbased anion  $C^-$  by exploiting the basicity of  $C^-$  as a thermodynamic parameter. We propose a thermodynamic analysis supported by density functional theory calculations on 50 small organic molecules that enable the to correlate the standard free energy of the carboxylation reaction with the basicity of the carbanion C<sup>-</sup>, expressed in terms of the pK<sub>a</sub> of the C-H/C<sup>-</sup>couple. We then apply the model to a real case involving electrochemical carboxylation of  $\alpha$ , $\beta$ -unsaturated carbonyls as the selected model substrates, and finally discuss alternative reaction mechanisms for the carboxylation of C=C and C=O double bonds.

#### **RESULTS AND DISCUSSION**

## Thermodynamic and DFT Analysis of Carbanions Reactivity with CO<sub>2</sub>

We employed a thermodynamic analysis to correlate the standard free energy of carboxylation of  $C^-$  ( $\Delta G_1^0$  in **Eq. 1**) with the basicity of the carbanion (expressed on the basis of the pK<sub>a</sub> of the conjugate acid C-H, **Eq. 2**) as a thermodynamic descriptor of its reactivity. This analysis was inspired by a similar one reported by Kubiak and coworkers for correlating the hydricity of metal hydrides with the redox potential of the metal center and for evaluating the standard free energy for the reaction of the metal hydride with CO<sub>2</sub> to produce formate (Waldie et al., 2018).

$$C^{-} + CO_2 \rightleftharpoons C - CO_2^{-} \quad \Delta G_1^0 \tag{1}$$

$$C - H \rightleftharpoons C^{-} + H^{+} \qquad \Delta G_{2}^{0} = +2.303 RT \cdot pK_{a}(CH, C^{-})$$
 (2)

We then considered **Eqs. 3, 4**, for which the  $\Delta G^0$  in acetonitrile is reported (Waldie et al., 2018), with the goal of expressing the  $\Delta G_1^0$  as a function of the pK<sub>a</sub> of the C-H/C- couple.

$$H - CO_2^- \rightleftharpoons H^- + CO_2 \qquad \Delta G_3^0 = +44 \, K calmol^{-1} \, in \, CH_3 CN \tag{3}$$

$$H^{-} + H^{+} \rightleftharpoons H_{2} \qquad \Delta G_{4}^{0} = -76 \, K calmol^{-1} \, in \, CH_{3} CN \qquad (4)$$

Eq. 5 derives from the sum of Eqs. 1-4:

$$C - H + H - CO_2^- \rightleftharpoons C - CO_2^- + H_2 \quad \Delta G_5^0 \tag{5}$$

 $\Delta G_5^0$  (in kcalmol<sup>-1</sup>), thus, results in

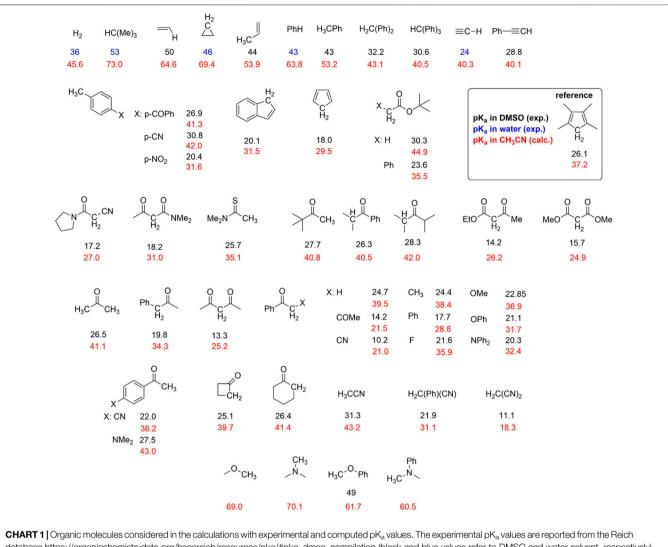
$$\Delta G_5^0 \left( K calmol^{-1} \right) = \Delta G_1^0 + 2.303 RT \cdot pK_a \left( CH, C^- \right) + 44 - 76$$
(6)

and, rearranging,

$$\{\Delta G_1^0 - \Delta G_5^0\} (Kcal \ mol^{-1}) = +32 - 2.303 RT \cdot pK_a (CH, C^{-})$$
(7)

**Eq. 7**, thus, predicts that the difference between  $\Delta G_1^0$  and  $\Delta G_5^0$  depends linearly on the pK<sub>a</sub> of the C-H/C<sup>-</sup> couple.

In order to evaluate the separate dependence of  $\Delta G_1^0$  and  $\Delta G_5^0$ on the pK<sub>a</sub> predicted by **Eq. 7**, we performed DFT calculations on 50 organic molecules containing C-H groups spanning different acidity with experimental pK<sub>a</sub> in the range 9 ÷ 53 reported mainly in dimethylsulfoxide (DMSO), see **Chart 1** (experimental pK<sub>a</sub> values are reported from the Reich database: https:// organicchemistrydata.org/hansreich/resources/pka/#pka\_dmso\_ compilation). The choice of these 50 molecules was based on the simplicity of the organic scaffold, on the availability of the



**CHART 1** [Organic molecules considered in the calculations with experimental and computed  $p_{R_a}$  values. The experimental  $p_{R_a}$  values are reported from the Reich database https://organicchemistrydata.org/hansreich/resources/pka/#pka\_dmso\_compilation (black and blue values refer to DMSO and water solvent, respectively). Computed  $p_{R_a}$  values (red) were evaluated by DFT calculations using the relative determination method (Ding et al., 2009), by selecting 1,2,3,4-tetramethylcyclopentadiene as the reference ( $p_{R_a} = 37.2$ ).

experimental pK<sub>a</sub>, and on the possibility of spanning a sufficiently large range of acidity. For these molecules, we calculated the pK<sub>a</sub> of the C-H groups (**Eq. 2**), the  $\Delta G^0$  of carboxylation of the anion C<sup>-</sup> (**Eq. 1**), and the  $\Delta G^0$  referred to **Eq. 5**, employing a geometry optimization at a b3lyp/6–311g (d,p) level with frequency analysis (Mateos et al., 2020), and including a continuum model for the acetonitrile solvent. Acetonitrile was considered because it provides a high solubility of CO<sub>2</sub> of 0.28 M (Azcarate et al., 2016) and, thus, is widely used in carboxylation reactions. The calculations were done on the parent neutral molecules, on the corresponding carbanions, and on the carboxylated products, i.e., on 150 species.

Several experimental pK<sub>a</sub> values of C-H moieties are reported in DMSO; however, pK<sub>a</sub> is solvent-dependent (Daasbjerg, 1995; Workentin et al., 1995; Izutzu, 1990), and in acetonitrile, it can be rescaled according to pK<sub>a</sub> (CH<sub>3</sub>CN) = 11.6 + 0.98  $\cdot$  pK<sub>a</sub> (DMSO); (Ding et al., 2009; Roszak et al., 2019). When experimental values are not available (as in the case of some intermediates discussed in this work, *vide infra*),  $pK_a$  can be predicted computationally. Thus, the  $pK_a$  values of the C-H groups of the 50 species in **Chart 1** were calculated by DFT, using the *relative* determination method (Ding et al., 2009; Kadiyala et al., 2013; Fu et al., 2005) by employing 1,2,3,4-tetramethylcyclopentadiene reference ( $pK_a$  value in CH<sub>3</sub>CN of 37.2 derived from an experimental  $pK_a = 26.1$  in DMSO).

As shown in the top panel of **Figure 1**, the plot of calculated vs. experimental (derived values in CH<sub>3</sub>CN) pK<sub>a</sub> values show a linear correlation with a slope of 1.17 ± 0.04, an intercept of -4.7 ± 1.6, and an R-square of 0.95; except for one case, all the points stand within the 95% confidence interval of the linear correlation; the major deviations are observed for species with experimental pK<sub>a</sub> values > 35, for which the available data are more limited and subject to uncertainties.

We then determined the  $\Delta G^0$  of reactions 1 and 5 (by the difference between the calculated free energy of products and

reactants) for the 50 organic substrates and plotted the calculated  $\Delta G_1^0$  and  $\Delta G_5^0$  values versus the calculated pK<sub>a</sub> of the C-H/ C<sup>-</sup>couples (Figure 1, bottom panel). Interestingly, the plot of  $\Delta G_1^0$  shows a marked dependence on pK<sub>a</sub> (light gray dots in Figure 1, bottom) observing a trend fitted with a linear equation having a slope of  $-1.30 \pm 0.04$  Kcalmol<sup>-1</sup> and an R-square of 0.96; the slope is close to the value of -2.303RT = -1.36 Kcalmol<sup>-1</sup> at 298 K (Wiedner et al., 2016) and, thus, indicates that the major dependence of the  $(\Delta G_1^0 - \Delta G_5^0)$  left term in **Eq. 7** on the pK<sub>a</sub> is associated with the contribution of  $\Delta G_1^0$ . Consistently, the plot of  $\Delta G_5^0$  shows a weak pK<sub>a</sub> dependence with a slope of 0.06 ± 0.03 Kcalmol<sup>-1</sup> resulting from the linear fitting (dark gray dots in Figure 1, bottom panel); this weak dependence can be explained by considering that  $\Delta G_5^0$  can be approximated as in Eq. 8 (i.e., by considering negligible entropic effects and expressing the  $\Delta G_5^0$  as the difference/sum of bond enthalpies DH of the bonds being formed/broken in Eq. 5):

$$\Delta G_5^0 \approx -DH_{H-H} - DH_{C-C(OO)} + DH_{H-C(OO)} + DH_{C-H}$$
(8)

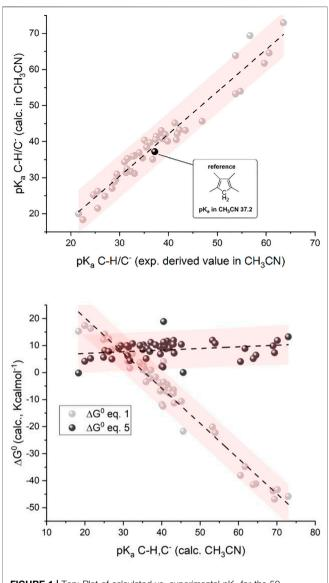
considering  $DH_{H-H} = +104 \text{ kcalmol}^{-1}$  and  $DH_{H-C(OO)} = +96 \text{ kcalmol}^{-1}$ , (Blanksby and Ellison, 2003), the weak dependence of  $\Delta G_5^0$  on pK<sub>a</sub> is, thus, associated with the variation of *DH* of C-C(OO) and C-H bonds (Eq. 5).

In short, the presented analysis supports a linear correlation of the standard free energy of carboxylation of  $C^-$  ( $\Delta G_1^0$  in **Eq. 1**) with the pK<sub>a</sub> of the C-H/C<sup>-</sup> couples (**Eq. 2**) with a slope close to the theoretical value of -2.303RT = -1.36 Kcalmol<sup>-1</sup> at 298 K; interestingly, the calculations predict a threshold pK<sub>a</sub> value of ca 36 (in CH<sub>3</sub>CN, corresponding to ca 25 in DMSO) for the C-H/C<sup>-</sup> couple that delimits positive/negative values of  $\Delta G_1^0$  of the carboxylation reaction.

Clearly, the  $\Delta G_1^0$  is associated with the equilibrium constant of **Eq. 1**, implying that, under suitable conditions (high CO<sub>2</sub> concentration or pressure), the carboxylation of the carbanion can be observed also in the case of a slightly positive  $\Delta G_1^0$ . Indeed, carboxylation of indene and phenylacetonitrile (calc. pK<sub>a</sub> 31.5 and 31.1, respectively; calc.  $\Delta G_1^0$  +7 and +4 Kcalmol<sup>-1</sup>, respectively) was observed in DMSO in the presence of carbon dioxide, 18-crown-6 and K<sub>2</sub>CO<sub>3</sub> as a base (Chiba et al., 1992; Chiba et al., 1994). The occurrence of an equilibrium in **Eq. 1** is also associated with microscopic reversibility, by which backward decarboxylation can occur (Destro et al., 2020; Kong et al., 2020; Zhou et al., 2021): carboxylation and decarboxylation processes are typically associated with a low energy barrier in aprotic solvents (Zhou et al., 2021).

# Evaluation of the Model for Electrochemical Carboxylation of $\alpha$ , $\beta$ -Unsaturated Carbonyls

We then examined the consistency of the predictive model with the experimental electrochemical carboxylation of flavone and chalcone as representatives of  $\alpha$ , $\beta$ -unsaturated carbonyl scaffolds retaining significant biological interest (Zhuang et al., 2017; Pietta, 2000). Moreover, under cathodic conditions, these substrates lead to the formation of multiple reduced



**FIGURE 1** | Top: Plot of calculated vs. experimental pK<sub>a</sub> for the 50 organic substances considered; see **Chart 1** (CH/C<sup>-</sup> couples; 1,2,3,4-tetramethylcyclopentadiene as the reference; see the black dot with pK<sub>a</sub> = 37.2 in CH<sub>3</sub>CN). Bottom: Plot of calculated standard free energy of carboxylation ( $\Delta G_1^0$ , light gray dots) and standard free energy for **Eq. 5** ( $\Delta G_5^0$ , dark gray dots) vs. calculated pK<sub>a</sub> of the C-H/C<sup>-</sup> couples. In the calculations,  $\Delta G_1^0$  of carboxylation (**Eq. 1**) was considered as the free energy of the C-CO<sub>2</sub> species, subtracting the free energy of C<sup>-</sup> and of CO<sub>2</sub>; the calculation on the CO<sub>2</sub> molecule still considered the continuous model of acetonitrile solvent. The pink shaded areas represent the 95% confidence interval of the correlations.

intermediates, thus providing an ideal platform to assess their reactivity with carbon dioxide: the electrochemical methodology is indeed suitable to selectively generate the desired intermediate by tuning the operating potential.

#### Carboxylation of Flavone

Cyclic voltammetry of flavone F under cathodic scan shows a first, quasi-reversible wave at  $E_{1/2} = -2.09 \text{ V} \text{ vs Fc}^+/\text{Fc} (\Delta E = 120 \text{ mV})$ 

due to the one-electron reduction of **F** to the flavone radical anion, **F(RA)** (see **Figure 2**); scanning the CV analysis toward more negative potentials, a second, irreversible wave is observed peaking at E = -2.71 V vs Fc<sup>+</sup>/Fc, associated with the formation of the dianion **F(DA)** and its further reduction (see **Figure 2**); previous polarographic evidence suggests the occurrence of a two-electron process for this second wave due to a further irreversible reduction of **F(DA)** at this potential (Vakulskaya et al., 2011). Under CO<sub>2</sub> saturation, the first wave becomes completely irreversible, and the cathodic peak shifts toward less negative potentials by 50 mV (**Figure 2**). A major change is instead associated with the second wave, suggesting reactivity of **F(DA)** with CO<sub>2</sub>; the decrease of the current suggests that the presence of CO<sub>2</sub> inhibits the further reduction of the **F(DA)** with the latter likely involved in a different reaction pathway with CO<sub>2</sub>.

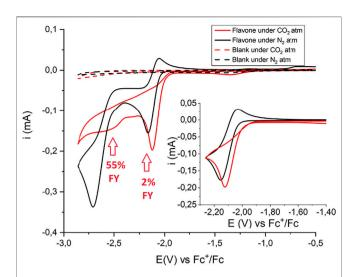
Controlled potential electrolysis (CPE) experiments were then performed to assess the reactivity of both the F(RA) and F(DA)species by applying a suitable operating potential to a glassy carbon rod working electrode. Electrolysis was conducted in a cell with two compartments separated by a ceramic frit. To evaluate the Faradaic yield of formation of the carboxylation product(s), an esterification procedure was performed involving treatment of the electrolyzed solution with  $H_2SO_4$  in methanol for 1 h under microwave heating at 80°C (Scheme 1).

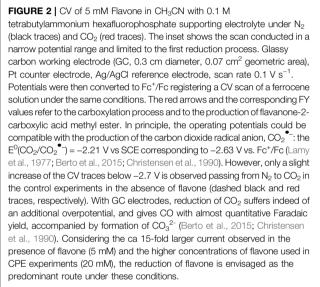
**Reactivity of flavone radical anion,** F(RA): In the presence of CO<sub>2</sub>, a CPE held at -2.21 V (a potential associated with the electrogeneration of F(RA)), led to the production of flavanone-2-carboxylic acid methyl ester in a 2% Faradaic yield (Scheme 1, see also the red arrow in Figure 2; in CPE, a 20 mM concentration of flavone was used, fourfold higher with respect to CV conditions), and the electrolysis led mainly to the formation of 2,2-biflavanone (racemate and meso forms) dimerization by-products (see Supporting Information) (Sisa et al., 2010). This result suggests that F(RA) is not an intermediate favorably reacting with CO<sub>2</sub> along a carboxylation reaction.

The unfavorable reactivity of F(RA) with CO<sub>2</sub> is supported by DFT analysis. F(RA) was optimized as a doublet, displaying spin density mainly at the carbon in  $\beta$  to the carbonyl group (0.28 spin density) at the ortho and para positions of the phenyl ring in  $\beta$ (0.16–0.22 spin density) and at the carbonyl group (0.12 and 0.13 spin density at the carbon and oxygen atoms, respectively); no significant spin density is observed at the carbon in  $\alpha$  to the carbonyl (see **Supplementary Figure S1**).

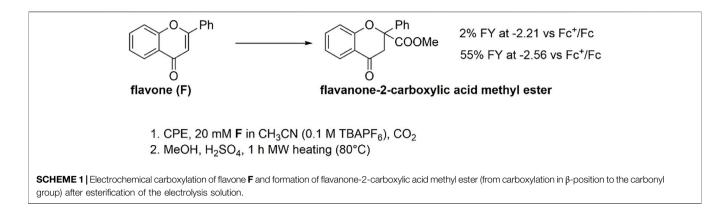
Calculations on the conjugate acids of  $\mathbf{F}(\mathbf{RA})$  were performed by considering protonation of  $\mathbf{F}(\mathbf{RA})$  in  $\alpha$  or  $\beta$  positions; the computed free energies allowed to determine the calculated  $pK_a$ of the C-H/C<sup>-</sup> couples according to the abovementioned procedure, resulting in  $pK_a$  values of 18.6 and 11.8 for the  $\alpha$ and  $\beta$  positions, respectively. Both these values fall above the previously discussed threshold to reach a favorable carboxylation process. Consistently, a calculated  $\Delta G^0$  of +19.6 kcalmol<sup>-1</sup> was found for the carboxylation of  $\mathbf{F}(\mathbf{RA})$  in  $\alpha$  position, and the carboxylation product of  $\mathbf{F}(\mathbf{RA})$  in the  $\beta$  position was unstable during the optimization process, decomposing into CO<sub>2</sub> and  $\mathbf{F}(\mathbf{RA})$ ; see Scheme 2 and Figure 3.

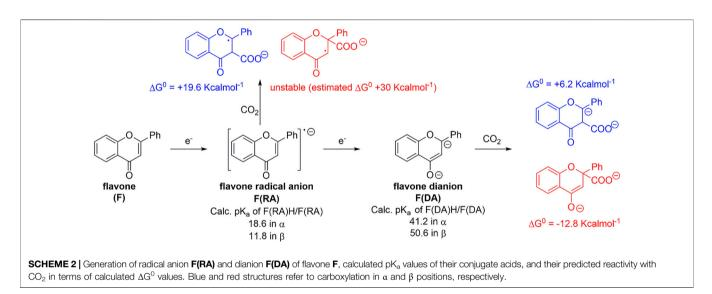
**Reactivity of flavone dianion, F(DA)**: CPE at -2.56 V vs Fc<sup>+</sup>/ Fc (**Scheme 1**, see also the red arrow in **Figure 2**) leads to the





β-C carboxylation of flavone with 55% Faradaic yield upon isolation of the flavanone-2-carboxylic acid methyl ester. This evidence indicates a reaction of F(DA) with  $CO_2$  in the β-position (Senboku et al., 2011; Senboku et al., 2012). The reactivity of F(DA) with CO<sub>2</sub> was supported by DFT calculations. F(DA) was optimized as a singlet state (Supplementary Figure S2), and similarly to the case of F(RA) previously discussed, calculations on the conjugate acids of the F(DA) were performed by considering protonation of F(DA) in the  $\alpha$  and  $\beta$  positions to determine the calculated pK<sub>a</sub> of the C-H/C<sup>-</sup> couples: pK<sub>a</sub> values of 41.2 and 50.6 were obtained for the conjugate acids of F(DA) in the  $\alpha$  and  $\beta$  positions, respectively (Scheme 2 and Figure 3). Concerning the carboxylation upon reaction of F(DA) with CO<sub>2</sub>, calculated  $\Delta G^0$  of +6.2 kcalmol<sup>-1</sup> and of -12.8 Kcalmol<sup>-1</sup> were found for the carboxylation of F(DA) in the  $\alpha$  and  $\beta$  positions, respectively (Scheme 2 and Figure 3), thus supporting the preferred carboxylation in  $\beta$ -position (Senboku et al., 2011; Senboku et al., 2012).





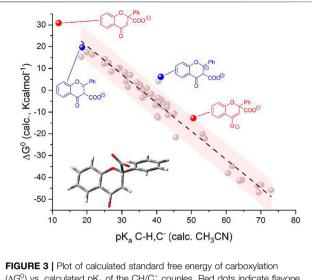
Importantly, the calculated  $\Delta G^0$  vs pK<sub>a</sub> values for F(RA) (in the  $\alpha$  position) and F(DA) (in both  $\alpha$  and  $\beta$  positions) were observed to be consistent with the trend predicted in Figure 1 right for the 50 organic substrates (Scheme 2 and Figure 3).

#### Carboxylation of Trans-Chalcone

An analogous scenario was reached exploring the carboxylation of trans-chalcone (C). The CV analysis under cathodic scan and N<sub>2</sub> atmosphere shows the presence of a first irreversible wave peaking at -1.9 V vs Fc<sup>+</sup>/Fc, attributed to the formation of the chalcone radical anion C(RA), Supplementary Figure S3. This is followed by a second wave, composed of two contributions at  $E_{1/2}$  = -2.3 V vs Fc<sup>+</sup>/Fc and E<sub>1/2</sub> = -2.45 V vs Fc<sup>+</sup>/Fc, likely associated with the formation of the chalcone dianion C(DA) (Chen et al., 2020); the splitting of the wave into two contributions with ca halved intensity with respect to the first one could be ascribed to the rotation of the C-C bond in C(RA), leading to two cis/trans isomeric forms that are further reduced to C(DA) at slightly different potentials. Upon addition of CO2, the first wave is almost unaffected, and the second one shows marked changes with the formation of a single irreversible wave peaking at  $E_{pc}$  = -2.5 V vs. Fc<sup>+</sup>/Fc and, thus, suggesting reactivity of C(DA) with CO<sub>2</sub>. This is confirmed by CPE experiments, that allowed the isolation of methyl-4-oxo-2,4-diphenylbutanoate with 41% FY upon electrolysis at -2.7 V vs Fc<sup>+</sup>/Fc followed by esterification of the carboxylate product, consistent with effective carboxylation in the  $\beta$  position to the carbonyl group (**Scheme 3**).

Similar to what previously discussed in the case of flavone, the reactivity trend of chalcone reduced species **C(RA)** and **C(DA)** toward CO<sub>2</sub> was supported by DFT calculations (**Scheme 4** and **Figure 4**). **C(RA)**, optimized as a doublet, shows a planar structure and a spin density localized mainly on the carbon in  $\beta$  to the carbonyl (0.33 spin density) and on the carbonyl group (0.18 and 0.19 spin density for C and O, respectively); see **Supplementary Figure S4**. Calculations on the conjugate acids of **C(RA)** by considering a protonation in the  $\alpha$  and  $\beta$  positions to the carbonyl, lead to the determination of pK<sub>a</sub> values of 18.5 and 18.2 in the  $\alpha$  and  $\beta$  positions, respectively; these pK<sub>a</sub> values are below the predicted threshold of reactivity with CO<sub>2</sub>, and consistently, positive  $\Delta G^0$  of +22.0 and of +20.2 kcalmol<sup>-1</sup> were obtained for the carboxylation of **C(RA)** in the  $\alpha$  and  $\beta$  positions, respectively, in the  $\alpha$  and  $\beta$  positions, respectively.

Optimization of **C(DA)** as a singlet led to a planar structure (**Supplementary Figure S5**); calculations on the conjugate acids of **C(DA)** by inserting a proton in the  $\alpha$  and  $\beta$  positions, led to the determination of pK<sub>a</sub> of 43.1 and 51.8 for C-H groups in the  $\alpha$  and



 $(\Delta G^0_1)$  vs. calculated pK\_a of the CH/C<sup>-</sup> couples. Red dots indicate flavone derivatives upon carboxylation in the  $\beta$  position; blue dots indicate flavone derivatives upon carboxylation in the  $\alpha$  position. The carboxylation product in  $\beta$  starting from F(RA) is unstable during the calculation and explodes releasing CO<sub>2</sub>: in this case, the  $\Delta G^0$  value is extrapolated by the linear correlations among the 50 organic substrates. Inset: optimized geometry of the carboxylated product in  $\beta$  starting from **F(DA)**. The light gray dots indicate the 50 organic molecules reported in **Chart 1** and plotted in **Figure 1**.

 $\beta$  positions, respectively. Consistently, negative  $\Delta G^0$  for the carboxylation reaction involving C(DA) were determined of -3.9 and -20.0 Kcalmol<sup>-1</sup> for the  $\alpha$  and  $\beta$  positions, respectively (Scheme 4 and Figure 4).

Again, the calculated  $\Delta G^0$  vs. pK<sub>a</sub> values for C(RA) and C(DA) in both  $\alpha$  and  $\beta$  positions were observed to be consistent with the linear trend predicted in Figure 1 for the 50 organic substrates (Figure 4) with all the points standing within the 95% confidence interval, supporting the need to generate the dianion of chalcone to achieve the carboxylation in the  $\beta$ -position as experimentally observed.

### Alternative Mechanisms and Perspectives in the Carboxylation of C=C and C=O Bonds

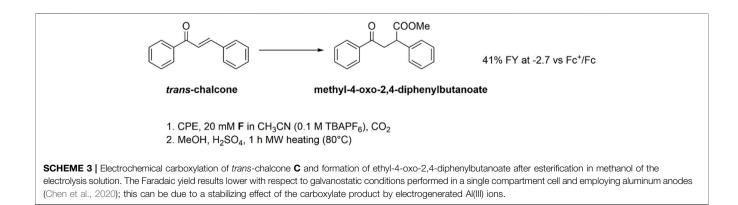
Based on the above discussion, some considerations of general relevance can be finally addressed and focused in particular on 1)

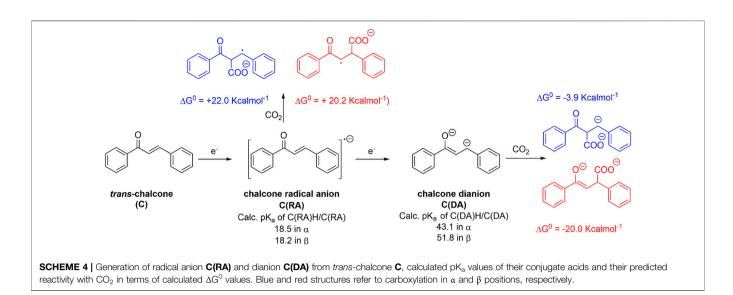
the reactivity of radical anions, generated from a one-electron reduction of the parent C=C bond; this type of intermediate is often envisaged in photochemical carboxylation processes (Nikolaitchik et al., 1996; Seo et al., 2017); 2) the reactivity of carbanions generated from an activation of C=O bonds, via an umpolung strategy (Juhl and Lee, 2018; Juhl et al., 2019; Cao et al., 2021).

In the case of  $\alpha$ , $\beta$ -unsaturated carbonyl compounds, a positive, unfavorable  $\Delta G^0$  in the reactivity of the radical anion toward CO<sub>2</sub> seems to be a general feature as predicted by the DFT calculations on other  $\alpha,\beta$ -unsaturated carbonyl scaffolds summarized in Supplementary Table S1. However, other reaction pathways that are alternative to the generation of a further reduced dianion intermediate can be envisaged to achieve carboxylation of this class of substrates. One possibility exploits hydrogen atom transfer (HAT) from a suitable HAT donor (Capaldo and Ravelli, 2017; Costas and Bietti, 2018). Still considering the representative case of flavone and chalcone, a HAT to F(RA) and C(RA) occurs preferentially in  $\beta$  positions to generate the corresponding flavone and chalcone anions, F(A) and C(A) (Scheme 5; these are 12.8 and 11.9 Kcalmol<sup>-1</sup> more stable with respect to the isomeric species generated by a HAT in the a position to flavone and chalcone, respectively). Because the HAT is more favorable in the  $\beta$  position, the possible reactivity of F(A) and of C(A) with  $CO_2$  should occur in the  $\alpha$  position.

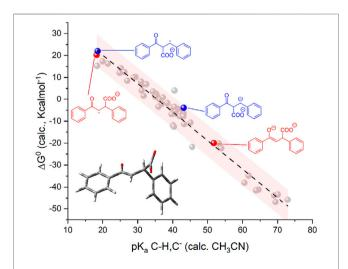
Calculations predict  $pK_a$  values of 35.9 and 43.1 for the conjugate acids of F(A) and C(A), respectively, and the  $\Delta G^0$  for the carboxylation are +2.1 and -3.9 Kcalmol<sup>-1</sup> starting from F(A) and C(A), respectively (Scheme 5); the  $pK_a$  and  $\Delta G^0$  values fit well with the model previously developed, standing within the 95% confidence interval (Figure 5). Therefore, the basicity of F(A) and C(A) is greatly enhanced with respect to the corresponding radical anions F(RA) and C(RA) with differences in the  $pK_a$  values of 17.3 and 24.6, respectively; the enhancement of basicity leads to a favorable gain in the  $\Delta G^0$  of carboxylation in the  $\alpha$  position of 17.5 and 25.9 Kcalmol<sup>-1</sup> for flavone and chalcone, respectively, when passing from the radical anions to the anions. The use of a HAT donor additive can, thus, be considered in the carboxylation processes although the regioselectivity should be properly evaluated.

Although unfavorable in the case of  $\alpha,\beta$ -unsaturated carbonyls, the negligible reactivity of radical anion intermediates toward carboxylation should not be considered as a general feature of





C=C double bonds. We performed DFT calculations on the radical anions of selected alkenes, such as ethylene, 2-butene, and diphenylethylene isomers as well as of phenanthrene as representative of a fully aromatic scaffold to calculate the corresponding basicity and the  $\Delta G^0$  of the carboxylation reaction involving these radical anions. The results are summarized in **Supplementary Table S1** and plotted in the  $\Delta G^0$  vs. pK<sub>a</sub> graph of **Figure 6**. A nice match is observed between these data and those of the 50 organic substrates previously employed in the construction of the linear trend. Interestingly, these calculations predict that 1) radical anions of alkenes can be sufficiently basic to achieve a favorable  $\Delta G^0$  for carboxylation when hydrogen or alkyl groups



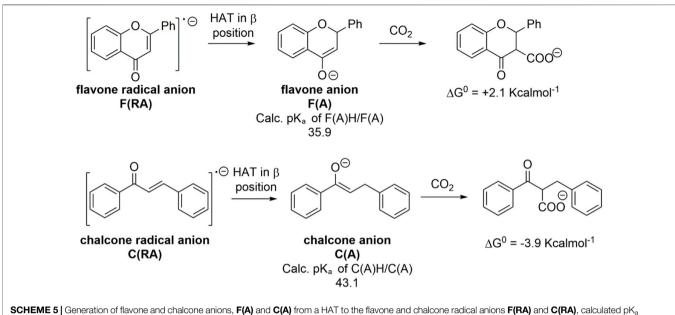
**FIGURE 4** | Plot of calculated standard free energy of carboxylation  $(\Delta G_1^0)$  vs. calculated pK<sub>a</sub> of the CH/C<sup>-</sup> couples. Red dots indicate chalcone derivatives upon carboxylation in the  $\beta$  position; blue dots indicate chalcone derivatives upon carboxylation in the  $\alpha$  position. The light gray dots indicate the 50 organic molecules reported in **Chart 1** and plotted in **Figure 1**. Inset: optimized geometry of the carboxylated product in  $\beta$  starting from **C(DA**).

are bound to the C=C double bond; 2) phenyl groups bound to the carbon atoms of the C=C bond reduce the basicity of the radical anion and tend to disfavor the carboxylation (differences of ca 30 pK<sub>a</sub> units and of 40 Kcalmol<sup>-1</sup> in  $\Delta G^0$  of carboxylation are observed by comparing *trans*-2-butene and *trans*-1,2-diphenylethylene); 3) when phenyl groups are present, reactivity is expected to be favorable if one of the carbon atoms of the C=C bond does not bear phenyl substituents as in the case of 1,1-diphenylethylene; and 4) radical anions of C=C bonds in aromatic scaffolds show unfavorable basicity and carboxylation reactivity as in the case of phenanthrene. Further investigations on structure-reactivity analysis on this kind of substrate are ongoing.

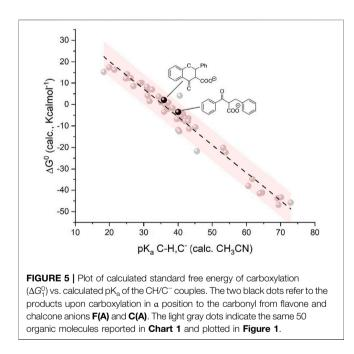
We finally verified if the model is suitable for the prediction of carboxylation of carbanions generated by activation of C=O groups through an umpolung strategy. In particular, we considered a carbanion of 4-fluorobenzaldehyde activated via a cyanohydrin intermediate (Juhl and Lee, 2018) and the carbanions of alkyl aryl ketones, a-ketoesters, and aryl aldehydes generated through a photochemical process combining a trimethylsilyl (in the case of the alkyl aryl ketones and of a-ketoesters) or triphenylsilyl (in the case of aryl aldehydes) activating/protecting group, see Scheme 6 (Cao et al., 2021). Gratifyingly, the calculations predict a negative  $\Delta G^0$  for the carboxylation of such intermediates (Juhl et al., 2019), thus supporting the experimental outcome (see the yields of carboxylation in Scheme 6) (Juhl and Lee, 2018; Cao et al., 2021). In addition, the pK<sub>a</sub> and  $\Delta G^0$  values fit well with the model previously developed (Figure 7).

#### **CONCLUSION AND PERSPECTIVES**

We present a thermodynamic analysis combined with density functional theory calculations that enable linearly correlating the standard free energy  $\Delta G^0$  of the carboxylation reaction of a carbanion  $C^-$  with its basicity expressed as the pK\_a of the CH/C<sup>-</sup> couple. This offers a new mechanistic tool for the interpretation of the

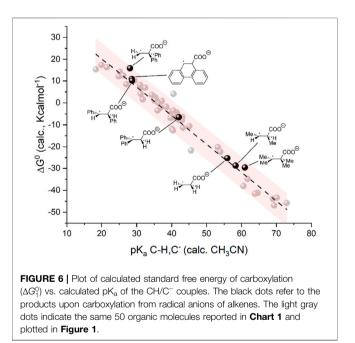


values of their conjugate acids, and their predicted reactivity with  $CO_2$  in terms of calculated  $\Delta G^0$  values of the carboxylation reaction.

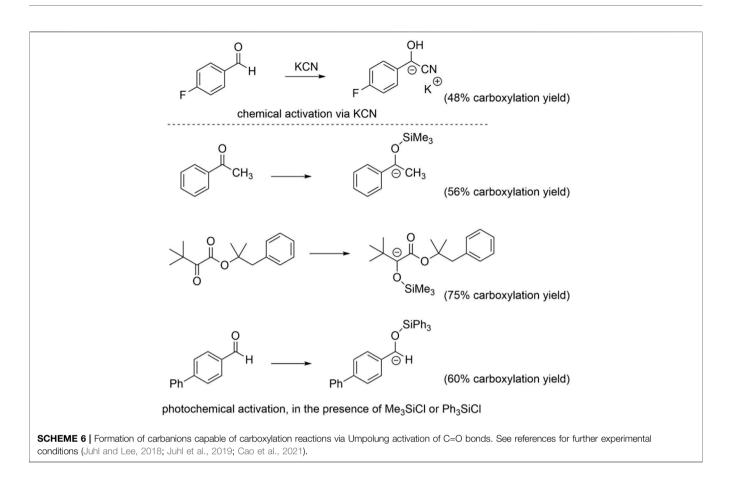


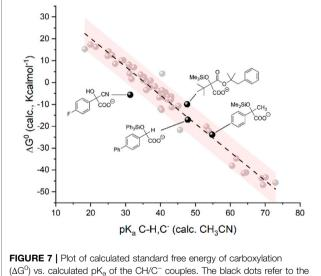
reactivity of CO<sub>2</sub> with organic intermediates. The analysis identifies a threshold  $pK_a$  of ca 36 (in CH<sub>3</sub>CN) for the CH/ C<sup>-</sup> couple, above which the  $\Delta G^0$  of the carboxylation reaction is negative and, thus, indicative of a thermodynamically favorable process. Because fast tools are nowadays available for the estimation of  $pK_a$  of C-H groups (Roszak et al., 2019), the  $pK_a$  vs  $\Delta G^0$  correlation enables a fast analysis and prediction of the thermodynamics of the carboxylation reaction.

Application of the model to the electrochemical carboxylation of flavone and chalcone as representative compounds of  $\alpha$ , $\beta$ -unsaturated ketones allows the prediction of the carboxylation occurring in the



β-position from the doubly reduced dianion intermediates of the starting compounds ( $\Delta G^0$  of carboxylation in β = -12.8 and -20.0 Kcalmol<sup>-1</sup> for flavone and chalcone, respectively, associated to pK<sub>a</sub> values for the conjugate acid of 50.6 and 51.8, respectively). The one-electron reduced radical anions are instead not reactive toward carboxylation ( $\Delta G^0 > +20$  Kcalmol<sup>-1</sup> for both substrates in either α or β position, consistent with pK<sub>a</sub> of the conjugate acid < 18.5). In all cases, the calculated pK<sub>a</sub> and  $\Delta G^0$  of carboxylation are consistent with the linear correlation model developed, thus supporting its application also to more complex organic scaffolds.





**FIGURE 7** | Plot of calculated standard free energy of carboxylation  $(\Delta G^0)$  vs. calculated pK<sub>a</sub> of the CH/C<sup>-</sup> couples. The black dots refer to the products upon carboxylation of anions generated from activation of C=O groups. The light gray dots indicate the same 50 organic molecules reported in **Chart 1** and plotted in **Figure 1**.

The analysis was extended to alternative carboxylation mechanisms and to other organic substrates that were already employed in carboxylation reactions in previous literature studies. Further tuning of the model could consider possible specific stabilization of the species involved and, in particular, of the charged ones by the nature of the solvent or by the presence of additives. As discussed by (Pletcher and Slevin, 1996), Mg<sup>2+</sup> ions are known to stabilize reduced intermediates and carboxylate species (Corbin et al., 2021) and are proposed to play a key role in the electrochemical carboxylation of benzalacetone (Mg<sup>2+</sup> are typically generated under electrochemical conditions, when employing Mg sacrificial anodes) (Wang et al., 2017; Bhasha Sayyed and Sakaki, 2014).

#### **EXPERIMENTAL**

The cyclic voltammetry (CV) characterizations were carried out with a three-electrode system controlled by a BASi EC Epsilon potentiostatgalvanostat. The working electrode was a glassy carbon disk electrode (BioLogic, nominal diameter 3 mm), the auxiliary electrode was a platinum electrode (BASi), and the reference electrode was an Ag/ AgCl (NaCl 3 M) electrode; potentials were then referenced to the ferrocenium/ferrocene (Fc<sup>+</sup>/Fc) couple upon addition, at the end of each experiment session, of ferrocene to the analyte solutions as internal standard; 0.1 M tetrabutylammonium hexafluorophosphate (Bu<sub>4</sub>NPF<sub>6</sub>) was used as a supporting electrolyte.

Constant potential electrolysis experiments were performed with a Metrohm Autolab PGSTAT204 potentiostat-galvanostat in combination with the NOVA 2.1.4 software (https://www. metrohm-autolab.com/Products/Echem/Software/Nova.html). The cell generally employed for preparative electrolysis was a custom-made, six-necked, two-compartment glass cell with the two compartments being separated by a porous glass frit.

Quantitative gas chromatographic (GC) analysis were performed on a Shimadzu GC-2010 Pro gas chromatograph equipped with a flame ionization detector (FID). Every measurement was performed by automatic injection of 1  $\mu$ L of the sample solution. Quantification of the starting material and ester products was achieved by internal calibration of the instrument upon the construction of a calibration curve by the injection of known volumes of reagents and mesitylene as a standard. The response factor of the initial substrate was used also to quantify the ester product because the presence of one -COOCH<sub>3</sub> additional group with respect to the initial substrate is expected to have a minor effect in the FID response.

<sup>1</sup>H NMR spectra were recorded on a Bruker 300 Advance spectrometer equipped with BBO probe head 5 mm. NMR spectra were processed using MestReNova software.

EI-MS spectra were registered using an Agilent 6,850 Network GC system equipped with a 5975 Series MSD detector. ESI-MS spectra were acquired with an Agilent Technology LC/MSD Trap SL, interfaced to an Agilent 1100 binary pump.

Esterification procedures were done by a CEM Discover microwave reactor (300 W maximum power) setting the bulk temperature at  $80^{\circ}$ C for 1 h.

For all species, geometry optimizations and frequency calculations were done to give the best suited Gibbs energies by DFT calculations performed at the  $b_{31yp/6-311} + g(d,p)$  level of theory with Gaussian16 and GaussView 6 software packages (Frisch et al., 2016). The self-consistent reaction field was used with DFT energies, optimizations, and frequency calculations to model systems in acetonitrile solution. The convergence criteria for interatomic force minimization (geometry optimization) were the standard ones of the Gaussian16 software.

Further details are reported in Supplementary Information.

#### DATA AVAILABILITY STATEMENT

The original contributions presented in the study are included in the article/**Supplementary Material**; further inquiries can be directed to the corresponding author.

#### REFERENCES

- Albero, J., Peng, Y., and García, H. (2020). Photocatalytic CO2 Reduction to C2+ Products. ACS Catal. 10, 5734–5749. doi:10.1021/acscatal.0c00478
- Alkayal, A., Tabas, V., Montanaro, S., Wright, I. A., Malkov, A. V., and Buckley, B. R. (2020). Harnessing Applied Potential: Selective β-Hydrocarboxylation of Substituted Olefins. J. Am. Chem. Soc. 142, 1780–1785. doi:10.1021/jacs.9b13305
- Azcarate, I., Costentin, C., Robert, M., and Savéant, J.-M. (2016). Through-Space Charge Interaction Substituent Effects in Molecular Catalysis Leading to the Design of the Most Efficient Catalyst of CO2-to-CO Electrochemical Conversion. J. Am. Chem. Soc. 138, 16639–16644. doi:10.1021/jacs.6b07014
- Berto, T. C., Zhang, L., Hamers, R. J., and Berry, J. F. (2015). Electrolyte Dependence of CO2 Electroreduction: Tetraalkylammonium Ions Are Not Electrocatalysts. ACS Catal. 5, 703–707. doi:10.1021/cs501641z
- Blanksby, S. J., and Ellison, G. B. (2003). Bond Dissociation Energies of Organic Molecules. Acc. Chem. Res. 36, 255–263. doi:10.1021/ar020230d

#### **AUTHOR CONTRIBUTIONS**

The laboratory work was carried out by PF, CN, and RB. PF, CN, RB, MB, MN, LD'A, and AS (all authors) contributed to the analysis, review and interpretation of data. LD'A and AS supervised the work. AS designed the study and wrote the manuscript. All authors contributed to the article and approved the submitted version.

#### **FUNDING**

This work was funded by Fondazione Cariparo, project Synergy, within the call Ricerca Scientifica d'Eccellenza 2018 (AS), and by the University of Padova P-DiSC#11BIRD2020-UNIPD (LD'A).

#### ACKNOWLEDGMENTS

We thank Prof. Abdirisak Ahmed Isse, Prof. Flavio Maran, Prof. Cristiano Zonta, Manuel Orlandi (University of Padova) and Giacomo Saielli (Italian C.N.R., Consiglio Nazionale delle Ricerche) for fruitful discussions. We thank Chiara Conti (University of Padova) and Elena Rossin (University of Ferrara) for preliminary experiments. We thank Mauro Meneghetti and Stefano Mercanzin (technical services at the University of Padova) for the irreplaceable contribution in the construction of the electrochemical cell and for their technical assistance. CN acknowledges Ministero dell'Università e della Ricerca for a Ph.D. scholarship (Programma Operativo Nazionale, PON, Ricerca e Innovazione, dottorati su tematiche *green*).

#### SUPPLEMENTARY MATERIAL

The Supplementary Material for this article can be found online at: https://www.frontiersin.org/articles/10.3389/fchem.2021.783993/full#supplementary-material

- Cao, G.-M., Hu, X.-L., Liao, L.-L., Yan, S.-S., Song, L., Chruma, J. J., et al. (2021). Visible-light Photoredox-Catalyzed Umpolung Carboxylation of Carbonyl Compounds with CO2. *Nat. Commun.* 12, 2–11. doi:10.1038/s41467-021-23447-8
- Cao, Y., He, X., Wang, N., Li, H.-R., and He, L.-N. (2018). Photochemical and Electrochemical Carbon Dioxide Utilization with Organic Compounds. *Chin. J. Chem.* 36, 644–659. doi:10.1002/cjoc.201700742
- Capaldo, L., and Ravelli, D. (2017). Hydrogen Atom Transfer (HAT): A Versatile Strategy for Substrate Activation in Photocatalyzed Organic Synthesis. *Eur.* J. Org. Chem. 2017, 2056–2071. doi:10.1002/ejoc.201601485
- Chen, R., Tian, K., He, D., Gao, T., Yang, G., Xu, J., et al. (2020). Carboxylation of α,β-Unsaturated Ketones by CO2 Fixation through Photoelectro-Chemistry. ACS Appl. Energ. Mater. 3, 5813–5818. doi:10.1021/ acsaem.0c00728
- Cherubini-Celli, A., Mateos, J., Bonchio, M., Dell'Amico, L., and Companyó, X. (2018). Transition Metal-free CO2 Fixation into New Carbon-Carbon Bonds. *ChemSusChem* 11, 3056–3070. doi:10.1002/cssc.201801063

- Chiba, K., Tagaya, H., Karasu, M., Ishizuka, M., and Sugo, T. (1994). Carboxylation of Active Methylene Compounds Using Anilide, Potassium Carbonate, and Carbon Dioxide. *Bcsj* 67, 452–454. doi:10.1246/bcsj.67.452
- Chiba, K., Tagaya, H., Miura, S., and Karasu, M. (1992). The Carboxylation of Active Methylene Compounds with Carbon Dioxide in the Presence of 18-Crown-6 and Potassium Carbonate. *Chem. Lett.* 21, 923–926. doi:10.1246/cl.1992.923
- Christensen, P. A., Hamnett, A., Muir, A. V. G., and Freeman, N. A. (1990). CO2 Reduction at Platinum, Gold and Glassy Carbon Electrodes in Acetonitrile. *J. Electroanalytical Chem. Interfacial Electrochemistry* 288, 197–215. doi:10.1016/0022-0728(90)80035-5
- Corbin, N., Yang, D.-T., Lazouski, N., Steinberg, K., and Manthiram, K. (2021). Suppressing Carboxylate Nucleophilicity with Inorganic Salts Enables Selective Electrocarboxylation without Sacrificial Anodes. *Chem. Sci.* 12, 12365–12376. doi:10.1039/d1sc02413b
- Costas, M., and Bietti, M. (2018). Uncovering the Complexity of the Simplest Atom Transfer Reaction. Acc. Chem. Res. 51, 2601–2602. doi:10.1021/acs.accounts.8b00525
- Daasbjerg, K., Oslob, J. D., Åkermark, B., and Norrby, P.-O. (1995). Estimation of the pKa for Some Hydrocarbons and Aldehydes and Solvation Energies of the Corresponding Anions. Acta Chem. Scand. 49, 878–887. doi:10.3891/ acta.chem.scand.49-0878
- Destro, G., Horkka, K., Loreau, O., Buisson, D. A., Kingston, L., Del Vecchio, A., et al. (2020). Transition-Metal-Free Carbon Isotope Exchange of Phenyl Acetic Acids. Angew. Chem. Int. Ed. 59, 13490–13495. doi:10.1002/anie.202002341
- Ding, F., Smith, J. M., and Wang, H. (2009). First-Principles Calculation of pKa Values for Organic Acids in Nonaqueous Solution. J. Org. Chem. 74, 2679–2691. doi:10.1021/jo802641r
- Durante, C., Isse, A. A., Todesco, F., and Gennaro, A. (2013). Electrocatalytic Activation of Aromatic Carbon-Bromine Bonds toward Carboxylation at Silver and Copper Cathodes. J. Electrochem. Soc. 160, G3073–G3079. doi:10.1149/2.008307jes
- Fan, X., Gong, X., Ma, M., Wang, R., and Walsh, P. J. (2018). Visible Light-Promoted CO2 Fixation with Imines to Synthesize Diaryl α-amino Acids. *Nat. Commun.* 9, 1–8. doi:10.1038/s41467-018-07351-2
- Faria, D. J., dos Santos, L. M., Bernard, F. L., Pinto, I. S., Romero, I. P., Chaban, V. V., et al. (2021). Performance of Supported Metal Catalysts in the Dimethyl Carbonate Production by Direct Synthesis Using CO2 and Methanol. J. CO2 Utilization 53, 101721. doi:10.1016/j.jcou.2021.101721
- Fiorani, G., Guo, W., and Kleij, A. W. (2015). Sustainable Conversion of Carbon Dioxide: The Advent of Organocatalysis. *Green. Chem.* 17, 1375–1389. doi:10.1039/c4gc01959h
- Francke, R., Schille, B., and Roemelt, M. (2018). Homogeneously Catalyzed Electroreduction of Carbon Dioxide-Methods, Mechanisms, and Catalysts. *Chem. Rev.* 118, 4631–4701. doi:10.1021/acs.chemrev.7b00459
- Frisch, M. J., Trucks, G. W., Schlegel, H. B., Scuseria, G. E., Robb, M. A., Cheeseman, J. R., et al. (2016). *Gaussian 16*. Wallingford CT: Gaussian, Inc.
- Fu, Y., Liu, L., Yu, H.-Z., Wang, Y.-M., and Guo, Q.-X. (2005). Quantum-chemical Predictions of Absolute Standard Redox Potentials of Diverse Organic Molecules and Free Radicals in Acetonitrile. J. Am. Chem. Soc. 127, 7227–7234. doi:10.1021/ja0421856
- Gui, Y.-Y., Zhou, W.-J., Ye, J.-H., and Yu, D.-G. (2017). Photochemical Carboxylation of Activated C(sp3)–H Bonds with CO2. *ChemSusChem* 10, 1337–1340. doi:10.1002/cssc.201700205
- Guo, L., Lamb, K. J., and North, M. (2021). Recent Developments in Organocatalysed Transformations of Epoxides and Carbon Dioxide into Cyclic Carbonates. *Green. Chem.* 23, 77–118. doi:10.1039/d0gc03465g
- He, X., Qiu, L.-Q., Wang, W.-J., Chen, K.-H., and He, L.-N. (2020). Photocarboxylation with CO2: an Appealing and Sustainable Strategy for CO2 Fixation. *Green. Chem.* 22, 7301–7320. doi:10.1039/d0gc02743j
- Isse, A. A., Galia, A., Belfiore, C., Silvestri, G., and Gennaro, A. (2002). Electrochemical Reduction and Carboxylation of Halobenzophenones. J. Electroanalytical Chem. 526, 41–52. doi:10.1016/S0022-0728(02)00815-X
- Isse, A. A., and Gennaro, A. (2002). Electrochemical Synthesis of Cyanoacetic Acid from Chloroacetonitrile and Carbon Dioxide. J. Electrochem. Soc. 149, D113. doi:10.1149/1.1490358
- Isse, A. A., Gennaro, A., and Vianello, E. (1998). Mechanism of the Electrochemical Reduction of Benzyl Chlorides Catalysed by Co(salen). J. Electroanalytical Chem. 444, 241–245. doi:10.1016/S0022-0728(97)00572-X
- Izutzu, K. (1990). Acid-base Dissociation Constants in Dipolar Aprotic Solvents. 1990th ed. Oxford: Blackwell Scientific publications.

- Juhl, M., Kim, M., Lee, H.-Y., Baik, M.-H., and Lee, J.-W. (2019). Aldehyde Carboxylation: A Concise DFT Mechanistic Study and a Hypothetical Role of CO2 in the Origin of Life. Synlett 30, 987–996. doi:10.1055/s-0037-1611738
- Juhl, M., and Lee, J.-W. (2018). Umpolung Reactivity of Aldehydes toward Carbon Dioxide. Angew. Chem. Int. Ed. 57, 12318–12322. doi:10.1002/anie.201806569
- Kadiyala, R. R., Tilly, D., Nagaradja, E., Roisnel, T., Matulis, V. E., Ivashkevich, O. A., et al. (2013). Computed CH Acidity of Biaryl Compounds and Their Deprotonative Metalation by Using a Mixed lithium/Zinc-TMP Base. *Chem. Eur. J.* 19, 7944–7960. doi:10.1002/chem.201300552
- Kong, D., Moon, P. J., Lui, E. K. J., Bsharat, O., and Lundgren, R. J. (2020). Direct Reversible Decarboxylation from Stable Organic Acids in Dimethylformamide Solution. *Science* 369, 557–561. doi:10.1126/science.abb4129
- Lamy, E., Nadjo, L., and Saveant, J. M. (1977). Standard Potential and Kinetic Parameters of the Electrochemical Reduction of Carbon Dioxide in Dimethylformamide. J. Electroanalytical Chem. Interfacial Electrochemistry 78, 403–407. doi:10.1016/s0022-0728(77)80143-5
- Li, Z., Mayer, R. J., Ofial, A. R., and Mayr, H. (2020). From Carbodiimides to Carbon Dioxide: Quantification of the Electrophilic Reactivities of Heteroallenes. J. Am. Chem. Soc. 142, 8383–8402. doi:10.1021/jacs.0c01960
- Liu, Q., Wu, L., Jackstell, R., and Beller, M. (2015). Using Carbon Dioxide as a Building Block in Organic Synthesis. *Nat. Commun.* 6, 1–15. doi:10.1038/ ncomms6933
- Mateos, J., Rigodanza, F., Vega-Peñaloza, A., Sartorel, A., Natali, M., Bortolato, T., et al. (2020). Naphthochromenones: Organic Bimodal Photocatalysts Engaging in Both Oxidative and Reductive Quenching Processes. *Angew. Chem. Int. Ed.* 59, 1302–1312. doi:10.1002/anie.201912455
- Melchionna, M., Fornasiero, P., Prato, M., and Bonchio, M. (2021). Electrocatalytic CO2 Reduction: Role of the Cross-Talk at Nano-Carbon Interfaces. *Energy Environ. Sci.* 14, 5816–5833. doi:10.1039/d1ee00228g
- Meng, Q.-Y., Wang, S., and König, B. (2017). Carboxylation of Aromatic and Aliphatic Bromides and Triflates with CO2 by Dual Visible-Light-Nickel Catalysis. Angew. Chem. Int. Ed. 56, 13426–13430. doi:10.1002/anie.201706724
- Naito, Y., Nakamura, Y., Shida, N., Senboku, H., Tanaka, K., and Atobe, M. (2021). Integrated Flow Synthesis of α-Amino Acids by *In Situ* Generation of Aldimines and Subsequent Electrochemical Carboxylation. *J. Org. Chem.* 1. doi:10.1021/acs.joc.1c00821
- Nikolaitchik, A. V., Rodgers, M. A. J., and Neckers, D. C. (1996). Reductive Photocarboxylation of Phenanthrene: A Mechanistic Investigation. J. Org. Chem. 61, 1065–1072. doi:10.1021/jo951702n
- North, M., Pasquale, R., and Young, C. (2010). Synthesis of Cyclic Carbonates from Epoxides and CO2. Green. Chem. 12, 1514–1539. doi:10.1039/c0gc00065e
- Okumura, S., and Uozumi, Y. (2021). Photocatalytic Carbinol Cation/Anion Umpolung: Direct Addition of Aromatic Aldehydes and Ketones to Carbon Dioxide. Org. Lett. 23, 7194–7198. doi:10.1021/acs.orglett.1c02592
- Orlandi, M., Escudero-Casao, M., and Licini, G. (2021). Nucleophilicity Prediction via Multivariate Linear Regression Analysis. J. Org. Chem. 86, 3555–3564. doi:10.1021/acs.joc.0c02952
- Otero, M. D., Batanero, B., and Barba, F. (2006). CO2 Anion-Radical in Organic Carboxylations. *Tetrahedron Lett.* 47, 2171–2173. doi:10.1016/j.tetlet.2006.01.113
- Pietta, P.-G. (2000). Flavonoids as Antioxidants. J. Nat. Prod. 63, 1035–1042. doi:10.1021/np9904509
- Pletcher, D., and Slevin, L. (1996). Influence of Magnesium(II) Ions on Cathodic Reactions in Aprotic Solvents-Carboxylation of Methyl Aryl Ketones. J. Chem. Soc. Perkin Trans 2, 217–220. doi:10.1039/p29960000217
- Roszak, R., Beker, W., Molga, K., and Grzybowski, B. A. (2019). Rapid and Accurate Prediction of pKa Values of C-H Acids Using Graph Convolutional Neural Networks. J. Am. Chem. Soc. 141, 17142–17149. doi:10.1021/jacs.9b05895
- Sahoo, P. K., Zhang, Y., and Das, S. (2021). CO2-Promoted Reactions: An Emerging Concept for the Synthesis of Fine Chemicals and Pharmaceuticals. ACS Catal. 11, 3414–3442. doi:10.1021/acscatal.0c05681
- Sayyed, F. B., and Sakaki, S. (2014). The Crucial Roles of MgCl2 as a Non-innocent Additive in the Ni-Catalyzed Carboxylation of Benzyl Halide with CO2. *Chem. Commun.* 50, 13026–13029. doi:10.1039/c4cc04962d
- Schmalzbauer, M., Svejstrup, T. D., Fricke, F., Brandt, P., Johansson, M. J., Bergonzini, G., et al. (2020). Redox-Neutral Photocatalytic C–H Carboxylation of Arenes and Styrenes with CO2. *Chem* 6, 2658–2672. doi:10.1016/j.chempr.2020.08.022
- Scialdone, O., Galia, A., Filardo, G., Isse, A. A., and Gennaro, A. (2008). Electrocatalytic Carboxylation of Chloroacetonitrile at a Silver Cathode for

the Synthesis of Cyanoacetic Acid. *Electrochimica Acta* 54, 634–642. doi:10.1016/j.electacta.2008.07.012

- Senboku, H., Yamauchi, Y., Kobayashi, N., Fukui, A., and Hara, S. (2011). Electrochemical Carboxylation of Flavones: Facile Synthesis of Flavanone-2-Carboxylic Acids. *Electrochemistry* 79, 862–864. doi:10.5796/electrochemistry.79.862
- Senboku, H., Yamauchi, Y., Kobayashi, N., Fukui, A., and Hara, S. (2012). Some Mechanistic Studies on Electrochemical Carboxylation of Flavones to Yield Flavanone-2-Carboxylic Acids. *Electrochimica Acta* 82, 450–456. doi:10.1016/ j.electacta.2012.03.131
- Seo, H., Katcher, M. H., and Jamison, T. F. (2017). Photoredox Activation of Carbon Dioxide for Amino Acid Synthesis in Continuous Flow. *Nat. Chem* 9, 453–456. doi:10.1038/nchem.2690
- Sheta, A. M., Alkayal, A., Mashaly, M. A., Said, S. B., Elmorsy, S. S., Malkov, A. V., et al. (2021). Selective Electrosynthetic Hydrocarboxylation of α,β-Unsaturated Esters with Carbon Dioxide\*\*. *Angew. Chem. Int. Ed.* 60, 21832–21837. doi:10.1002/anie.202105490
- Sisa, M., Bonnet, S. L., Ferreira, D., and Van Der Westhuizen, J. H. (2010). Photochemistry of Flavonoids. *Molecules* 15, 5196–5245. doi:10.3390/ molecules15085196
- Tlili, A., and Lakhdar, S. (2021). Acridinium Salts and Cyanoarenes as Powerful Photocatalysts: Opportunities in Organic Synthesis. Angew. Chem. Int. Ed. 60, 19526–19549. doi:10.1002/anie.202102262
- Vakulskaya, T. I., Larina, L. I., and Vashchenko, A. V. (2011). Radical Anions of Flavonoids. Magn. Reson. Chem. 49, 508–513. doi:10.1002/mrc.2783
- Vieira, M. O., Monteiro, W. F., Neto, B. S., Chaban, V. V., Ligabue, R., and Einloft, S. (2019). Chemical Fixation of CO2: the Influence of Linear Amphiphilic Anions on Surface Active Ionic Liquids (SAILs) as Catalysts for Synthesis of Cyclic Carbonates under Solvent-free Conditions. *Reac Kinet Mech. Cat* 126, 987–1001. doi:10.1007/s11144-019-01544-6
- Vieira, M. O., Monteiro, W. F., Neto, B. S., Ligabue, R., Chaban, V. V., and Einloft, S. (2018). Surface Active Ionic Liquids as Catalyst for CO2 Conversion to Propylene Carbonate. *Catal. Lett.* 148, 108–118. doi:10.1007/s10562-017-2212-4
- Waldie, K. M., Ostericher, A. L., Reineke, M. H., Sasayama, A. F., and Kubiak, C. P. (2018). Hydricity of Transition-Metal Hydrides: Thermodynamic Considerations for CO2 Reduction. ACS Catal. 8, 1313–1324. doi:10.1021/ acscatal.7b03396
- Wang, H., Zhu, H.-W., Guo, R.-R., Hu, Q.-L., Zeng, S., and Lu, J.-X. (2017). Computational and Experimental Study on Electrocarboxylation of Benzalacetone. Asian J. Org. Chem. 6, 1380–1384. doi:10.1002/ajoc.201700233

- Wiedner, E. S., Chambers, M. B., Pitman, C. L., Bullock, R. M., Miller, A. J. M., and Appel, A. M. (2016). Thermodynamic Hydricity of Transition Metal Hydrides. *Chem. Rev.* 116, 8655–8692. doi:10.1021/acs.chemrev.6b00168
- Workentin, M. S., Maran, F., and Wayner, D. D. M. (1995). Reduction of Di-tertbutyl Peroxide: Evidence for Nonadiabatic Dissociative Electron Transfer. J. Am. Chem. Soc. 117, 2120–2121. doi:10.1021/ja00112a037
- Yu, B., and He, L.-N. (2015). Upgrading Carbon Dioxide by Incorporation into Heterocycles. *ChemSusChem* 8, 52–62. doi:10.1002/cssc.201402837
- Yuan, L., Qi, M. Y., Tang, Z. R., and Xu, Y. J. (2021). Coupling Strategy for CO 2 Valorization Integrated with Organic Synthesis by Heterogeneous Photocatalysis. Angew. Chem. Int. Ed. 60, 21150–21172. doi:10.1002/ anie.202101667
- Zhang, Z., Ye, J.-H., Ju, T., Liao, L.-L., Huang, H., Gui, Y.-Y., et al. (2020). Visible-Light-Driven Catalytic Reductive Carboxylation with CO2. ACS Catal. 10, 10871–10885. doi:10.1021/acscatal.0c03127
- Zhou, S., Wang, Y., and Gao, J. (2021). Solvation Induction of Free Energy Barriers of Decarboxylation Reactions in Aqueous Solution from Dual-Level QM/MM Simulations. *JACS Au* 1, 233–244. doi:10.1021/jacsau.0c00110
- Zhuang, C., Zhang, W., Sheng, C., Zhang, W., Xing, C., and Miao, Z. (2017). Chalcone: A Privileged Structure in Medicinal Chemistry. *Chem. Rev.* 117, 7762–7810. doi:10.1021/acs.chemrev.7b00020

**Conflict of Interest:** The authors declare that the research was conducted in the absence of any commercial or financial relationships that could be construed as a potential conflict of interest.

**Publisher's Note:** All claims expressed in this article are solely those of the authors and do not necessarily represent those of their affiliated organizations, or those of the publisher, the editors and the reviewers. Any product that may be evaluated in this article, or claim that may be made by its manufacturer, is not guaranteed or endorsed by the publisher.

Copyright © 2021 Franceschi, Nicoletti, Bonetto, Bonchio, Natali, Dell'Amico and Sartorel. This is an open-access article distributed under the terms of the Creative Commons Attribution License (CC BY). The use, distribution or reproduction in other forums is permitted, provided the original author(s) and the copyright owner(s) are credited and that the original publication in this journal is cited, in accordance with accepted academic practice. No use, distribution or reproduction is permitted which does not comply with these terms.