

#### **PAPER • OPEN ACCESS**

### JUNO sensitivity to <sup>7</sup>Be, *pep*, and CNO solar neutrinos

To cite this article: Angel Abusleme et al JCAP10(2023)022

View the article online for updates and enhancements.

#### You may also like

- <u>Observation of Gravitational Waves from</u> <u>Two Neutron Star–Black Hole</u> Coalescences R. Abbott, T. D. Abbott, S. Abraham et al.

- Curvature-bias corrections using a pseudomass method R. Aaij, A.S.W. Abdelmotteleb, C. Abellan Beteta et al.

## ournal of Cosmology and Astroparticle Physics

# JUNO sensitivity to $^{7}$ Be, pep, and CNO solar neutrinos



#### The JUNO collaboration

E-mail: Juno\_pub\_comm@juno.ihep.ac.cn

Received March 8, 2023 Revised July 4, 2023 Accepted July 7, 2023 Published October 6, 2023

**Abstract.** The Jiangmen Underground Neutrino Observatory (JUNO), the first multi-kton liquid scintillator detector, which is under construction in China, will have a unique potential to perform a real-time measurement of solar neutrinos well below the few MeV threshold typical of Water Cherenkov detectors. JUNO's large target mass and excellent energy resolution are prerequisites for reaching unprecedented levels of precision. In this paper, we provide estimation of the JUNO sensitivity to <sup>7</sup>Be, *pep*, and CNO solar neutrinos that can be obtained via a spectral analysis above the 0.45 MeV threshold. This study is performed assuming different scenarios of the liquid scintillator radiopurity, ranging from the most optimistic one corresponding to the radiopurity levels obtained by the Borexino experiment, up to the minimum requirements needed to perform the neutrino mass ordering determination with reactor antineutrinos — the main goal of JUNO. Our study shows that in most scenarios, JUNO will be able to improve the current best measurements on <sup>7</sup>Be, *pep*, and CNO solar neutrino fluxes. We also perform a study on the JUNO capability to detect periodical time variations in the solar neutrino flux, such as the day-night modulation induced by neutrino flavor regeneration in Earth, and the modulations induced by temperature changes driven by helioseismic waves.

Keywords: solar and atmospheric neutrinos, neutrino detectors

ArXiv ePrint: 2303.03910

© 2023 The Author(s). Published by IOP Publishing Ltd on behalf of Sissa Medialab. Original content from this work may be used under the terms of the Creative Commons Attribution 4.0 licence. Any further distribution of this work must maintain attribution to the author(s) and the title of the work, journal citation and DOI.

#### Contents

| 1        | JUNO experiment  | 2                  |
|----------|--|--------------------|
| <b>2</b> | 2 Solar neutrinos                                      | 4                  |
|          | 2.1 Solar neutrinos production and propag              | ation 4            |
|          | 2.2 Solar neutrinos detection in JUNO                  | 6                  |
| 3        | <b>B</b> Backgrounds                                   | 6                  |
|          | 3.1 Internal backgrounds                               | 8                  |
|          | 3.2 External backgrounds                               | 9                  |
|          | 3.3 Cosmogenic backgrounds                             | 9                  |
|          | 3.3.1 Identification of $^{11}C$ : the TFC a           | algorithm 11       |
|          | 3.4 Background from reactor anti-neutrino              | s 12               |
| <b>4</b> | 4 Strategy and methods for solar neutri                | no spectroscopy 12 |
|          | 4.1 Production of reference energy distribution        | tion (PDFs) 12     |
|          | 4.2 Toy dataset generation                             | 13                 |
|          | 4.3 Multivariate fit                                   | 14                 |
| <b>5</b> | 5 Solar neutrino spectroscopy                          | 15                 |
|          | 5.1 Sensitivity on <sup>7</sup> Be neutrinos           | 15                 |
|          | 5.2 Sensitivity on $pep$ neutrinos                     | 18                 |
|          | 5.3 Sensitivity on CNO neutrinos                       | 20                 |
|          | 5.4 Sensitivity results on $^{13}$ N and $^{15}$ O neu | trinos 22          |
| 6        | 8 Periodic modulations of the <sup>7</sup> Be neutr    | ino rate 23        |
|          | 6.1 Sensitivity to solar neutrino day-night            | asymmetry 25       |
|          | 6.1.1 The statistical subtraction met                  | nod 25             |
|          | 6.1.2 The Lomb Scargle Method                          | 25                 |
|          | 6.1.3 Results  | 27                 |
|          | 6.2 Sensitivity to g-modes                             | 27                 |
| 7        | 7 Conclusions  | 28                 |
| Tł       | The JUNO collaboration                                 | 34                 |

#### Introduction

Solar neutrinos, emitted in fusion processes powering our star, bring us information about the energy-production mechanism in the Sun as well as about the chemical composition of the solar core. In spite of their copious flux at Earth (about  $6.5 \times 10^{10} \nu \text{ cm}^{-2} \text{s}^{-1}$ ), detecting solar neutrinos is experimentally challenging: it requires large volume detectors and low-background environment. Nonetheless, the study of solar neutrinos has been very rewarding: on one hand, it has provided a confirmation of the Standard Solar Model (SSM) flux predictions [1]; on the other hand, it has proven that neutrinos oscillate (and therefore have mass),

it has allowed to determine the oscillation parameters  $\Delta m_{12}^2$  and  $\theta_{12}$  [2] and to probe new physics beyond the Standard Model [3].

Solar neutrinos have been originally studied by radiochemical experiments (Homestake [4], Gallex [5], GNO [6], and SAGE [7]) and by large water Cherenkov detectors (Kamiokande [8], Super-Kamiokande [9], and SNO [10]). However, both techniques are actually sub-optimal for this task: the first one provides no other information but counting of events; the second one imposes a high energy threshold of several MeV and has an intrinsically low energy resolution. Borexino [11] and KAMLAND [12] have proven that the liquid scintillator technique is a suitable tool to study solar neutrinos with a low energy threshold, thanks to the good energy and position resolutions, and the pulse-shape discrimination capability. Borexino has performed an almost complete spectroscopy of solar neutrinos coming both from the "proton-proton" (pp) chain [13], which provides about 99% of the solar energy, and the CNO cycle [14, 15]. Recently, Borexino also developed a Correlated Integrated Directionality (CID) method exploiting the sub-dominant Cherenkov light in order to disentangle a solar neutrino signal from an isotropic background [16, 17].

Several experiments, such as Borexino, SNO, and Super-Kamiokande have also studied periodic variations of the solar neutrino flux over time, both the seasonal modulation caused by the eccentricity of the Earth's orbit [18–20] and the day-night effect induced by neutrinomatter interactions with the Earth during the night [21–23].

Despite these achievements, there are still open topics in solar and neutrino physics that could be investigated by the next generation of solar neutrino experiments, like the solar metallicity problem [24] or possible neutrino non standard interactions [25].

The Jiangmen Underground Neutrino Observatory (JUNO), a multi-kton liquid scintillator detector under construction in China, could potentially be a decisive player in this game, thanks to its high mass and energy resolution, provided the radioactive background is kept under control and the detector response is fully understood. The JUNO potential to detect <sup>8</sup>B solar neutrinos with unprecedented 2 MeV threshold and to test the survival probability of the upturn region has already been discussed in [26, 27]. In this article, we explore the sensitivity of JUNO to intermediate energy solar neutrinos, i.e. <sup>7</sup>Be, *pep*, and CNO as a function of different possible experimental scenarios (mainly radiopurity and exposure). These neutrinos represent a large fraction of the total flux from the Sun. In order to avoid the problem of <sup>14</sup>C and <sup>14</sup>C pile-up which is dominant at low energies, we restrict our analysis to the energy range (0.45–1.6) MeV. For this reason, we don't discuss *pp* neutrinos.

The structure of this article is as follows: section 1 describes the main characteristics of the JUNO detector design and its expected performance. Section 2 is dedicated to solar neutrinos production and propagation mechanisms and their detection in JUNO. The classification of backgrounds relevant for this study and the definitions of various background scenarios considered are discussed in section 3. The analysis strategy and methods adopted for the sensitivity studies are discussed in section 4, while the sensitivity to <sup>7</sup>Be, *pep*, and CNO solar neutrinos is given in section 5. In section 6, the JUNO potential to detect periodic modulations of the <sup>7</sup>Be solar neutrino flux is studied with the focus on short-term modulations, as well as on the day-night effect. Finally, the summary and outlook of this work is given in section 7.

#### 1 JUNO experiment

The JUNO experiment [28] is based on a liquid scintillator detector currently under construction in an underground laboratory with a vertical overburden of  $\approx 650 \text{ m}$  ( $\approx 1800 \text{ m}$  water

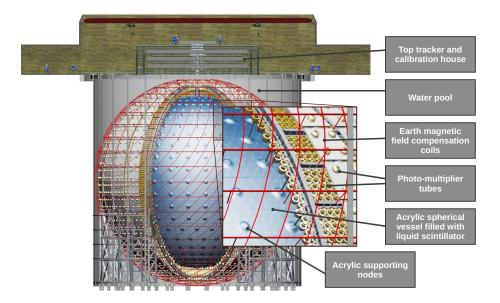


Figure 1. Schematic drawing of the main JUNO detector.

equivalent) in Jiangmen city in Southern China. The JUNO detector is located at a distance of 52.5 km from both the Yangjiang and the Taishan nuclear power plants. This baseline is optimized for the JUNO primary goal, i.e. the determination of the neutrino mass ordering via the interplay between the fast and slow oscillation pattern of the reactor anti-neutrinos spectrum<sup>1</sup> [29, 30] also exploiting a reference spectrum provided by TAO [31]. To achieve this, JUNO requires a large target mass and an excellent energy resolution, which offers further opportunities for a variety of topics in the areas of neutrino and astroparticle physics [30, 32–36].

A sketch of the JUNO detector is shown in figure 1. It consists of a Central Detector (CD), containing 20 kton of liquid scintillator mixture in an acrylic sphere of 17.7 m radius and 120 mm thickness. This large volume makes JUNO the largest liquid scintillator detector ever built, in comparison with the 280 tons and 1 kton active masses of Borexino [11] and KamLAND [37] respectively. The liquid scintillator mixture has been optimized in dedicated studies with a Daya Bay detector [38]; it will be mainly composed of linear alkylbenzene (LAB) and will also contain 2.5 g/L of 2,5-diphenyloxazole (PPO), which will act as scintillation fluor and 3 mg/L of p-bis-(o-methylstyryl)-benzene (bis-MSB), which will act as wavelength shifter. The light attenuation length is greater than 20 m at 430 nm in order to make up for the huge CD dimensions. Before filling, the liquid scintillator will be purified to improve its radiopurity and a pre-detector (OSIRIS) will monitor it [39]. The acrylic vessel is supported by a spherical stainless steel (SS) structure via 590 connecting bars. The scintillation light emitted due to the energy depositions in liquid scintillator is detected by 17,612 20-inch PMTs and 25,600 3-inch PMTs mounted on the SS structure facing the acrylic sphere. This provides a large photo coverage (75.2% for 20-inch PMTs and 2.7% for 3-inch PMTs), which is necessary to collect a large number of photoelectrons per unit of deposited energy, approximately doubling the KamLAND and Borexino coverages. These unique JUNO features lead to an unprecedented energy resolution for a liquid scintillator

<sup>&</sup>lt;sup>1</sup>Reactor antineutrinos  $\bar{\nu}_e$  are detected via the Inverse Beta Decay (IBD) reaction on protons ( $\bar{\nu}_e + p \rightarrow e^+ + n$ ), which provides an excellent tool to identify the signal via the space-time coincidence of the prompt ( $e^+$ ) and delayed (2.2 MeV gamma following the neutron capture on a proton) signals.

detector of  $\approx 3\%\sqrt{E(\text{MeV})}$ , given in terms of variance, at the price of a large dark noise rate of about 30 kBq. As a comparison, the energy resolutions achieved by KamLAND and Borexino amount to  $\approx 5\%\sqrt{E(\text{MeV})}$  and  $\approx 6\%\sqrt{E(\text{MeV})}$  respectively [11, 37].

The CD is submerged in a cylindrical water pool (WP) of 43.5 m diameter and height of 44.0 m, filled with 35 kton of ultra-pure water. The WP shields the CD against external fast neutrons and gammas. It also acts as a Cherenkov veto for cosmic muons having a flux of about  $0.004 \,\mathrm{m^{-2}s^{-1}}$  and a mean energy of 207 GeV. The muons passing through water produce Cherenkov light detected by 2,400 20-inch PMTs installed on the outer surface of SS structure. The SS structure has inner diameter of 40.1 m with 30 pairs of legs attached to the floor of WP. The WP walls and a SS support structure are coated using Tyvek reflective foil to increase light collection efficiency. On the top of the WP, a Top Tracker (TT) is placed to precisely measure the tracks of a sub-sample of the crossing muons. It consists of a plastic scintillator array formerly used in the Target Tracker of the OPERA experiment [40].

Multiple calibration systems based on different radioactive and laser-based sources have been designed and developed to calibrate the detector and to correct for the non-uniformity and non-linearity of its response with better than 1% precision. The calibration operation will be carried out through an acrylic chimney, which connects the CD to the outside from the top. The details regarding the calibration systems and strategies can be found in [41].

#### 2 Solar neutrinos

This section describes solar neutrinos, starting from their production in the Sun's core up to their detection and expected interaction rates in the JUNO detector.

#### 2.1 Solar neutrinos production and propagation

Solar neutrinos are originated with electron flavour ( $\nu_e$ ) in the hydrogen-to-helium fusion reactions occurring in the Sun's core. This fusion can proceed via two distinct mechanisms: the dominant proton-proton (*pp*) chain and the sub-dominant CNO cycle. In the latter process, the elements Carbon, Nitrogen, and Oxygen catalyze the fusion. The CNO cycle contributes only  $\approx 1\%$  to the solar energy production, with a large uncertainty due to a poor knowledge of the Sun's metallicity, i.e. abundance of elements heavier than Helium. However, it is expected that the CNO fusion is the primary energy producing process in the stars whose mass is at least 1.3 times bigger than the solar mass [1, 42–44].

The solar neutrinos produced in a given reaction belonging either to the pp chain or the CNO cycle exhibit a characteristic energy spectrum as shown in figure 2. The flux of solar neutrinos is by far dominated by pp neutrinos ( $\approx 6.0 \times 10^{10} \text{ cm}^{-2} \text{ s}^{-1}$ ), which are produced in the primary reaction of the pp-chain and have a maximum energy of 0.42 MeV. The pp-chain produces also <sup>7</sup>Be, pep, <sup>8</sup>B, and hep neutrinos. The <sup>7</sup>Be are mono-energetic neutrinos with two distinct lines at 0.862 MeV and 0.384 MeV with a production branching ratio of 0.8949 and 0.1051, respectively. The overall flux of <sup>7</sup>Be neutrinos is  $\approx 5 \times 10^9 \text{ cm}^{-2} \text{ s}^{-1}$ . The pep neutrinos are also mono-energetic (1.44 MeV) with a flux of  $\approx 1.4 \times 10^8 \text{ cm}^{-2} \text{ s}^{-1}$ . The <sup>8</sup>B neutrinos are characterised by a low flux ( $\approx 5 \times 10^6 \text{ cm}^{-2} \text{ s}^{-1}$ ) and a spectrum that extends up to about 16.5 MeV. The *hep* neutrinos extend to slightly higher energy than <sup>8</sup>B neutrinos, however, their flux is so low that they have not been yet experimentally confirmed. The neutrinos from CNO cycle have a flux similar to that of pep neutrinos and an energy spectrum extending up to 1.74 MeV, taking into account the contributions from <sup>13</sup>N, <sup>15</sup>O, and <sup>17</sup>F decays. The analysis presented in this work is focused on <sup>7</sup>Be, pep, and CNO neutrinos.

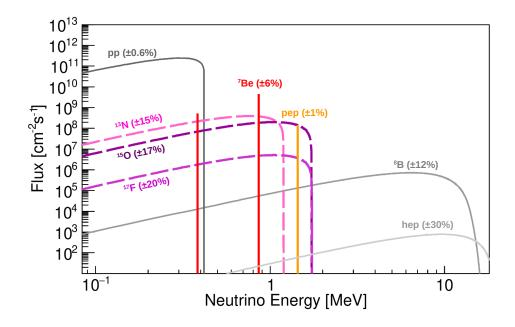


Figure 2. Energy spectra of solar neutrinos from the pp chain (solid lines) and CNO cycle (dashed lines). The coloured lines indicate the "intermediate energy" solar neutrinos which are the subject of this paper. The spectral shapes are taken from http://www.sns.ias.edu/~jnb/ and flux normalization from the HZ-SSM predictions given in [1]. The flux (vertical scale) is given in units of cm<sup>-2</sup>s<sup>-1</sup>MeV<sup>-1</sup> for continuum sources and in cm<sup>-2</sup>s<sup>-1</sup> for monoenergetic sources. The values in parenthesis show the corresponding relative uncertainties of the SSM predictions. Adapted from [45]. ©2005 The American Astronomical Society. All rights reserved.

studies regarding CNO neutrinos are performed in two different ways. Firstly, we consider CNO as a single species representing a weighted sum of all three components according to the SSM predictions. Secondly, we consider individually <sup>13</sup>N and <sup>15</sup>O components, where the latter includes also sub-dominant <sup>17</sup>F neutrinos having a degenerate energy spectrum with <sup>15</sup>O.

The Standard Solar Model describes a star with one solar mass in hydrostatic equilibrium. The model is calibrated to satisfy constraints imposed by the present day solar luminosity, radius, mass, and surface metal-to-Hydrogen abundance ratio (Z/X, referred to as solar metallicity). Solar neutrino fluxes are an output of the SSM together with other relevant observables, like for example, the sound speed profiles on the Sun surface: note that helio-seismology provides experimental data on these [46]. The newest generation of SSMs is called B16 [1].

The solar metal abundances can be measured experimentally through spectroscopy of the solar surface. In the past three decades, the analysis of spectroscopic data has led to controversial results: the metallicity obtained in the original work by *Grevesse et al.* in 1998 [47], was significantly higher with respect to the one obtained with subsequent and more accurate techniques (see for example the works by *Asplund et al.* in 2009 [48] and in 2021 [49]). However, solar models using in input the low-metallicity values give in output results which are at odd with helioseismological data. Very recently, in 2022, a new analysis [24] has provided high metallicity results which agree with the original work [47] and are in tension with the low-metallicity ones. An important step towards the solution of this controversy might come from the precise measurements of solar neutrino fluxes, especially of CNO neutrinos. In fact the predictions of the HZ and LZ models for <sup>7</sup>Be, <sup>8</sup>B, and CNO differ by 8.9%, 17.6%, and 30%, respectively. This is because metallicity influences the plasma opacity of the Sun, which consequently impacts the temperature of the Sun and the fusion rates. Additionally, the flux of CNO neutrinos is also affected directly by the abundance of its catalyzing metals: Carbon, Nitrogen, and Oxygen. Table 1 summarizes the fluxes of <sup>7</sup>Be, *pep*, and CNO neutrinos as predicted by the LZ-SSM and HZ-SSM [1].

The electron flavour solar neutrinos undergo the process of flavour transformation particularly during their propagation through the dense solar matter due to coherent forward scattering off electrons present in the Sun. This is known as the *Mikheyev-Smirnov-Wolfenstein* (MSW) effect [50, 51]. The survival probability ( $P_{ee}$ ) is dominated by vacuum oscillations below 1 MeV ( $P_{ee} \approx 0.54$ ) while it is matter-dominated for energies greater than 8 MeV ( $P_{ee} \approx 0.32$ ) with a smooth transition occurring for intermediate energies [2, 52].

#### 2.2 Solar neutrinos detection in JUNO

In JUNO, solar neutrinos of all flavors are detected by means of elastic scattering off electrons:

$$\nu_x + e^- \to \nu_x + e^- \qquad x = e, \mu, \tau, \tag{2.1}$$

that has no intrinsic energy threshold. The cross section for electron neutrinos ( $\nu_e$ ) is about six times larger than that for non-electron neutrinos ( $\nu_{\mu}$  and  $\nu_{\tau}$ ), since only for  $\nu_e$  the interaction can proceed also via the charge current weak interaction. In this elastic scattering process, only a fraction of the neutrino energy  $E_{\nu}$  is transferred to the electron, which recoils and transfers the gained kinetic energy  $E_{\rm kin}$  to the scintillator, producing scintillation light. This visible energy ( $E_{\rm vis}$ ) is to first order linearly dependent on  $E_{\rm kin}$ . Due to the kinematics of the scattering process, a continuous electron recoil spectrum is obtained even in case of a mono-energetic neutrino source such as <sup>7</sup>Be and *pep* neutrinos. In addition, the directional information is almost completely lost due to the fact that the isotropic scintillation light is dominant over the directional Cherenkov light, which contributes only at the sub-percent level.

The interaction rates of <sup>7</sup>Be, *pep*, and CNO neutrinos expected in JUNO according to the predictions of HZ-SSM and LZ-SSM can be found in table 1. This calculation makes use of the SSM flux prediction [1] and oscillation parameters [2] together with the electron number density in the liquid scintillator of  $3.38 \times 10^{32} e^-/\text{kton}$ . The table shows also the expected rates for the range  $0.45 \text{ MeV} < E_{\text{vis}} < 1.6 \text{ MeV}$ , the energy range of interest (ROI) used in this analysis to optimize the signal-to-noise ratio.

#### 3 Backgrounds

To reach its ambitious physics goals, JUNO needs to keep radiopurity of the scintillator and all detector components at very high levels. This is especially true for the solar neutrino analysis, where neutrino elastic scattering events are indistinguishable on an event-by-event basis from the background ones, since all of them consist of a single flash of light and no coincidence technique can be applied (contrary to what happens in the IBD reaction used for reactor antineutrino detection). Furthermore, the scintillation light is isotropic and the directional information cannot be exploited to separate signal from background. For these reasons, the sensitivity of JUNO to solar neutrinos is intertwined with the amount and type

|                     | Solar $\nu$                            | $^{7}\mathrm{Be}$            | pep   | CNO                    |
|---------------------|--|------------------------------|---|------------------------|
|                     | $\Phi  [10^8  \rm cm^{-2}  s^{-1}]$    | $49.3(1\pm0.06)$             | $1.44(1 \pm 0.009)$   | $4.88(1 \pm 0.11)$     |
| HZ-<br>SSM          | $R \; [\mathrm{cpd/kton}]$             | $489 \pm 29$                 | $28.0\pm0.4$  | $50.3\pm8.0$           |
|                     | $R^{\rm ROI} \ [{\rm cpd}/{\rm kton}]$ | $142.5\pm8.3$                | $17.1\pm0.2$  | $16.6\pm2.6$           |
|                     | $\Phi  [10^8  \rm cm^{-2}  s^{-1}]$    | $45.0(1\pm0.06)$             | $1.46(1 \pm 0.009)$   | $3.51(1 \pm 0.10)$     |
| LZ-<br>SSM          | $R \; [\mathrm{cpd/kton}]$             | $447 \pm 26$                 | $28.4\pm0.4$  | $36.0\pm5.3$           |
|                     | $R^{\rm ROI}$ [cpd/kton]               | $130.0\pm7.5$                | $17.3\pm0.2$  | $11.9 \pm 1.8$         |
| Borexino<br>results | $\Phi  [10^8  \rm cm^{-2}  s^{-1}]$    | $49.9 \pm 1.1^{+0.6}_{-0.8}$ | $\begin{array}{c} 1.27 \pm 0.19 \substack{+0.08 \\ -0.12} (\text{LZ}) \\ 1.39 \pm 0.19 \substack{+0.08 \\ -0.13} (\text{HZ}) \end{array}$ | $6.6 \ ^{+2.0}_{-0.9}$ |

**Table 1.** Fluxes  $\Phi$  and interaction rates R in the entire energy range for <sup>7</sup>Be, *pep*, and CNO solar neutrinos. The first and second row show B16-SSM [1] predicted fluxes and corresponding expected rates in JUNO according to the HZ and LZ hypothesis, respectively. The expected rates  $R^{\text{ROI}}$  between 0.45 MeV <  $E_{\text{vis}}$  < 1.6 MeV, which is the energy range of interest (ROI) chosen in this analysis, is also shown. The last row reports the current best experimental results for <sup>7</sup>Be and *pep* [13] and CNO [15] neutrinos obtained by the Borexino experiment (note that the *pep* results slightly depend on the HZ/LZ SSM predictions used for constraining CNO neutrino flux in the fit). All the rates are reported in cpd/kton units, which are counts per day per kton of scintillator.

of backgrounds present in the detector. The relevant backgrounds can be classified into three categories: *i*) *internal background* from the radioactive decays of contaminants of the scintillator itself, *ii*) *external background* due to radioactivity in the materials surrounding the scintillator, and *iii*) *cosmogenic background* related to cosmic muons crossing the detector.

The strategy to control internal background due to radioactivity is described in detail in [53]. It is mainly based on the careful selection of materials and on a multi-step purification procedure of the JUNO liquid scintillator, which include distillation (to remove heavy metals and improve the transparency), water extraction (to remove radioisotopes from U/Th chains and  $^{40}$ K), and steam stripping (to remove gaseous impurities, such as  $^{85}$ Kr and  $^{222}$ Rn). This purification procedure will be performed on the scintillator during filling. Later on, in case it is required, the JUNO design permits to perform further purification campaigns using water extraction and steam stripping in closed loop.

Even though the preliminary results of the prototype plants are very promising, the actual levels of contamination, which will be eventually reached, are still not known. In the following paragraphs we describe the assumptions for our sensitivity studies for all types of backgrounds.

JUNO has been built with an onion-like structure composed of concentric layers of increasingly pure materials, in order to protect the core of the detector from external radioactivity. Differently from the internal background, the external background is not uniform inside the LS.

| Type       | Isotope                  | $\mathcal{Q}$ (MeV) | Mean lifetime                   | Decay mode               |
|------------|--------------------------|---------------------|---------------------------------|--------------------------|
|            | $^{85}$ Kr               | 0.687               | 15.4 y                          | $\beta^{-}$              |
|            | <sup>40</sup> K (BR=89%) | 1.31                | $1.85 \times 10^9 \text{ y}$    | $\beta^{-}$              |
|            | $^{40}$ K (BR=11%)       | 1.46                | $1.85 \times 10^9 \text{ y}$    | $e^-$ capture + $\gamma$ |
| Internal   | <sup>232</sup> Th chain  | 8.8                 | $2.03 \times 10^{10} \text{ y}$ | $lpha,\gamma,eta^-$      |
| Internal   | <sup>238</sup> U chain   | 7.8                 | $6.45 \times 10^9 \text{ y}$    | $lpha,\gamma,eta^-$      |
|            | $^{210}\mathrm{Pb}$      | 0.063               | 32.2 y                          | $\gamma,eta^-$           |
|            | <sup>210</sup> Bi        | 1.16                | 7.23 d                          | $\beta^{-}$              |
|            | <sup>210</sup> Po        | 5.4                 | 200 d                           | $\alpha$                 |
|            | <sup>11</sup> C          | 1.98                | 29.4 min                        | $\beta^+$                |
| Cosmogenic | $^{10}\mathrm{C}$        | 3.65                | $27.8 \mathrm{\ s}$             | $\beta^+$                |
|            | $^{6}\mathrm{He}$        | 3.51                | 1.1 s                           | $\beta^{-}$              |

**Table 2**. Summary of the internal and cosmogenic backgrounds relevant for the <sup>7</sup>Be, *pep*, and CNO solar neutrinos analysis. Note that for the <sup>232</sup>Th and <sup>238</sup>U chains, we report the lifetime of the parent isotope of the decay chain, and the highest Q value of the chain isotopes.

Cosmic muons and cosmogenic backgrounds are significantly reduced by the fact that the detector is located underground. Furthermore, the residual muons will be effectively detected and tracked, using not only the CD but also the dedicated WP and TT sub-detectors.

#### 3.1 Internal backgrounds

The events generated by the decay of radioactive isotopes contained inside the scintillator are known as internal backgrounds. In the ROI considered in this paper, the relevant radioactive isotopes are  ${}^{40}$ K,  ${}^{85}$ Kr, the  ${}^{232}$ Th chain, the  ${}^{238}$ U chain and the  ${}^{210}$ Pb chain ( ${}^{210}$ Pb  $\rightarrow {}^{210}$ Bi  $\rightarrow {}^{210}$ Po) as shown in table 2. We have performed our sensitivity studies assuming four scenarios for these isotopes concentrations (see table 3):

- 1. The *High Background* scenario corresponds to the minimum radiopurity requirements needed for the neutrino mass ordering measurement [39]. We recall that the mass ordering analysis will exploit the coincidence of two events in sequence, therefore a higher rate of background events can be tolerated. Preliminary tests performed with the purification plant prototypes demonstrate that the High radiopurity scenario can be reached.
- 2. The *Medium Background* scenario corresponds to a factor 10 improvement with respect to the High background scenario for all isotopes. It is not guaranteed that the purification plants will be able to bring the scintillator down to these radiopurity levels. Indeed, it is not possible to test this directly before the JUNO data taking, since we don't have enough sensitivity to detect these low levels of contaminants.
- 3. The *Low Background* scenario corresponds to a factor 10 improvement with respect to the Medium background scenario for all isotopes, except for <sup>210</sup>Pb and <sup>85</sup>Kr for which the improvement is only of a factor 5.

4. The Very Low Background scenario corresponds to the radiopurity levels reached on <sup>40</sup>K, <sup>85</sup>Kr, <sup>232</sup>Th chain and <sup>238</sup>U chain by the Borexino experiment in Phase-III in the Fiducial Volume [13, 14, 54]. Note that this scenario is considered only as a best-case scenario reference, since the JUNO central detector size would make it very difficult (if not impossible) to reach this level of radiopurity.

The list of all contaminants, with their concentration and corresponding count rate in JUNO for each radiopurity scenario, can be found in table 3. We provide in this table the count rate without assuming any energy threshold (R) and in the ROI  $(R^{\text{ROI}})$ .

Note that in this table, we also include <sup>210</sup>Pb which belongs to the <sup>238</sup>U chain, but is often found out of equilibrium with respect to the other elements of the chain [12, 55]. While the additional <sup>210</sup>Pb contribution is not a problem, since its end-point energy ( $Q_{Pb} =$ 63.5 keV) is well below the ROI, the isotopes produced in its decay chain, i.e. <sup>210</sup>Bi and <sup>210</sup>Po, represent a major source of background especially for the *pep* and CNO measurements.

Also the isotope  $^{210}$ Po could be out of equilibrium with both the  $^{238}$ U and the  $^{210}$ Pb chains. We don't include this contribution in the table, but we study this case separately in section 5.1.

The background list in table 3 doesn't include <sup>14</sup>C and <sup>14</sup>C pileup, i.e., the superposition of two or more <sup>14</sup>C events within the same acquisition window. We recall that <sup>14</sup>C is a Carbon isotope which decays beta with an end-point of 156 keV and an half-life of 5730 years. It is constantly produced by cosmic rays impinging on <sup>14</sup>N in the atmosphere and is therefore part of all organic compounds with an equilibrium abundance of  $\sim 10^{-12}$  g/g. Fortunately, organic liquid scintillators which are derived from petroleum are expected to have a much lower concentration of <sup>14</sup>C since oil is extracted from deep underground and is therefore shielded by cosmic rays. Results from previous experiments based on organic liquid scintillator show that the expected concentration of  ${}^{14}C$  is in the range of  $10^{-17}$ - $10^{-18}$  g/g [56, 57]. For the analysis described in this paper, we have chosen the energy threshold in such a way that, even in the most pessimistic assumption of  ${}^{14}C$  concentration equal to  $10^{-17}$  g/g, the ROI contribution of single  ${}^{14}C$  decay is null and its pileup is extremely low (~0.1 cpd/kton) with respect to other species. For these reasons, in all the sensitivity studies presented in this paper, we neglect <sup>14</sup>C contribution and its pile-up. We note here that our analysis is robust even against larger content of <sup>14</sup>C (in the range of  $\sim 5 \times 10^{-17}$  g/g), provided that we are able to constrain its rate and shape in the fit. However, this is beyond the scope of this paper and will not be discussed here.

#### 3.2 External backgrounds

The main external background in JUNO is the  $\gamma$  radioactivity of the materials that surround the scintillator (PMTs, SS structure, and acrylic vessel), mainly <sup>208</sup>Tl, <sup>214</sup>Bi, and <sup>40</sup>K isotopes in the PMT glass with their typical energy range of 1–3 MeV. Monte Carlo simulations show that a spherical fiducial volume (FV) of radius  $r_{\rm FV} \lesssim 15$  m would be large enough to completely suppress the external  $\gamma$  contributions [26, 53]. To be conservative, only events occurring inside a sphere of  $r_{\rm FV} < 14$  m are included in the analysis. For this reason, external background will be neglected in the following.

#### 3.3 Cosmogenic backgrounds

Cosmogenic isotopes are created by the spallation of cosmic muons on carbon atoms inside the liquid scintillator. Many of them are short-lived and can be fully removed by a simple

|   | $^{40}\mathrm{K}$            | $^{85}$ Kr          | <sup>232</sup> Th chain | <sup>238</sup> U chain | <sup>210</sup> Pb chain |
|---|------------------------------|---------------------|-------------------------|------------------------|-------------------------|
|   | High Background scenario     |                     |                         |                        |                         |
| $c\left[\frac{g}{g}\right]$                                       | $1 \times 10^{-16}$          | $4 \times 10^{-24}$ | $1 \times 10^{-15}$     | $1 \times 10^{-15}$    | $5 \times 10^{-23}$     |
| $R\left[\frac{\mathrm{cpd}}{\mathrm{kton}} ight]$                 | 2289                         | 5000                | 3508                    | 15047                  | 36817                   |
| $R^{\mathrm{ROI}}\left[\frac{\mathrm{cpd}}{\mathrm{kton}}\right]$ | 1562                         | 705                 | 2100                    | 7368                   | 17269                   |
|   | Medium Background scenario   |                     |                         |                        |                         |
| $c\left[\frac{g}{g}\right]$                                       | $1 \times 10^{-17}$          | $4 \times 10^{-25}$ | $1 \times 10^{-16}$     | $1 \times 10^{-16}$    | $5 \times 10^{-24}$     |
| $R\left[\frac{\mathrm{cpd}}{\mathrm{kton}}\right]$                | 229                          | 500                 | 351                     | 1505                   | 3682                    |
| $R^{\mathrm{ROI}}\left[\frac{\mathrm{cpd}}{\mathrm{kton}}\right]$ | 156                          | 70                  | 210                     | 737                    | 1727                    |
|   | Low Background scenario      |                     |                         | scenario               |                         |
| $c \left[ \frac{g}{g} \right]$                                    | $1 \times 10^{-18}$          | $8 \times 10^{-26}$ | $1 \times 10^{-17}$     | $1 \times 10^{-17}$    | $1 \times 10^{-24}$     |
| $R\left[\frac{\mathrm{cpd}}{\mathrm{kton}} ight]$                 | 23                           | 100                 | 35                      | 150                    | 736                     |
| $R^{\mathrm{ROI}}\left[\frac{\mathrm{cpd}}{\mathrm{kton}}\right]$ | 16                           | 14                  | 21                      | 74                     | 345                     |
|   | Very Low Background scenario |                     |                         |                        |                         |
| $c \left[\frac{g}{g}\right]$                                      | $2 \times 10^{-19}$          | $8 \times 10^{-26}$ | $5.7 \times 10^{-19}$   | $9.4\times10^{-20}$    | $5 \times 10^{-25}$     |
| $R\left[\frac{\mathrm{cpd}}{\mathrm{kton}} ight]$                 | 4.2                          | 100                 | 2                       | 1.4                    | 347                     |
| $R^{\mathrm{ROI}}\left[\frac{\mathrm{cpd}}{\mathrm{kton}}\right]$ | 2.9                          | 14                  | 1                       | 1                      | 163                     |

JCAP10(2023)022

**Table 3.** Summary of internal background contributions for <sup>7</sup>Be, *pep*, and CNO solar neutrinos analysis in different radiopurity scenarios, without assuming any energy threshold (R) and in the ROI ( $R^{\text{ROI}}$ ). The rates for the <sup>232</sup>Th and <sup>238</sup>U chains are obtained summing up the contributions of all daughters in the chain under the assumption of secular equilibrium. The last column reports the contribution of <sup>210</sup>Pb assuming it will be out-of-equilibrium with respect to the <sup>238</sup>U chain. Note that in the Very Low background scenario the <sup>40</sup>K, <sup>232</sup>Th, and <sup>238</sup>U contaminations are set to the upper limit found by Borexino [13, 14, 54].

time veto cut around the muon track. This cut will introduce a dead time which is currently not taken into account in our analysis. The relevant cosmogenic isotopes surviving the above mentioned cuts are  ${}^{11}C$ ,  ${}^{10}C$ , and  ${}^{6}He$ , which are long-lived isotopes decaying in the energy region of interest with non-negligible rates. The cosmogenic isotope rate can be predicted by

| $1761 \pm 144$   |  |
|--|--|
| $0.25 \pm 0.04$  |  |
| $12.7\pm2.19$  |  |
| and CNO solar neutrinos $(R_{\rm KL})$ [58] and Borexino<br>production rate evaluated<br>LAND results separately,<br>out assuming any energy<br>rth column respectively. |  |
| and Borexino [59, 60]:   |  |
| , (3.1)  |  |

| Isotope           | $R_{ m Scaling\ exp.}$  | R                                      | $\langle R \rangle$ | $\langle R \rangle_{\rm ROI}$ |
|-------------------|---|--|---------------------|-------------------------------|
|                   | [cpd/kton]  | [cpd/kton]                             | [cpd/kton]          | [cpd/kton]                    |
| <sup>11</sup> C   | $\begin{aligned} R_{\rm Bx} &= 274 \pm 3 \\ R_{\rm KL} &= 1106 \pm 8 \end{aligned}$ | $     1890 \pm 199      1959 \pm 254 $ | $1916 \pm 157$      | $1761 \pm 144$                |
| $^{10}\mathrm{C}$ | $R_{\rm Bx} = 6.2 \pm 2.2$<br>$R_{\rm KL} = 21.1 \pm 1.8$                           | $41.4 \pm 15.3$<br>$36.5 \pm 5.7$      | $37.1 \pm 5.3$      | $0.25 \pm 0.04$               |
| <sup>6</sup> He   | $R_{\rm Bx} = 11.1 \pm 4.5$<br>$R_{\rm KL} = 15.4 \pm 2$                            | $74 \pm 31$<br>$26.6 \pm 4.9$          | $27.8 \pm 4.8$      | $12.7\pm2.19$                 |

**Table 4.** Summary of cosmogenic background contributions for <sup>7</sup>Be, *pep*, and CNO solar neutrinos analysis. The interaction rates of cosmogenic backgrounds in KamLAND ( $R_{\rm KL}$ ) [58] and Borexing ( $R_{\rm Bx}$ ) Phase-I [59, 60] are reported in the first column. The expected JUNO production rate evaluated by means of the scaling method (eq. 3.1), by exploiting the Borexino and KamLAND results separately are displayed in the second column. The rates assumed in this analysis, without assuming any energy threshold ( $\langle R \rangle$ ) and in the ROI ( $\langle R \rangle_{\rm ROI}$ ), are reported in the third and fourth column respectively.

scaling the reference experimental measurements from KamLAND [58] and Borexino [59, 60]:

$$R^{\text{JUNO}} = R^{\text{ref}} \cdot \left(\frac{\bar{E}_{\mu}^{\text{JUNO}}}{\bar{E}_{\mu}^{\text{ref}}}\right)^{\alpha} \cdot \frac{\Phi(\mu)^{\text{JUNO}}}{\Phi(\mu)^{\text{ref}}} \cdot \frac{\epsilon_{C}^{\text{JUNO}}}{\epsilon_{C}^{\text{ref}}},\tag{3.1}$$

where  $\bar{E}_{\mu}$  is the average muon energy at the corresponding experimental site,  $\alpha = 0.703 \pm 0.002$  is the spectral index of the energy dependence of the isotope production yield as measured by KamLAND,  $\Phi(\mu)$  is the incoming total muon flux, and  $\epsilon_C$  is the mass fraction of carbon atoms. The selection efficiencies of all three experiments are assumed to be comparable. For JUNO, the value of  $\bar{E}_{\mu}$ ,  $\Phi(\mu)$ , and  $\epsilon_C$  are  $209.2 \pm 6.4 \,\text{GeV}$ ,  $10.8 \pm 1.1 \,\text{m}^{-2} \,\text{h}^{-1}$ , and 0.8792 respectively. The expected production rates evaluated by means of the scaling method (eq. 3.1), by exploiting the Borexino and KamLAND results separately, are displayed in the second column of table 4. For each cosmogenic isotope, the weighted average of these rates is used to calculate the JUNO expected cosmogenic rates: the values, in the full energy range and in the ROI ( $\langle R \rangle$  and  $\langle R \rangle_{\text{ROI}}$ ), are reported in the last two columns.

#### 3.3.1 Identification of <sup>11</sup>C: the TFC algorithm

Due to their long lifetimes, the events from <sup>11</sup>C, <sup>10</sup>C, and <sup>6</sup>He backgrounds cannot be removed by a short-time veto cut following a muon event. Fortunately, the spallation reaction by the parent muon is followed by a cosmogenic decay and a neutron capture followed by the emission of a characteristic 2.2 MeV  $\gamma$ -ray, which allows us to use the so-called Three-Fold-Coincidence (TFC) algorithm [61]. By exploiting the spatial and time coincidence of those events, this method identifies space-time regions where the creation of cosmogenic backgrounds is highly probable: typically, the selected regions are a cylinder around the muon track and spheres around the point where the  $\gamma$  from the neutron capture is reconstructed. Based on this, the JUNO solar neutrino dataset is split into two complementary data samples: *TFC-tagged* and *TFC-subtracted*. The performance of this algorithm is mainly driven by two parameters:

- *Tagging Power* (TP), defined as the percentage of correctly identified cosmogenic background events;
- *Subtracted-dataset Exposure* (SE), representing the remaining exposure in the TFC-subtracted dataset after the TFC application.

To date, no such method has been developed specifically for the JUNO experiment. So, the values of these two parameters chosen are TP = 0.9 and SE = 0.7, assuming similar performances to the working values used in Borexino [13, 61]. The impact of different values of TP and SE on the JUNO sensitivity to <sup>7</sup>Be, *pep*, and CNO neutrinos is discussed in section 5.

#### 3.4 Background from reactor anti-neutrinos

Assuming a 26.6 GW reactor thermal power and an average baseline of 52.5 km, the flux of reactor anti-neutrinos at the JUNO detector is  $\approx 1.5 \times 10^7 \,\mathrm{cm}^{-2} \mathrm{s}^{-1}$ . We estimate the rate of background events induced by  $\overline{\nu}_e$  through elastic scattering process to be 1.4 cpd/kton in the entire energy range and 1.3 cpd/kton for visible energy  $E_{\rm vis} < 2$  MeV. This calculation was performed using the  $\overline{\nu}_e$  spectrum and the fission fraction from [62] and their energy released per fission from [63]. When compared to the expected rate of solar neutrinos, radioactive and cosmogenic backgrounds, the contribution from anti-neutrinos can be considered negligible; hence, it is not included in the presented studies.

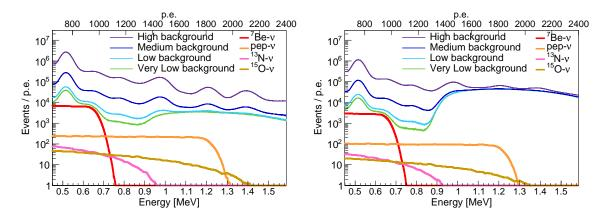
#### 4 Strategy and methods for solar neutrino spectroscopy

In a liquid scintillator, the signal induced by solar neutrinos which scatter off electrons is generally indistinguishable on an event-by-event basis from the ones produced by radioactive and cosmogenic backgrounds. However, it is possible to extract the neutrino signal by fitting the energy distribution of detected events, modeled as the sum of neutrino and background contributions. The fit requires as input the expected energy distributions, that is a Probability Density Function (PDF), of each background and signal component and returns in output the corresponding contributing amplitude (number of events). This strategy, which has been successfully adopted for solar neutrino spectroscopy by Borexino [13, 14, 55], will be even more efficient in JUNO thanks to its excellent energy resolution and its large mass. The fit is simultaneously performed on two complementary partitions of the available dataset: the so-called TFC-subtracted one, depleted in <sup>11</sup>C by means of the Three-Fold-Coincidence technique (see section 3.3), and the complementary TFC-tagged one, more populated in <sup>11</sup>C. The reference PDFs for the signal and backgrounds used in the fit are obtained from complete Monte Carlo simulations of the JUNO detector.

In the following, we describe in detail the fundamental steps for these sensitivity studies: the production of the reference energy distribution for each background and signal species (section 4.1), the production of toy datasets (section 4.2), and the fit to extract the contribution of every background and signal species (section 4.3). Note that this analysis assumes a perfect knowledge of the detector energy response and of the theoretical shape of the energy distributions for neutrinos and background. The evaluation of possibile systematic error arising from these aspects is beyond the scope of this paper.

#### 4.1 Production of reference energy distribution (PDFs)

The energy PDFs used in the fit are obtained from Monte Carlo simulations performed with the official JUNO offline software framework based on Geant4 and customized for the experiment [64]. This code fully describes the detector response, taking into account all the physics processes occurring in the detector: from energy deposition, light emission, propagation and detection, up to the electronics signal processing and event reconstruction algorithms.



**Figure 3**. Examples of simulated energy spectra employed for the sensitivity analysis, for six years of data taking. The different solid lines correspond to the four analyzed background scenarios: High Background (purple line), Medium Background (blue line), Low Background (light blue line), and Very Low Background (green line). The TFC-subtracted and TFC-tagged datasets are reported in the left and right panels. The <sup>7</sup>Be, *pep*, <sup>13</sup>N, and <sup>15</sup>O neutrino contributions are shown as red, orange, pink, and golden ticker solid lines, respectively.

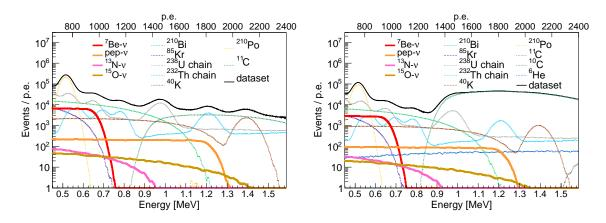
The event reconstruction is performed by the official JUNO software code. The analysis energy estimator is the total charge collected by each PMT, expressed as the number of detected photoelectrons (p.e.), subtracted by the mean dark noise hits expected, and including an effective correction to account for the non-uniformity of the detector energy response.

All the neutrino signal and background components have been simulated uniformly within a  $r_{\rm sim} < 15.0 \,\mathrm{m}$  sphere, while the fiducial volume employed for this sensitivity analysis is a  $r_{\rm FV} < 14.0 \,\mathrm{m}$  sphere.

For each of the species of interest, a PDF of the reconstructed energy variable can be built directly from the corresponding Monte Carlo sample. Because of the huge statistics that will be acquired in JUNO, the number of simulated events is smaller with respect to what is expected for a real dataset. In principle this could bias the fit result, due to statistical fluctuations in the PDFs. We solve this issue by applying an optimized low-pass filter [65] on the generated PDFs, suppressing as much as possible the high-frequency fluctuations without distorting the spectral features.

#### 4.2 Toy dataset generation

The TFC-tagged and TFC-subtracted energy distributions for each toy dataset are obtained by randomly sampling the PDFs of each neutrino and background components. The sampling is Poissonian, assuming the expected number of events as central value. Examples of generated datasets, for six years of data in the different background scenarios, are shown in figure 3, highlighting separately the <sup>7</sup>Be, *pep*, <sup>13</sup>N, and <sup>15</sup>O solar neutrino contributions. The TFC-subtracted and TFC-tagged datasets are shown in the left and right panels, respectively. Note that in the Very Low and Low Background scenarios, the signal due to <sup>7</sup>Be solar neutrinos (a characteristic Compton-like shoulder at  $\approx 1000$  p.e.) can be easily seen by eye. On the other hand, in the most pessimistic High Background scenario, the <sup>238</sup>U and <sup>232</sup>Th chain decays dominate the count rate in the entire ROI. The contribution of every individual neutrino and background species considered for the sensitivity analysis is shown with lines of different colours, for the Medium Background scenario in figure 4.



**Figure 4**. The contributions of all the neutrino and background species considered for the sensitivity analysis for six years of data taking, in the Medium Background scenario. The TFC-subtracted and TFC-tagged datasets are reported in the left and right panels, respectively. The <sup>7</sup>Be, *pep*, <sup>13</sup>N, and <sup>15</sup>O solar neutrino contributions are shown as red, orange, pink, and golden solid lines, respectively. The background contributions (<sup>210</sup>Bi, <sup>210</sup>Po, <sup>85</sup>Kr, <sup>40</sup>K, <sup>238</sup>U chain, <sup>232</sup>Th chain, <sup>11</sup>C, <sup>10</sup>C, <sup>6</sup>He) are displayed as dotted lines.

#### 4.3 Multivariate fit

To extract the signal and background contributions from each dataset, the generated TFCtagged and the TFC-subtracted spectra are fitted simultaneously, minimizing a Poissonian binned likelihood function. This is built as the product of two independent standard Poissonian likelihoods associated to the TFC-tagged and TFC-subtracted spectra. The fit parameters are the numbers of events for each involved signal and background components. Constraints on some of the fit parameters, coming from information which is external and independent from the spectral fit, can be applied in the form of multiplicative Gaussian pull terms to the overall likelihood. In the following, we don't apply any constraint, unless explicitly stated. The neutrinos and the internal radioactivity (<sup>210</sup>Bi and <sup>210</sup>Po from the <sup>210</sup>Pb chain, <sup>85</sup>Kr, <sup>40</sup>K, <sup>238</sup>U chain, <sup>232</sup>Th chain) populate the TFC-tagged and TFC-subtracted datasets in the same relative proportions. The long-lived <sup>11</sup>C isotope instead is present in both datasets, but with two different contributions due to the application of the TFC algorithm. To account for this, two independent fit parameters are included ( ${}^{11}C_{sub}$  and  ${}^{11}C_{tag}$ ). The other two most relevant cosmogenic isotopes <sup>10</sup>C and <sup>6</sup>He are included in the TFC-tagged dataset only, given their negligible contribution to the TFC-subtracted dataset [13]. Indeed, the estimated rate for these two isotopes in TFC-subtracted dataset rates are  $R(^{10}\text{C})_{\text{Sub}}^{\text{ROI}} < 0.025 \text{ cpd/kton}$ and  $R(^{6}\text{He})_{\text{Sub}}^{\text{ROI}} < 1.27 \text{ cpd/kton}$ , respectively. We have not included in this analysis the short-lived cosmogenic isotopes since we assume that the veto applied after each muon crossing the detector will be sufficient to effectively remove them (see section 3.3).

The reference energy PDFs used to build the toy datasets are employed as the underlying model distributions for the fit. With this assumption, the Monte Carlo simulations are implicitly supposed to accurately reproduce the detector response. The study of systematic errors associated to the non-perfect knowledge of the detector energy response is beyond the scope of this paper and will not be discussed here.

#### 5 Solar neutrino spectroscopy

Thanks to the large active mass and the unprecedented energy resolution, JUNO will be very competitive in the solar neutrino spectroscopy field. Of course, the achievable precision to <sup>7</sup>Be, *pep*, and CNO fluxes is strongly related to the overall exposure and to the signal over background ratio, which in turn depends on the scintillator radiopurity levels. We have performed the sensitivity studies as a function of exposure and for the four different background scenarios described in section 3. For each exposure and background condition a large number (10<sup>4</sup>) of toy-datasets is simulated and fitted in order to evaluate the capability of the multivariate fit to disentangle the signal and background components correctly. The median of the relative statistical error distribution is quoted as the detector sensitivity; the left and right errors are extracted as the distances between the median and the 34% C.L. band extremes. The analysis ROI is 650 p.e.  $\langle E_{\rm rec} \rangle = 2400$  p.e., corresponding to 0.45 MeV  $\langle E_{\rm vis} \rangle < 1.6$  MeV.

As an example, the correlation plots for a given experimental configuration (Medium Background scenario, six years of data taking) is shown in figure 5. In this specific example, all rates are reconstructed without bias, i.e. the red histograms are Gaussians centered on the injected values (black vertical lines). The figure outlines also the correlations between different rates in the fit: in particular, the most relevant correlations for the solar neutrino spectroscopy exist between the  $^{210}$ Bi,  $^{11}$ C, CNO, and *pep* rates. While in this particular example these correlations do not influence significantly the performance of the fit, in other scenarios with worst signal to background conditions, they may severely affect it, biasing the results. Whenever this happens, it is necessary to help the fit by imposing external constraints on some of the signal or background rates as will be discussed in the following. In particular, in our studies we have applied an external constraint only to determine the sensitivity to CNO neutrinos, as will be explained in section 5.3 and section 5.4.

In most cases, we will show the sensitivity results as a function of data taking time or exposure. Note that, since we employed a spherical FV cut with  $r_{\rm FV} < 14.0$  m, 1 year of data taking corresponds to an overall exposure of  $\mathcal{E} = 9.87$  kton  $\times$  y, and the default TFC performance parameters (see section 3.3) are TP = 0.90 and SE = 0.70.

#### 5.1 Sensitivity on <sup>7</sup>Be neutrinos

The high rate ( $\approx 150 \text{ cpd/kton}$  in the ROI) and distinct spectral shape of the <sup>7</sup>Be neutrino signal makes it a relatively easy target for the analysis in JUNO, even in the worse background conditions discussed here (the so-called High Background scenario). We find that for each scenario the <sup>7</sup>Be neutrino rate is extracted with no-bias. Of course, the exposure and background conditions affect the uncertainty with which the rate is reconstructed. This can be clearly seen in upper left plot of figure 6, where the relative error of <sup>7</sup>Be on the reconstructed neutrino rate is shown as a function of the data taking time (lower scale) and exposure (upper scale). Very Low, Low, Medium, and High Background scenario trends are shown in green, light blue, blue, and purple solid lines, respectively. The best Borexino results, with and without including the systematic uncertainty (2.7% and 2.3%) [13] are reported as black dotted and solid horizontal lines respectively. We find that JUNO will be competitive after 1 year of data taking, exceeding the Borexino best result in most of cases. For longer data taking it will reach unprecedented statistical errors, from  $\approx 1.0\%$  in the pessimistic High Background scenario to  $\approx 0.15\%$  in the Very Low Background case.

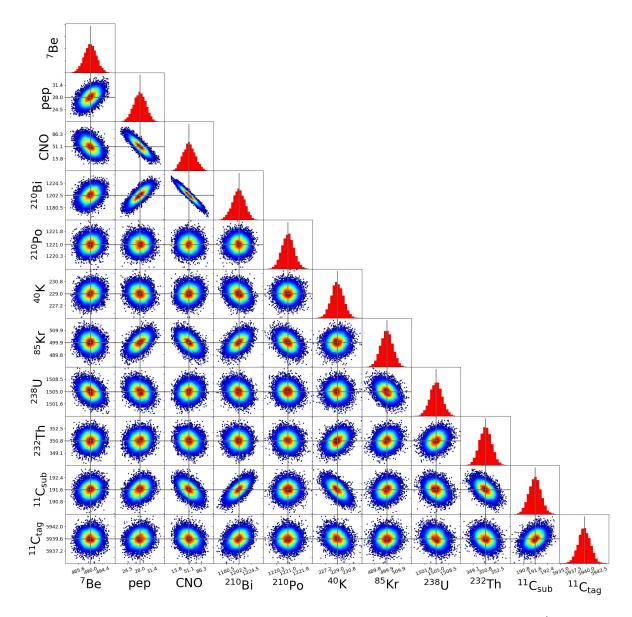
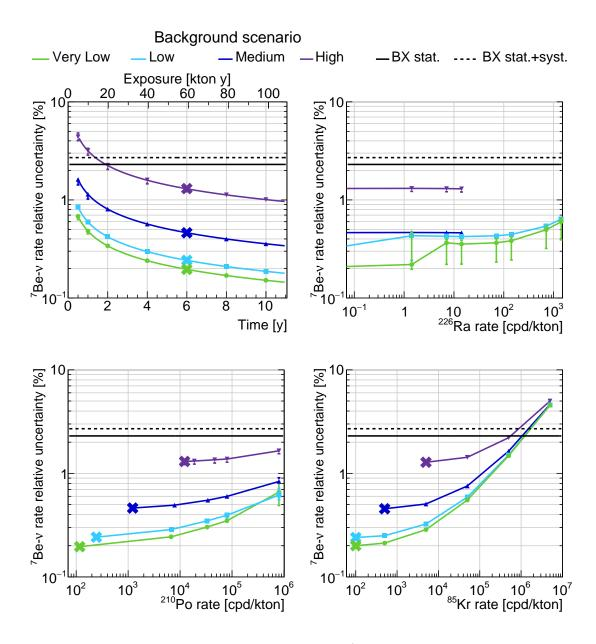


Figure 5. Example correlation plots obtained from the sensitivity study, performing  $10^4$  fits in the Medium Background scenario for six years of data taking. The red histograms display the distributions of the best-fit reconstructed rates, expressed in cpd/kton units. The non-diagonal frames report the correlation plots among the different species: the rates density increases going from blue to red tones.

Due to the overlap of their energy spectra, the <sup>7</sup>Be neutrinos precision can be influenced mainly by <sup>226</sup>Ra, <sup>210</sup>Po, and <sup>85</sup>Kr backgrounds levels. The results for increasing contamination level of these backgrounds are reported in upper right panel and in bottom panels of figure 6. The bold cross markers correspond to the standard background scenarios, i.e. High, Medium, Low, and Very Low Background with no extra background added.

 $^{226}\mathrm{Ra}$  could be present out-of-equilibrium with respect to the  $^{238}\mathrm{U}$  chain due to its chemical differences with its progenitors. For this reason, we have estimated the impact of possible extra-contributions from this isotope. The highest  $^{226}\mathrm{Ra}$  contamination selected amounts to ten times the detector design requirement,  $c_{\mathrm{Ra}}^{\mathrm{req.}} = 5 \times 10^{-24}\,\mathrm{g/g}$ , corresponding



**Figure 6.** Upper left panel: the relative uncertainties of <sup>7</sup>Be neutrino rates as a function of exposure. Very Low, Low, Medium, and High Background scenario trends are shown respectively in green, light blue, blue, and purple solid lines. The best Borexino results, with and without including the systematic uncertainty (2.7% and 2.3%) [13] are reported as black dotted and solid horizontal lines respectively. Upper right, bottom left, and bottom right panels: the relative uncertainty of <sup>7</sup>Be neutrino rates as a function of the rate of <sup>226</sup>Ra chain, <sup>210</sup>Po (expressed as the sum for <sup>210</sup>Po from <sup>210</sup>Pb and out of equilibrium one), and <sup>85</sup>Kr respectively, for 6 years of data taking. The bold cross markers correspond to the standard background scenarios for 6 years of data taking, i.e. High, Medium, Low, and Very Low with no extra background added. For what concerns the upper left plot, the standard background scenarios of <sup>226</sup>Ra, therefore no cross is shown.

to 142 cpd/kton overall rate for the  ${}^{226}\text{Ra} \rightarrow {}^{206}\text{Pb}$  sub-chain. The results can be found in the upper right plot of figure 6. The impact of non-equilibrium contamination of  ${}^{226}\text{Ra}$  in the scintillator, (indicated as  $c_{\text{Ra}}$  from now on) is assessed by fitting the sum of all chain

contributions from <sup>226</sup>Ra down to <sup>206</sup>Pb as an additional component. Its presence does not introduce new features in the reconstructed energy spectrum, and its rate determination is also eased by the prominent  $\alpha$  decay peaks. At the detector requirement levels, its contribution can be easily identified by the multivariate fit and does not spoil the analysis. Moving from  $c_{\text{Ra}} = c_{\text{Ra}}^{\text{req.}}$  to  $c_{\text{Ra}} = 5 \times c_{\text{Ra}}^{\text{req.}}$ , the <sup>7</sup>Be relative uncertainty only slightly increases (as for example, going from  $\approx 0.4\%$  to  $\approx 0.5\%$  in Very Low Background scenario, and from  $\approx 0.45\%$ to  $\approx 0.55\%$  in Low Background scenario). For the highest  $c_{\text{Ra}}$  injected in the case of Medium and High Background scenarios, the reconstructed <sup>7</sup>Be rate is biased, therefore we do not report the related points on the plot.

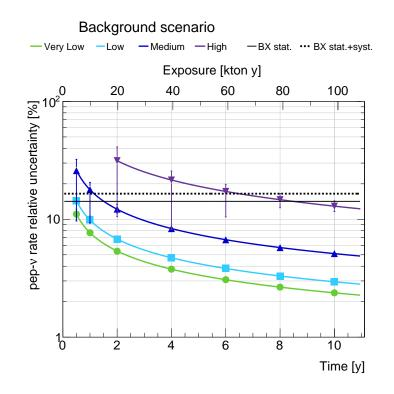
A potentially dangerous isotope for the <sup>7</sup>Be analysis is the unsupported <sup>210</sup>Po, that decays to stable <sup>206</sup>Pb. In fact, it is possible that a certain amount of <sup>210</sup>Po will be present out-of-secular-equilibrium with respect to <sup>238</sup>U and <sup>210</sup>Pb decay chains, as experienced both by Borexino and KamLAND immediately after filling [12, 55]. To study the impact of this isotope on the JUNO sensitivity to <sup>7</sup>Be solar neutrinos, we have simulated for each standard scenario an extra contribution of <sup>210</sup>Po up to  $8 \times 10^5$  cpd/kton. The results can be found in the lower left plot of figure 6. From this plot the effect of this isotope on <sup>7</sup>Be neutrinos is evident. However, even if JUNO started out with a <sup>210</sup>Po contamination of the order of the one experienced at the beginning of Borexino (about  $8 \times 10^4$  cpd/kton), the <sup>7</sup>Be neutrino rate would still be determined with an uncertainty of  $\approx 1.4\%$  (High Background),  $\approx 0.6\%$  (Medium Background),  $\approx 0.4\%$  (Low Background), and  $\approx 0.35\%$  (Very Low Background). Even in the most pessimistic scenario, JUNO will be still able to improve the best 2.7% Borexino result on <sup>7</sup>Be rate.

Finally, one of the most important backgrounds for the <sup>7</sup>Be solar neutrino analysis is <sup>85</sup>Kr, since the two spectra almost overlap. The <sup>85</sup>Kr contamination level is difficult to predict and could be potentially high for a number of reasons: for example, air-leak during filling or emanation from the acrylic vessel (<sup>85</sup>Kr could be adsorbed by the acrylic surface due to exposure to air during construction). To study the impact of a large contamination of <sup>85</sup>Kr, we have simulated for each scenario an extra contribution of <sup>85</sup>Kr up to a value of  $5 \times 10^6$  cpd/kton in addition to the <sup>85</sup>Kr included in each scenario. The results are shown in lower right plot of figure 6, where one can clearly see how the uncertainty gets worse for all scenarios. Nevertheless, when the <sup>85</sup>Kr rate is kept below about  $1 \times 10^6$  cpd/kton, the <sup>7</sup>Be statistical error is still lower than the 2.7% best result from Borexino.

#### 5.2 Sensitivity on *pep* neutrinos

The *pep* neutrino flux is relatively low, approximately fifty times smaller than the <sup>7</sup>Be neutrino one. The current theoretical and experimental information, including the solar luminosity constraint [66], the ratio of *pp* to *pep* neutrino rate, the global fit of solar neutrino data [67], and the oscillation parameters [68], allows to determine the *pep* neutrino flux at 1.4% level. To experimentally verify these assumptions, it is important to measure directly the *pep* neutrino flux, which has been determined previously by Borexino with 17% precision [13]. Moreover, this result was obtained by fixing the CNO rate to the SSM prediction; in the following, it will be shown how JUNO will be able to measure the *pep* neutrino flux without this constraint for the first time.

The analysis is complicated by the poor signal to background ratio: the most annoying backgrounds, existing in the same energy region of pep neutrinos, are the radioactive decays of <sup>210</sup>Bi and of the cosmogenic isotope <sup>11</sup>C. Furthermore, the pep neutrino signal has a comparable rate and a similar energy distribution to the one of CNO neutrinos, which induces



**Figure 7**. The relative uncertainties of *pep* neutrino rate as a function of exposure. Very Low, Low, Medium, and High Background scenario trends are shown respectively in green, light blue, blue, and purple solid lines. The best Borexino results, with and without including the systematic uncertainty (16.5% and 14.2%) [13] are reported as black dotted and solid horizontal lines respectively.

strong correlations in the fit between the two, as shown in figure 5. The results for the relative uncertainties on the *pep* rate, in the four background scenarios, are shown in figure 7, as a function of the data taking time (lower scale) and exposure (upper scale). For comparison, the best Borexino results, with and without including the systematic uncertainty (16.5% and 14.2%) [13] are reported as black dotted and solid horizontal lines respectively. In all scenarios the fit is able to reconstruct with no-bias the injected *pep* rate after one year of data taking, except for the worst background scenario, where a longer time of six years is needed.

We find that after 6 years of data taking, JUNO will reach competitive statistical uncertainties matching or exceeding the Borexino best result in all background scenarios:  $\approx 17\%$ (High Background),  $\approx 6.7\%$  (Medium Background),  $\approx 3.9\%$  (Low Background), and  $\approx 3.1\%$ (Very Low Background). After ten years, the statistical uncertainties reaches unprecedented values:  $\approx 13\%$  (High Background)  $\approx 5.1\%$  (Medium Background),  $\approx 3.0\%$  (Low Background), and  $\approx 2.4\%$  (Very Low Background).

Since  ${}^{11}C$  is one of the most relevant backgrounds for the *pep* analysis, we performed a dedicated study to understand the impact of the TFC performance on the sensitivity. In figure 8, we show the statistical uncertainty (color scale) as a function of the TFC parameters SE (Subtracted Exposure) and TP (Tagging Power) for the Low and High background scenarios (left and right panel, respectively). For the Very Low Background scenario, the *pep* neutrino precision is notably affected by the TFC performances. Particularly, the TP parameter plays a central role with respect to SE, suggesting how the capability to efficiently identifying the  ${}^{11}C$  is more relevant than having a high fraction of exposure included in the

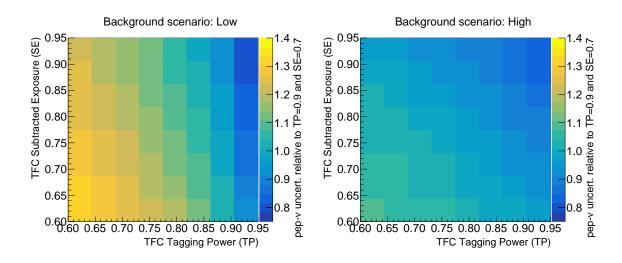


Figure 8. Impact of TFC performance on *pep* neutrino results: the *pep* neutrino rates relative uncertainty (color scale) is shown as a function of Tagging Power (x-axis) and Subtracted Exposure (y-axis), after 6 years of data taking. The z-axis (color scale) represents the *pep* neutrino uncertainties relative to *pep* uncertainty when TP = 0.9 and SE = 0.7. The rate uncertainty increases going from blue to yellow tones. Low and High Background scenarios are shown in left and right panels, respectively.

TFC-Subtracted spectrum. Indeed, the *pep* rate precision is almost doubled scanning the analyzed TP range even for constant SE. The same conclusions can be drawn for the Low and Medium Background scans. Instead, the High Background scenario implies high levels of  $^{238}$ U and  $^{232}$ Th chains isotopes, such that their spectra dominate the *pep* energy region. As a consequence, even an excellent <sup>11</sup>C discrimination performance do not increase significantly the signal over background ratio and therefore do not significantly improve the precision of the measurement of the *pep* neutrinos. A comprehensive overview of the impact of TP on *pep* precision for the four background scenarios can be found in figure 9.

#### 5.3 Sensitivity on CNO neutrinos

As experienced by Borexino [14, 15], the search for CNO neutrinos has two main obstacles: the low signal rate and the presence of several backgrounds existing on the same energy window, i.e. *pep* neutrinos, <sup>11</sup>C, and <sup>210</sup>Bi. For what concerns the <sup>11</sup>C events, they can be efficiently identified by the TFC algorithm, as described in section 3.3.1: the impact of the TFC performance on the CNO sensitivity will be addressed later in this section. Anyway, the main problem is represented by the CNO spectral shape degeneracy with the *pep* neutrinos and the <sup>210</sup>Bi background.

The results on the sensitivity are shown in left panel of figure 10, where the relative uncertainties on the CNO rate in different background scenarios are plotted as a function of data taking time (lower scale) and exposure (upper scale).

As expected, the sensitivity to CNO neutrinos is strongly dependent on the background scenario assumed. In the Very Low and Low Background scenarios after two years of data taking, JUNO will reach a CNO relative error of  $\approx 30\%$  and  $\approx 39\%$ , respectively, being thus comparable with the precision achieved by Borexino [15]. The situation is more critical in the Medium Background scenario: in this case, the output of the fit for the CNO rate is affected by a bias unless we wait for several years (> 6 years). In the High Background scenario,

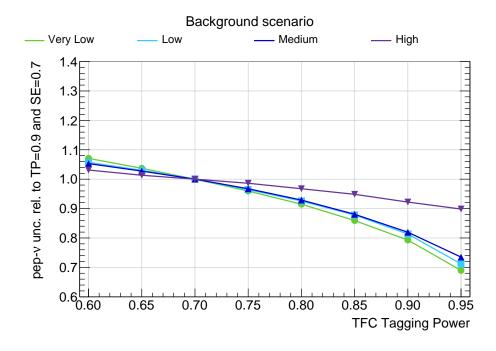


Figure 9. Impact of TFC performance on *pep* neutrino results: the *pep* neutrino rates relative uncertainty, normalized by the one obtained when TP = 0.9 and SE = 0.7 as a function of the TFC Tagging Power, is shown for a fixed SE = 0.7 value. Very Low, Low, Medium, and High Background scenario trends are shown respectively in green, light blue, blue, and purple solid lines.

the fit produces biased results on CNO rate, even after many years of data taking; for this reason, it is not shown in the plot.

In order to reduce correlations, we constrain the *pep* neutrino interaction at 1.4% as discussed in section 5.2. Following this approach, the CNO sensitivity greatly improves, as can be seen in the right panel of figure 10: for data taking period longer than 6 years, the relative uncertainty reduces to the level of  $\approx 10\%$ ,  $\approx 12\%$ , and  $\approx 15\%$  for Very Low, Low, and Medium Background scenarios, respectively. This result would be precise enough to pave the way to a direct measurement of the solar metallicity using solar neutrinos. As previously mentioned, this study takes into account the statistical error only. At this level, the measurement will be largely dominated by systematic errors, which therefore must be under control to maintain a competitive sensitivity. With this *pep* constraint, even in the High Background scenario the CNO neutrino rate can be measured at 31% level after 10 years of data taking.

The contribution of potentially problematic additional sources of backgrounds, such as  $^{210}$ Po,  $^{85}$ Kr, and pileup, were found to be negligible and will not be discussed in detail.

As discussed in section 5.2 for the *pep* measurement, the precision on CNO neutrino rate is expected to be strongly dependent on the TFC performance. We performed the TFC studies considering the fit configuration, where all the species have been left free to vary, assuming all the background scenarios, except the High Background one since in this case we have limited sensitivity to CNO neutrinos, as discussed above. The results as a function of TP and SE are shown in figure 11 for the Low background scenario. The color scale represents the CNO neutrino uncertainties relative to the values obtained when TP = 0.9 and SE = 0.7 (the default values). Similarly to what was obtained in section 5.2, the tagging power is more relevant than the subtracted exposure in increasing the ability of the fit to identify CNO neutrinos. For the other background scenarios, we achieve the same conclusions as for the *pep* neutrinos.

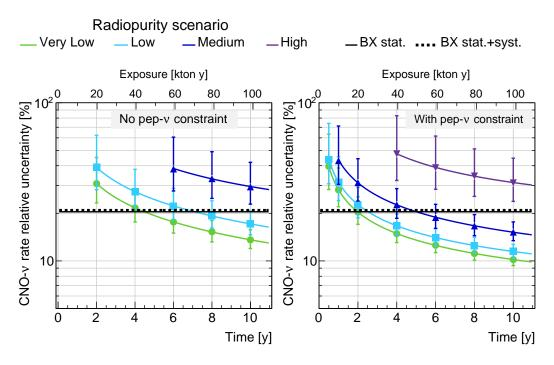


Figure 10. Relative uncertainty of the CNO rate as a function of exposure and time without and with a constraint on the *pep* neutrino rate (left and right panels, respectively). Very Low, Low, Medium, and High background scenario trends are shown respectively in green, light blue, blue, and purple solid lines. The Borexino results with and without the systematic uncertainties are reported as black dotted and solid horizontal lines respectively; each of these two errors is reported as an average of the left and right uncertainties [15]). Note that these Borexino results have been obtained constraining the *pep* neutrino rate and putting an upper limit on the <sup>210</sup>Bi rate. As discussed in the text, the fit produces biased results on CNO rate for High scenario without *pep* rate, even after many years of data taking; for this reason, these results are not shown in the plot.

#### 5.4 Sensitivity results on <sup>13</sup>N and <sup>15</sup>O neutrinos

The CNO solar neutrinos come mainly from two reactions, the  ${}^{15}\text{O} \rightarrow {}^{15}\text{N} + e^+ + \nu_e$  (producing the so-called  ${}^{15}\text{O}$  neutrinos) and the  ${}^{13}\text{N} \rightarrow {}^{13}\text{C} + e^+ + \nu_e$  (producing the so-called  ${}^{13}\text{N}$  neutrinos). In the previous paragraph, the spectral distribution of electrons scattered by CNO neutrinos has been used in the fit as a whole, keeping the relative contributions from  ${}^{13}\text{N}$  and  ${}^{15}\text{O}$  neutrinos fixed to the SSM value, which are 47.6% and 52.4%, respectively. The sub-dominant  ${}^{17}\text{F}$  neutrinos have a degenerate energy spectrum with  ${}^{15}\text{O}$ . These numbers take into account the electron-scattering cross section: indeed, at production the relative proportion of  ${}^{13}\text{N}$  and  ${}^{15}\text{O}$  is 57% and 43% respectively, but  ${}^{15}\text{O}$  neutrinos have a slightly higher probability of interacting in JUNO since their energy distribution extends to higher values. Thanks to the large exposure and high energy resolution, JUNO might be able to extract individually the rates of  ${}^{13}\text{N}$  and  ${}^{15}\text{O}$  neutrinos from the fit. Note that a separate measurement of these neutrino fluxes – never achieved by any experiment so far – would be an important step forward towards understanding the metallicity of the solar core.

The <sup>13</sup>N and <sup>15</sup>O sensitivity studies were performed both with all the species free to vary in the fit and, secondly, constraining the *pep* neutrino rate as it was done for the full CNO analysis (see section 5.3). The results for both <sup>13</sup>N and <sup>15</sup>O neutrinos are shown in the

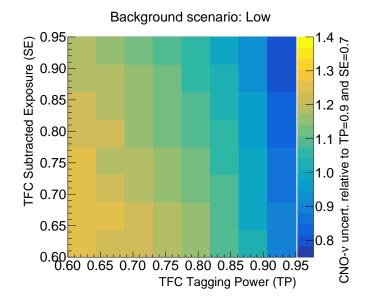


Figure 11. Impact of TFC performance on CNO neutrino results: the CNO neutrino rates relative uncertainties (color scale) is shown as a function of Tagging Power (x-axis) and Subtracted Exposure (y-axis), after 6 years of data taking in the Low Background scenario. The z-axis (color scale) represents the CNO neutrinos uncertainties relative to CNO uncertainty when TP = 0.9 and SE = 0.7.

left and right panel of figure 12, respectively. The solid lines refer to the configuration with all species free in the fit, while the dotted ones correspond to the case where a *pep* constraint was imposed.

If no *pep* constraint is applied, considering 10 years data taking, in the High Background scenario JUNO will not be sensitive to either neutrino species and therefore we do not show any result, while in the Medium Background scenario <sup>13</sup>N and <sup>15</sup>O relative errors will reach 37% and 36%, respectively. Instead, in the two most radiopure scenarios JUNO will have the potential to measure <sup>13</sup>N neutrinos with a precision of  $\approx 21\%$  (Low Background) and  $\approx 17\%$  (Very Low Background), and <sup>15</sup>O neutrinos with a  $\approx 24\%$  (Low Background) and  $\approx 20\%$  (Very Low Background) relative error. Note that, in general, <sup>15</sup>O neutrinos are determined with a larger error than <sup>13</sup>N neutrinos, because their spectral shape and endpoint are similar to the ones of *pep* neutrinos. For this reason, the introduction of a constraint on the *pep* neutrino rate affects mostly the results on <sup>15</sup>O neutrinos which improve significantly, while the <sup>13</sup>N ones are only marginally affected. In particular, after 10 years the <sup>15</sup>O neutrino relative errors reduce to the values of  $\approx 16\%$  (Medium Background),  $\approx 12\%$  (Low Background), and  $\approx 11\%$  (Very Low Background). Furthermore, <sup>15</sup>O neutrinos can now be detected even in the High Background case, with a relative error of 32%.

#### 6 Periodic modulations of the <sup>7</sup>Be neutrino rate

In this section we will discuss the JUNO potential to measure time variations of the solar neutrino fluxes. In particular, we will focus on <sup>7</sup>Be solar neutrinos which are by far the dominant component in the energy range discussed in this paper.

One obvious time variation of the solar neutrino flux is the seasonal modulation induced by the eccentricity of the Earth's orbit around the Sun. Since this effect is well-established and known with high precision [20, 69], it will not be further investigated here.

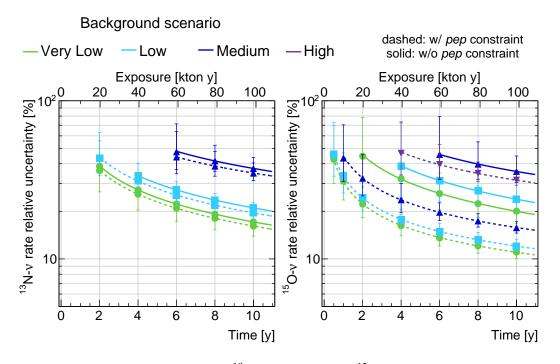


Figure 12. The relative uncertainty of  $^{13}$ N (left panel) and  $^{15}$ O (right panel) neutrino rates as a function of exposure. Very Low, Low, Medium, and High Background scenario trends are shown respectively in green, light blue, blue, and purple lines. The solid lines refer to the fit configurations where all the species have been left free to vary, while the dashed lines to the configuration where the rate of *pep* neutrinos has been constrained.

Solar neutrinos travelling at night towards terrestrial detectors cover some distance inside the Earth so that their oscillations are affected by the Earth's matter, responsible for coherent re-generation of the electron flavor eigenstate. This fact leads to a difference between the day and night solar neutrino signal  $\Delta R$ , the so-called *day-night modulation*, which magnitude depends on both the neutrino energy and the oscillation parameters [70]. In the MSW-LMA neutrino oscillation scenario the expected asymmetry for the energies of <sup>7</sup>Be neutrinos interacting via elastic scattering is small,  $A_{\rm DN} = \Delta R / \langle R \rangle \leq 0.1\%$  [71] where  $\langle R \rangle$  is the average of day and night rates. However, some theories involving non-standard interactions of solar neutrinos open the possibility for larger *day-night modulations* [72– 75]. So far, no experiment has reached enough sensitivity to see the low level of asymmetry predicted in the MSW-LMA frame at the <sup>7</sup>Be neutrino energies. The best result has been obtained by Borexino, which finds no asymmetry within a  $\approx 1\%$  error [23, 69].

A third physical source for modulations could be the temperature variations in the solar core induced by gravity-driven (g-modes) helioseismic waves. Since solar neutrino production rates highly depend on temperature via  $\phi \propto T^{\alpha}$  (with  $\alpha = 11$  for <sup>7</sup>Be neutrinos [76]) even small temperature change may give raise to modulations of the solar flux with periods in the range between several hours and minutes [77–79].

In the following, we investigate the JUNO capability to detect the day-night and the gravity-driven modulations of <sup>7</sup>Be solar neutrino rate.

#### 6.1 Sensitivity to solar neutrino day-night asymmetry

We have investigated the sensitivity of JUNO to day-night modulations in two complementary ways: the *statistical subtraction* and the *Lomb Scargle* (LS) methods.

#### 6.1.1 The statistical subtraction method

The statistical subtraction method consists in dividing the dataset in two parts — the day and the night one — and determine the asymmetry (or its absence) by searching for a residual <sup>7</sup>Be signal in the subtracted spectrum (night minus day). This method has the advantage of cancelling possible long time-scale variations of the backgrounds, but it can be applied only when the period of the modulation is known *a priori*. Indeed, it couldn't be used for the g-mode modulations described in the next section.

We produced toy datasets with different exposure and background conditions in the same way decribed in section 4. For each dataset, we create the Day and Night histograms assuming that all species rates are the same during the day and the night, except for the <sup>7</sup>Be neutrinos which are injected with an asymmetry  $A_{\rm DN}$  such that:

$$A_{\rm DN} = \frac{\Delta R}{\langle R \rangle} = 2 \frac{R_{\rm Be}^N - R_{\rm Be}^D}{R_{\rm Be}^N + R_{\rm Be}^D} \implies R_{\rm Be}^N = \frac{2 + A_{\rm DN}}{2 - A_{\rm DN}} R_{\rm Be}^D.$$
(6.1)

We recall that due to the regeneration of  $\nu_e$  in Earth, we expect a higher rate of neutrinos at night with respect to day. For each toy dataset we subtract the Day histogram from the Night one, creating in such a way the Difference dataset.

We performed a frequentist hypothesis test by using

$$\Delta \chi^2 = \chi^2_{\text{null}} - \chi^2_{\text{altern}} = \chi^2_{\Delta R=0} - \chi^2_{\Delta R \text{ free}}$$
(6.2)

as the test statistics. On one hand, the *null hypothesis* implies that modulations are absent and therefore the <sup>7</sup>Be rate of the Difference dataset is assumed to be zero. On the other hand, according to the *alternative hypothesis*, we fit the Difference dataset treating the <sup>7</sup>Be rate as a parameter left free to vary. The optimized analysis ROI is 640 p.e.  $\langle E_{\rm rec} \rangle$ 1200 p.e., corresponding to 450 keV  $\langle E_{\rm vis} \rangle \langle 810$  keV. An example of the Difference energy spectrum is shown in figure 13 for an exposure of 6 years and A<sub>DN</sub> = 0.6%, and in the Low background scenario. The resulting <sup>7</sup>Be profiles assuming the null hypothesis and the alternative hypothesis are displayed as red dashed or red solid lines respectively.

The sensitivity is evaluated by comparing the  $\Delta \chi^2$  distribution obtained in this way and the one obtained with the same procedure when no asymmetry is injected. These distributions are shown respectively as the blue and orange histograms in left plot of figure 14. The median sensitivity to reject the null hypothesis (discovery significance) is calculated as the percentage of events of the orange distribution which falls above the median of the blue distribution.

#### 6.1.2 The Lomb Scargle Method

The Lomb Scargle Method is a powerful tool to search for periodic variation in a time series of data [80, 81]. It is an extension of the Fourier Trasform to treat datasets which are not evenly distributed in time and has been successfully adopted in several neutrino experiments [18, 20, 82].

Thousands of toy datasets are built for a given day-night asymmetry  $A_{\rm DN}$  and a given exposure in the same way as for the statistical subtraction method. The ROI is optimized and constrained to the energy region where <sup>7</sup>Be neutrinos are dominant, that is 640 p.e. <

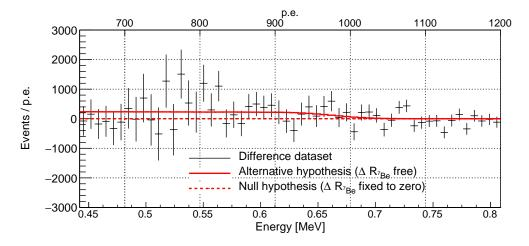


Figure 13. Statistical Subtraction method: difference between the Night and Day datasets when an asymmetry  $A_{DN} = 0.6\%$  is injected (eq. 6.1), for 6 years of data-taking, in the Low background scenario. The resulting <sup>7</sup>Be profiles assuming the null hypothesis and the alternative hypothesis are displayed as red dashed and red solid lines, respectively.

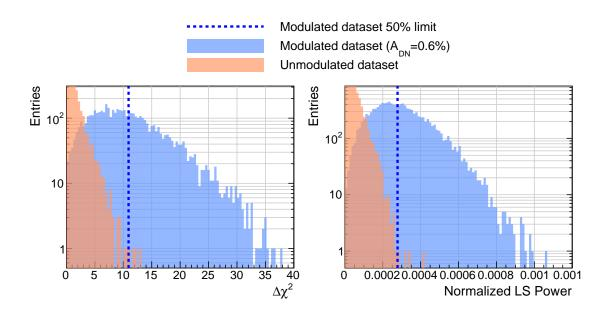


Figure 14. Test statistics distributions for the Statistical Subtraction Method (left) and the Lomb Scargle Method (right). The distributions are obtained from ten thousands of datasets, where a day-night asymmetry is injected (blue) and when no-asymmetry is injected (orange). In this example,  $A_{\rm DN} = 0.6\%$ , the background scenario is the Low one, and the exposure is 6 years. For more details on how the test statistics is built for each one of the two methods, see text. The median value of the blue curve is shown as a vertical dashed blue line.

 $E_{\rm rec} < 1040$  p.e., corresponding to  $450 \,\text{keV} < E_{\rm vis} < 705 \,\text{keV}$ . Note that in this case the ROI is narrower than the one used in the statistical subtraction method, because the LS is more sensitive to backgrounds. Data are divided in 1 hour long bins: the bin time width has been optimized to contain enough statistics (about 50 <sup>7</sup>Be neutrino events). For each toy dataset, the Lomb Scargle periodogram is created: it represents the spectral density histogram of a

signal as a function of frequency. A test statistics function  $\mathcal{P}$ , namely the normalized LS power, is built by calculating the difference between the  $\chi^2$ , obtained when the periodogram is fitted either with a flat line  $(\chi_0^2)$  or with a peak at  $f = 1/T = 1 \text{ day}^{-1} (\chi_{\text{DN}}^2(f))$ . This difference is then normalized to  $\chi_0^2$ :

$$\mathcal{P}(f) = \frac{\chi_{\rm DN}^2(f) - \chi_0^2}{\chi_0^2} \,. \tag{6.3}$$

The distribution of normalized LS power for thousands of toy datasets simulated by injecting a given asymmetry  $A_{\rm DN}$ , together with the one obtained when no asymmetry is injected, are plotted as blue and orange histograms of figure 14. In this particular example,  $A_{\rm DN} = 0.6\%$ .

As in the statistical subtraction method, the median sensitivity to reject the null hypothesis is given by the percentage of events of the orange distribution falling above the median of the blue histogram.

#### 6.1.3 Results

We performed the sensitivity study for different values of  $A_{DN}$  starting from 0.1% (the value expected in the MSW-LMA scenario for the <sup>7</sup>Be energies) up to a few %. Following the analysis procedures described above we have studied the minimum day-night asymmetry which could be detected at  $3\sigma$  by JUNO as a function of exposure and for different background scenarios. The results are shown in figure 15 both for the statistical subtraction and the Lomb Scargle methods. It is clear that even in the most radiopure scenarios JUNO will not be able to reach the sensitivity to detect with a  $3\sigma$  significance the  $A_{DN}$  predicted by the MSW-LMA effect. However, it will probe unprecedented  $A_{DN}$  values: for example, after 10 years, JUNO will be able to discover  $A_{DN}$  of the order of 0.3%–0.4% in the two most favourable background scenarios analyzed. Note that the only experimental result on ADN in the <sup>7</sup>Be energy range is the one from Borexino, which finds an asymmetry compatible with zero and only quotes the precision of its measurement (0.94\%). This is not directly comparable with the JUNO discovery potential discussed here. The precision estimated for JUNO in the two most favourable background scenarios after 10 years of data-taking are in the range of 0.1–0.2%, therefore, significantly better than the one achieved by Borexino [23].

#### 6.2 Sensitivity to g-modes

Following the same procedure described in the previous paragraph, we applied the Lomb-Scargle method also to determine the JUNO sensitivity to g-modes induced asymmetry  $A_{gMode}$ . Since in this case the modulation period T is not known a-priori, we studied the dependence of the sensitivity on T varying from hours to several hundreds days, for different exposures. The outcome of this study can be found in figure 16 for an exposure of 10 years, but the results are similar also for shorter exposures. We find that the sensitivity does not significantly depend on T. This means that the results shown in figure 15 for the day-night asymmetry studies (T = 1 day) are valid also for shorter period modulations due to g-modes. The current best limit for g-mode induced modulations has been set by the SNO experiment (for the <sup>8</sup>B solar neutrino energy range) and is 10% [78]. For all background scenarios considered in this paper, JUNO will be able to improve this limit significantly after a few years of data-taking. In particular, this study shows that after 10 years of data-taking JUNO will have the capability to reveal  $A_{gMode}$  values as low as 2.5% (High Background scenario), 0.8% (Medium Background scenario), 0.4% (Low Background scenario), and 0.3% (Very Low

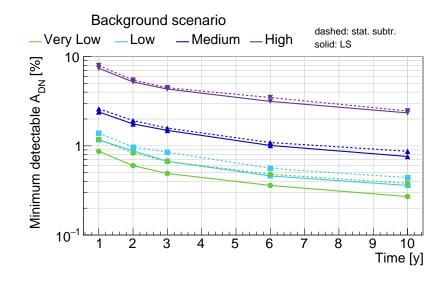


Figure 15. Minimum  $A_{DN}$  detectable at  $3\sigma$  by JUNO as a function of the exposure for the statistical subtraction (dashed) and the Lomb Scargle (solid) methods. Very Low, Low, Medium, and High Background scenario trends are shown respectively in green, light blue, blue, and purple lines.

Background scenario). This means that the underlying relative temperature fluctuations can be detected down to  $\Delta T/T \simeq A_{gMode}/\alpha \simeq 5 \times 10^{-4}$  (where  $\alpha = 11$  is the temperature exponent for <sup>7</sup>Be neutrinos). We recall that in this analysis we have included only statistical errors: some systematic errors could for example arise from unexpected time variations of the backgrounds. However, the experience of other experiments, such as Borexino [20, 69], shows that the Lomb Scargle method is a powerful tool to filter away time-varying background and therefore we expect that the addition of this kind of systematic error will not alter significantly the results discussed here.

#### 7 Conclusions

Even decades after their first observation, solar neutrinos represent a prolific field in particle and astro-particle physics. In this paper we have studied the JUNO sensitivity to the so-called *intermediate energy solar neutrinos*: <sup>7</sup>Be, *pep*, and CNO neutrinos.

We performed the study assuming different radiopurity and we find that JUNO will be able to measure solar neutrino rates with an uncertainty highly competitive with respect to the current state-of-the-art in the solar neutrino field. In particular, we find that in all the background scenarios considered the expected uncertainty on <sup>7</sup>Be and *pep* will significantly be improved with respect to the Borexino one after a few years of data taking, provided that the systematic error will be kept under control. After six years of data taking, for <sup>7</sup>Be neutrinos we will reach the percent level in all the background scenarios, while for *pep* neutrinos the uncertainty will go from 3% up to 17% depending on the background scenario. For what concern CNO neutrinos, the results will be highly dependent on the types of backgrounds and their levels. For most background scenarios (except for the worst one considered) JUNO will be able to reduce the Borexino uncertainty, provided a constraint on the *pep* neutrino rate is set: after 6 years of data taking, the uncertainty on CNO neutrinos will reach a precision ranging from 12% to 19% depending on the background scenario. Note that unlike

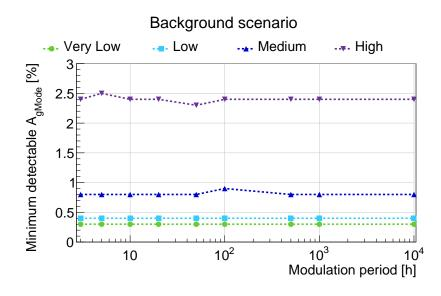


Figure 16. Minimum periodic modulation  $A_{\text{gMode}}$  detectable at  $3\sigma$  by JUNO as a function of the period T for the four background scenarios and for 10 years of data-taking. Very Low, Low, Medium, and High Background scenario trends are shown respectively in green, light blue, blue, and purple lines.

Borexino, this result could be reached without also imposing a constraint on the <sup>210</sup>Bi rate. Furthermore, JUNO has the potential to measure individually for the first time the rate of the two main components of the CNO flux, <sup>13</sup>N and <sup>16</sup>O solar neutrinos, except in case of the worst radiopurity scenario.

In addition, JUNO will be able to study possible periodic modulations of the solar neutrino signal, down to unprecedented levels. In particular, for what concerns the Day/Night asymmetry, it will be able to improve the limit of  $\sim 1\%$  obtained by Borexino in all background scenarios except for the worst one considered. For what concerns the g-mode induced modulation, JUNO will improve the current best limits by one order of magnitude, reaching the percent level in most background scenarios.

In conclusion, JUNO will play a decisive role in solar neutrino physics, significantly reducing the uncertainties on the fluxes and exploring the details of solar neutrino oscillations. This, together with the results from other future neutrino experiments such as Hyper-Kamiokande and DUNE, will provide new insight in some of the open issues of solar and neutrino physics, such as the metallicity problem and possible non standard interactions of neutrinos.

#### Acknowledgments

We are grateful for the ongoing cooperation from the China General Nuclear Power Group. This work was supported by the Chinese Academy of Sciences, the National Key R&D Program of China, the CAS Center for Excellence in Particle Physics, Wuyi University, and the Tsung-Dao Lee Institute of Shanghai Jiao Tong University in China, the Institut National de Physique Nucléaire et de Physique de Particules (IN2P3) in France, the Istituto Nazionale di Fisica Nucleare (INFN) in Italy, the Italian-Chinese collaborative research program MAECI-NSFC, the Fond de la Recherche Scientifique (F.R.S-FNRS) and FWO under the "Excellence of Science — EOS" in Belgium, the Conselho Nacional de Desenvolvimento Científico e Tecnològico in Brazil, the Agencia Nacional de Investigacion y Desarrollo and ANID — Millennium Science Initiative Program — ICN2019\_044 in Chile, the Charles University Research Centre and the Ministry of Education, Youth, and Sports in Czech Republic, the Deutsche Forschungsgemeinschaft (DFG), the Helmholtz Association, and the Cluster of Excellence PRISMA+ in Germany, the Joint Institute of Nuclear Research (JINR) and Lomonosov Moscow State University in Russia, the joint Russian Science Foundation (RSF) and National Natural Science Foundation of China (NSFC) research program, the MOST and MOE in Taiwan, the Chulalongkorn University and Suranaree University of Technology in Thailand, University of California at Irvine and the National Science Foundation in U.S.A..

#### References

- N. Vinyoles et al., A new generation of standard solar models, Astrophys. J. 835 (2017) 202 [arXiv:1611.09867] [INSPIRE].
- [2] I. Esteban et al., Updated fit to three neutrino mixing: exploring the accelerator-reactor complementarity, JHEP 01 (2017) 087 [arXiv:1611.01514] [INSPIRE].
- [3] BOREXINO collaboration, Constraints on flavor-diagonal non-standard neutrino interactions from Borexino phase-II, JHEP 02 (2020) 038 [arXiv:1905.03512] [INSPIRE].
- [4] R. Davis, Nobel lecture: a half-century with solar neutrinos, Rev. Mod. Phys. 75 (2003) 985 [INSPIRE].
- [5] GALLEX collaboration, Solar neutrinos observed by GALLEX at Gran Sasso, Nucl. Phys. B Proc. Suppl. 31 (1993) 117 [INSPIRE].
- [6] GNO collaboration, Complete results for five years of GNO solar neutrino observations, Phys. Lett. B 616 (2005) 174 [hep-ex/0504037] [INSPIRE].
- [7] SAGE collaboration, Results from SAGE, Phys. Lett. B 328 (1994) 234 [INSPIRE].
- [8] KAMIOKANDE collaboration, Solar neutrino data covering solar cycle 22, Phys. Rev. Lett. 77 (1996) 1683 [INSPIRE].
- [9] SUPER-KAMIOKANDE collaboration, Measurements of the solar neutrino flux from Super-Kamiokande's first 300 days, Phys. Rev. Lett. 81 (1998) 1158 [Erratum ibid. 81 (1998) 4279] [hep-ex/9805021] [INSPIRE].
- [10] SNO collaboration, Direct evidence for neutrino flavor transformation from neutral current interactions in the Sudbury Neutrino Observatory, Phys. Rev. Lett. 89 (2002) 011301
   [nucl-ex/0204008] [INSPIRE].
- BOREXINO collaboration, The Borexino detector at the Laboratori Nazionali del Gran Sasso, Nucl. Instrum. Meth. A 600 (2009) 568 [arXiv:0806.2400] [INSPIRE].
- [12] KAMLAND collaboration, <sup>7</sup>Be solar neutrino measurement with KamLAND, Phys. Rev. C 92 (2015) 055808 [arXiv:1405.6190] [INSPIRE].
- BOREXINO collaboration, Comprehensive measurement of pp-chain solar neutrinos, Nature 562 (2018) 505 [INSPIRE].
- [14] BOREXINO collaboration, Experimental evidence of neutrinos produced in the CNO fusion cycle in the Sun, Nature 587 (2020) 577 [arXiv:2006.15115] [INSPIRE].
- [15] BOREXINO collaboration, Improved measurement of solar neutrinos from the carbon-nitrogen-oxygen cycle by Borexino and its implications for the standard solar model, Phys. Rev. Lett. 129 (2022) 252701 [arXiv:2205.15975] [INSPIRE].
- [16] BOREXINO collaboration, First directional measurement of sub-MeV solar neutrinos with Borexino, Phys. Rev. Lett. 128 (2022) 091803 [arXiv:2112.11816] [INSPIRE].

- [17] BOREXINO collaboration, Correlated and integrated directionality for sub-MeV solar neutrinos in Borexino, Phys. Rev. D 105 (2022) 052002 [arXiv:2109.04770] [INSPIRE].
- [18] SNO collaboration, A search for periodicities in the <sup>8</sup>B solar neutrino flux measured by the Sudbury Neutrino Observatory, Phys. Rev. D 72 (2005) 052010 [hep-ex/0507079] [INSPIRE].
- [19] SUPER-KAMIOKANDE collaboration, Solar neutrino measurements in Super-Kamiokande-I, Phys. Rev. D 73 (2006) 112001 [hep-ex/0508053] [INSPIRE].
- [20] BOREXINO collaboration, Seasonal modulation of the <sup>7</sup>Be solar neutrino rate in Borexino, Astropart. Phys. 92 (2017) 21 [arXiv:1701.07970] [INSPIRE].
- [21] SUPER-KAMIOKANDE collaboration, Precise measurement of the solar neutrino day/night and seasonal variation in Super-Kamiokande-1, Phys. Rev. D 69 (2004) 011104 [hep-ex/0309011] [INSPIRE].
- [22] SNO collaboration, Electron energy spectra, fluxes, and day-night asymmetries of <sup>8</sup>B solar neutrinos from measurements with NaCl dissolved in the heavy-water detector at the Sudbury Neutrino Observatory, Phys. Rev. C 72 (2005) 055502 [nucl-ex/0502021] [INSPIRE].
- [23] BOREXINO collaboration, Absence of day-night asymmetry of 862 keV <sup>7</sup>Be solar neutrino rate in Borexino and MSW oscillation parameters, Phys. Lett. B 707 (2012) 22 [arXiv:1104.2150]
   [INSPIRE].
- [24] E. Magg et al., Observational constraints on the origin of the elements IV. Standard composition of the Sun, Astron. Astrophys. 661 (2022) A140 [arXiv:2203.02255] [INSPIRE].
- [25] G.D.O. Gann, K. Zuber, D. Bemmerer and A. Serenelli, The future of solar neutrinos, Ann. Rev. Nucl. Part. Sci. 71 (2021) 491 [arXiv:2107.08613] [INSPIRE].
- [26] JUNO collaboration, Feasibility and physics potential of detecting <sup>8</sup>B solar neutrinos at JUNO, Chin. Phys. C 45 (2021) 023004 [arXiv:2006.11760] [INSPIRE].
- [27] JUNO collaboration, Model independent approach of the JUNO <sup>8</sup>B solar neutrino program, arXiv:2210.08437 [INSPIRE].
- [28] JUNO collaboration, JUNO physics and detector, Prog. Part. Nucl. Phys. 123 (2022) 103927 [arXiv:2104.02565] [INSPIRE].
- [29] JUNO collaboration, Sub-percent precision measurement of neutrino oscillation parameters with JUNO, Chin. Phys. C 46 (2022) 123001 [arXiv:2204.13249] [INSPIRE].
- [30] JUNO collaboration, Neutrino physics with JUNO, J. Phys. G 43 (2016) 030401 [arXiv:1507.05613] [INSPIRE].
- [31] JUNO collaboration, TAO conceptual design report: a precision measurement of the reactor antineutrino spectrum with sub-percent energy resolution, arXiv:2005.08745 [INSPIRE].
- [32] JUNO collaboration, JUNO sensitivity to low energy atmospheric neutrino spectra, Eur. Phys. J. C 81 (2021) 10 [arXiv:2103.09908] [INSPIRE].
- [33] R. Han et al., Potential of geo-neutrino measurements at JUNO, Chin. Phys. C 40 (2016) 033003 [arXiv:1510.01523] [INSPIRE].
- [34] JUNO collaboration, Prospects for detecting the diffuse supernova neutrino background with JUNO, JCAP 10 (2022) 033 [arXiv:2205.08830] [INSPIRE].
- [35] H.-L. Li et al., Towards a complete reconstruction of supernova neutrino spectra in future large liquid-scintillator detectors, Phys. Rev. D 97 (2018) 063014 [arXiv:1712.06985] [INSPIRE].
- [36] S. Wang et al., Constraining primordial black holes as dark matter at JUNO, Phys. Rev. D 103 (2021) 043010 [arXiv:2010.16053] [INSPIRE].
- [37] KAMLAND collaboration, First results from KamLAND: evidence for reactor anti-neutrino disappearance, Phys. Rev. Lett. **90** (2003) 021802 [hep-ex/0212021] [INSPIRE].
- [38] JUNO and DAYA BAY collaborations, Optimization of the JUNO liquid scintillator composition using a Daya Bay antineutrino detector, Nucl. Instrum. Meth. A 988 (2021) 164823 [arXiv:2007.00314] [INSPIRE].

- [39] JUNO collaboration, The design and sensitivity of JUNO's scintillator radiopurity pre-detector OSIRIS, Eur. Phys. J. C 81 (2021) 973 [arXiv:2103.16900] [INSPIRE].
- [40] T. Adam et al., The OPERA experiment target tracker, Nucl. Instrum. Meth. A 577 (2007) 523 [physics/0701153] [INSPIRE].
- [41] JUNO collaboration, Calibration strategy of the JUNO experiment, JHEP **03** (2021) 004 [arXiv:2011.06405] [INSPIRE].
- [42] H.A. Bethe and C.L. Critchfield, The formation of deuterium by proton combination, Phys. Rev. 54 (1938) 248 [INSPIRE].
- [43] H.A. Bethe, Energy production in stars, Phys. Rev. 55 (1939) 434 [INSPIRE].
- [44] W.A. Fowler, Experimental and theoretical nuclear astrophysics: the quest for the origin of the elements, Rev. Mod. Phys. 56 (1984) 149 [INSPIRE].
- [45] J.N. Bahcall, A.M. Serenelli and S. Basu, New solar opacities, abundances, helioseismology, and neutrino fluxes, Astrophys. J. Lett. 621 (2005) L85 [astro-ph/0412440] [INSPIRE].
- [46] S. Basu and H.M. Antia, Helioseismology and solar abundances, Phys. Rept. 457 (2008) 217 [arXiv:0711.4590] [INSPIRE].
- [47] N. Grevesse and A.J. Sauval, Standard solar composition, Space Sci. Rev. 85 (1998) 161 [INSPIRE].
- [48] M. Asplund, N. Grevesse, A.J. Sauval and P. Scott, The chemical composition of the Sun, Ann. Rev. Astron. Astrophys. 47 (2009) 481 [arXiv:0909.0948] [INSPIRE].
- [49] M. Asplund, A.M. Amarsi and N. Grevesse, The chemical make-up of the Sun: a 2020 vision, Astron. Astrophys. 653 (2021) A141.
- [50] L. Wolfenstein, Neutrino oscillations in matter, Phys. Rev. D 17 (1978) 2369 [INSPIRE].
- [51] S.P. Mikheyev and A.Y. Smirnov, Resonance amplification of oscillations in matter and spectroscopy of solar neutrinos, Sov. J. Nucl. Phys. 42 (1985) 913 [INSPIRE].
- [52] P.C. de Holanda, W. Liao and A.Y. Smirnov, Toward precision measurements in solar neutrinos, Nucl. Phys. B 702 (2004) 307 [hep-ph/0404042] [INSPIRE].
- [53] JUNO collaboration, Radioactivity control strategy for the JUNO detector, JHEP 11 (2021) 102 [arXiv:2107.03669] [INSPIRE].
- [54] BOREXINO collaboration, First simultaneous precision spectroscopy of pp, <sup>7</sup>Be, and pep solar neutrinos with Borexino phase-II, Phys. Rev. D 100 (2019) 082004 [arXiv:1707.09279]
   [INSPIRE].
- [55] BOREXINO collaboration, Final results of Borexino phase-I on low energy solar neutrino spectroscopy, Phys. Rev. D 89 (2014) 112007 [arXiv:1308.0443] [INSPIRE].
- [56] BOREXINO collaboration, Measurement of the <sup>14</sup>C abundance in a low-background liquid scintillator, Phys. Lett. B 422 (1998) 349 [INSPIRE].
- [57] G. Keefer, Laboratory studies of lead removal from liquid scintillator in preparation for KamLAND's low background phase, AIP Conf. Proc. 1338 (2011) 175 [arXiv:1102.3786]
   [INSPIRE].
- [58] KAMLAND collaboration, Production of radioactive isotopes through cosmic muon spallation in KamLAND, Phys. Rev. C 81 (2010) 025807 [arXiv:0907.0066] [INSPIRE].
- [59] MACRO collaboration, Measurement of the residual energy of muons in the Gran Sasso underground laboratories, Astropart. Phys. 19 (2003) 313 [hep-ex/0207043] [INSPIRE].
- [60] BOREXINO collaboration, Cosmogenic backgrounds in Borexino at 3800 m water-equivalent depth, JCAP 08 (2013) 049 [arXiv:1304.7381] [INSPIRE].
- [61] BOREXINO collaboration, Identification of the cosmogenic <sup>11</sup>C background in large volumes of liquid scintillators with Borexino, Eur. Phys. J. C 81 (2021) 1075 [arXiv:2106.10973]
   [INSPIRE].

- [62] V.I. Kopeikin, Flux and spectrum of reactor antineutrinos, Phys. Atom. Nucl. 75 (2012) 143 [INSPIRE].
- [63] X.B. Ma et al., Improved calculation of the energy release in neutron-induced fission, Phys. Rev. C 88 (2013) 014605 [arXiv:1212.6625] [INSPIRE].
- [64] T. Lin et al., Simulation software of the JUNO experiment, Eur. Phys. J. C 83 (2023) 382 [arXiv:2212.10741] [INSPIRE].
- [65] A. Savitzky and M.J.E. Golay, Smoothing and differentiation of data by simplified least squares procedures, Anal. Chem. 36 (1964) 1627.
- [66] F. Vissani, Luminosity constraint and entangled solar neutrino signals, in the proceedings of the 5<sup>th</sup> International Solar Neutrino Conference, (2019), p. 121
   [DOI:10.1142/9789811204296 0006] [arXiv:1808.01495] [INSPIRE].
- [67] J. Bergstrom et al., Updated determination of the solar neutrino fluxes from solar neutrino data, JHEP 03 (2016) 132 [arXiv:1601.00972] [INSPIRE].
- [68] F. Capozzi, E. Lisi, A. Marrone and A. Palazzo, Current unknowns in the three neutrino framework, Prog. Part. Nucl. Phys. 102 (2018) 48 [arXiv:1804.09678] [INSPIRE].
- [69] BOREXINO collaboration, Independent determination of the Earth's orbital parameters with solar neutrinos in Borexino, Astropart. Phys. 145 (2023) 102778 [arXiv:2204.07029] [INSPIRE].
- [70] E.K. Akhmedov, M.A. Tortola and J.W.F. Valle, A simple analytic three flavor description of the day night effect in the solar neutrino flux, JHEP 05 (2004) 057 [hep-ph/0404083]
   [INSPIRE].
- [71] J.N. Bahcall, M.C. Gonzalez-Garcia and C. Pena-Garay, Robust signatures of solar neutrino oscillation solutions, JHEP 04 (2002) 007 [hep-ph/0111150] [INSPIRE].
- [72] R. Plestid, Luminous solar neutrinos I: dipole portals, Phys. Rev. D 104 (2021) 075027
   [arXiv:2010.04193] [INSPIRE].
- [73] R. Plestid, Luminous solar neutrinos II: mass-mixing portals, Phys. Rev. D 104 (2021) 075028
   [Erratum ibid. 105 (2022) 099901] [arXiv:2010.09523] [INSPIRE].
- [74] V. Brdar et al., Fuzzy dark matter and nonstandard neutrino interactions, Phys. Rev. D 97 (2018) 043001 [arXiv:1705.09455] [INSPIRE].
- [75] V. Brdar, A. Greljo, J. Kopp and T. Opferkuch, The neutrino magnetic moment portal, in the proceedings of the 55<sup>th</sup> Rencontres de Moriond on Electroweak Interactions and Unified Theories, (2021).
- [76] J.N. Bahcall and A. Ulmer, The temperature dependence of solar neutrino fluxes, Phys. Rev. D 53 (1996) 4202 [astro-ph/9602012] [INSPIRE].
- [77] J.N. Bahcall and P. Kumar, G-modes and the solar neutrino problem, Astrophys. J. Lett. 409 (1993) L73 [hep-ph/9303229] [INSPIRE].
- [78] SNO collaboration, Searches for high frequency variations in the <sup>8</sup>B solar neutrino flux at the Sudbury Neutrino Observatory, Astrophys. J. **710** (2010) 540 [arXiv:0910.2433] [INSPIRE].
- [79] I. Lopes and S. Turck-Chièze, Detecting gravity modes in the solar <sup>8</sup>B neutrino flux, Astrophys. J. Lett. 792 (2014) L35 [arXiv:1408.6671] [INSPIRE].
- [80] N.R. Lomb, Least-squares frequency analysis of unequally spaced data, Astrophys. Space Sci. 39 (1976) 447 [INSPIRE].
- [81] J.D. Scargle, Studies in astronomical time series analysis. 2. Statistical aspects of spectral analysis of unevenly spaced data, Astrophys. J. 263 (1982) 835 [INSPIRE].
- [82] SUPER-KAMIOKANDE collaboration, A search for periodic modulations of the solar neutrino flux in Super-Kamiokande I, Phys. Rev. D 68 (2003) 092002 [hep-ex/0307070] [INSPIRE].

#### The JUNO collaboration

Angel Abusleme<sup>6,5</sup>, Thomas Adam<sup>45</sup>, Shakeel Ahmad<sup>66</sup>, Rizwan Ahmed<sup>66</sup>, Sebastiano Aiello<sup>55</sup>, Muhammad Akram<sup>66</sup>, Abid Aleem<sup>66</sup>, Tsagkarakis Alexandros<sup>48</sup>, Fengpeng An<sup>21</sup>, Qi An<sup>23</sup>, Giuseppe Andronico<sup>55</sup>, Nikolay Anfimov<sup>67</sup>, Vito Antonelli<sup>57</sup>, Tatiana Antoshkina<sup>67</sup>, Burin Asavapibhop<sup>71</sup>, João Pedro Athayde Marcondes de André<sup>45</sup>, Didier Auguste<sup>43</sup>, Weidong Bai<sup>21</sup>, Nikita Balashov<sup>67</sup>, Wander Baldini<sup>56</sup>, Andrea Barresi<sup>58</sup>, Davide Basilico<sup>57</sup>, Eric Baussan<sup>45</sup>, Marco Bellato<sup>60</sup>, Marco Beretta<sup>57</sup>, Antonio Bergnoli<sup>60</sup>, Daniel Bick<sup>49</sup>, Lukas Bieger<sup>54</sup>, Svetlana Biktemerova<sup>67</sup>, Thilo Birkenfeld<sup>48</sup>, David Blum<sup>54</sup>, Simon Blyth<sup>11</sup>, Anastasia Bolshakova<sup>67</sup>, Mathieu Bongrand<sup>47</sup>, Clément Bordereau<sup>44,40</sup>, Dominique Breton<sup>43</sup>, Augusto Brigatti<sup>57</sup>, Riccardo Brugnera<sup>61</sup>, Riccardo Bruno<sup>55</sup>, Antonio Budano<sup>64</sup>, Jose Busto<sup>46</sup>, Anatael Cabrera<sup>43</sup>, Barbara Caccianiga<sup>57</sup>, Hao Cai<sup>34</sup>, Xiao Cai<sup>11</sup>, Yanke Cai<sup>11</sup>, Zhiyan Cai<sup>11</sup>, Stéphane Callier<sup>44</sup>, Antonio Cammi<sup>59</sup>, Agustin Campeny<sup>6,5</sup>, Chuanya Cao<sup>11</sup>, Guofu Cao<sup>11</sup>, Jun Cao<sup>11</sup>, Rossella Caruso<sup>55</sup>, Cédric Cerna<sup>44</sup>, Vanessa Cerrone<sup>61,60</sup>, Chi Chan<sup>38</sup>, Jinfan Chang<sup>11</sup>, Yun Chang<sup>39</sup>, Chao Chen<sup>11</sup>, Guoming Chen<sup>28</sup>, Pingping Chen<sup>19</sup>, Shaomin Chen<sup>14</sup>, Yixue Chen<sup>12</sup>, Yu Chen<sup>21</sup>, Zhiyuan Chen<sup>11</sup>, Zikang Chen<sup>21</sup>, Jie Cheng<sup>12</sup>, Yaping Cheng<sup>8</sup>, Yu Chin Cheng<sup>40</sup>, Alexander Chepurnov<sup>69</sup>, Alexey Chetverikov<sup>67</sup>, Davide Chiesa<sup>58</sup>, Pietro Chimenti<sup>3</sup>, Ziliang Chu<sup>11</sup>, Artem Chukanov<sup>67</sup>, Gérard Claverie<sup>44</sup>, Catia Clementi<sup>62</sup>, Barbara Clerbaux<sup>2</sup>, Marta Colomer Molla<sup>2</sup>, Selma Conforti Di Lorenzo<sup>44</sup>, Alberto Coppi<sup>61,60</sup>, Daniele Corti<sup>60</sup>, Simon Csakli<sup>52</sup>, Flavio Dal Corso<sup>60</sup>, Olivia Dalager<sup>74</sup>, Jaydeep Datta<sup>2</sup>, Christophe De La Taille<sup>44</sup>, Zhi Deng<sup>14</sup>, Ziyan Deng<sup>11</sup>, Wilfried Depnering<sup>51</sup>, Xiaoyu Ding<sup>26</sup>, Xuefeng Ding<sup>11</sup>, Yayun Ding<sup>11</sup>, Bayu Dirgantara<sup>73</sup>, Carsten Dittrich<sup>52</sup>, Sergey Dmitrievsky<sup>67</sup>, Tadeas Dohnal<sup>41</sup>, Dmitry Dolzhikov<sup>67</sup>, Georgy Donchenko<sup>69</sup>, Jianmeng Dong<sup>14</sup>, Evgeny Doroshkevich<sup>68</sup>, Wei Dou<sup>14</sup>, Marcos Dracos<sup>45</sup>, Frédéric Druillole<sup>44</sup>, Ran Du<sup>11</sup>, Shuxian Du<sup>37</sup>, Katherine Dugas<sup>74</sup>, Stefano Dusini<sup>60</sup>, Hongyue Duyang<sup>26</sup>, Jessica Eck<sup>54</sup>, Timo Enqvist<sup>42</sup>, Andrea Fabbri<sup>64</sup>, Ulrike Fahrendholz<sup>52</sup>, Lei Fan<sup>11</sup>, Jian Fang<sup>11</sup>, Wenxing Fang<sup>11</sup>, Marco Fargetta<sup>55</sup>, Dmitry Fedoseev<sup>67</sup>, Zhengyong Fei<sup>11</sup>, Li-Cheng Feng<sup>38</sup>, Qichun Feng<sup>22</sup>, Federico Ferraro<sup>57</sup>, Amélie Fournier<sup>44</sup>, Haonan Gan<sup>32</sup>, Feng Gao<sup>2</sup>, Alberto Garfagnini<sup>61</sup>, Arsenii Gavrikov<sup>61,60</sup>, Marco Giammarchi<sup>57</sup>, Nunzio Giudice<sup>55</sup>, Maxim Gonchar<sup>67</sup>, Guanghua Gong<sup>14</sup>, Hui Gong<sup>14</sup>, Yuri Gornushkin<sup>67</sup>, Alexandre Göttel<sup>50,48</sup>, Marco Grassi<sup>61</sup>, Maxim Gromov<sup>69</sup>, Vasily Gromov<sup>67</sup>, Minghao Gu<sup>11</sup>, Xiaofei Gu<sup>37</sup>, Yu Gu<sup>20</sup>, Mengyun Guan<sup>11</sup>, Yuduo Guan<sup>11</sup>, Nunzio Guardone<sup>55</sup>, Cong Guo<sup>11</sup>, Wanlei Guo<sup>11</sup>, Xinheng Guo<sup>9</sup>, Caren Hagner<sup>49</sup>, Ran Han<sup>8</sup>, Yang Han<sup>21</sup>, Miao He<sup>11</sup>, Wei He<sup>11</sup>, Tobias Heinz<sup>54</sup>, Patrick Hellmuth<sup>44</sup>, Yuekun Heng<sup>11</sup>, Rafael Herrera<sup>6,5</sup>, YuenKeung Hor<sup>21</sup>, Shaojing Hou<sup>11</sup>, Yee Hsiung<sup>40</sup>, Bei-Zhen Hu<sup>40</sup>, Hang Hu<sup>21</sup>, Jianrun Hu<sup>11</sup>, Jun Hu<sup>11</sup>, Shouyang Hu<sup>10</sup>, Tao Hu<sup>11</sup>, Yuxiang Hu<sup>11</sup>, Zhuojun Hu<sup>21</sup>, Guihong Huang<sup>25</sup>, Hanxiong Huang<sup>10</sup>, Jinhao Huang<sup>11</sup>, Junting Huang<sup>30</sup>, Kaixuan Huang<sup>21</sup>, Wenhao Huang<sup>26</sup>, Xin Huang<sup>11</sup>, Xingtao Huang<sup>26</sup>, Yongbo Huang<sup>28</sup>, Jiaqi Hui<sup>30</sup>, Lei Huo<sup>22</sup>, Wenju Huo<sup>23</sup>, Cédric Huss<sup>44</sup>, Safeer Hussain<sup>66</sup>, Leonard Imbert<sup>47</sup>, Ara Ioannisian<sup>1</sup>, Roberto Isocrate<sup>60</sup>, Beatrice Jelmini<sup>61</sup>, Ignacio Jeria<sup>6</sup>, Xiaolu Ji<sup>11</sup>, Huihui Jia<sup>33</sup>, Junji Jia<sup>34</sup>, Siyu Jian<sup>10</sup>, Cailian Jiang<sup>27</sup>, Di Jiang<sup>23</sup>, Wei Jiang<sup>11</sup>, Xiaoshan Jiang<sup>11</sup>, Xiaoping Jing<sup>11</sup>, Cécile Jollet<sup>44</sup>, Philipp Kampmann<sup>53,50</sup>, Li Kang<sup>19</sup>, Rebin Karaparambil<sup>47</sup>, Narine Kazarian<sup>1</sup>, Ali Khan<sup>66</sup>, Amina Khatun<sup>70</sup>, Khanchai Khosonthongkee<sup>73</sup>, Denis Korablev<sup>67</sup>, Konstantin Kouzakov<sup>69</sup>, Alexey Krasnoperov<sup>67</sup>, Sergey Kuleshov<sup>5</sup>, Nikolay Kutovskiy<sup>67</sup>, Tobias Lachenmaier<sup>54</sup>, Cecilia Landini<sup>57</sup>, Sébastien Leblanc<sup>44</sup>, Victor Lebrin<sup>47</sup>, Frederic Lefevre<sup>47</sup>, Ruiting Lei<sup>19</sup>, Rupert Leitner<sup>41</sup>, Jason Leung<sup>38</sup>, Demin Li<sup>37</sup>, Fei Li<sup>11</sup>, Fule Li<sup>14</sup>, Gaosong Li<sup>11</sup>, Huiling Li<sup>11</sup>, Jiajun Li<sup>21</sup>, Mengzhao Li<sup>11</sup>, Min Li<sup>11</sup>, Nan Li<sup>17</sup>, Qingjiang Li<sup>17</sup>, Ruhui Li<sup>11</sup>, Rui Li<sup>30</sup>, Shanfeng Li<sup>19</sup>, Tao Li<sup>21</sup>, Teng Li<sup>26</sup>, Weidong Li<sup>11,15</sup>, Weiguo Li<sup>11</sup>, Xiaomei Li<sup>10</sup>, Xiaonan Li<sup>11</sup>, Xinglong Li<sup>10</sup>, Yi Li<sup>19</sup>, Yichen Li<sup>11</sup>, Yufeng Li<sup>11</sup>, Zepeng Li<sup>11</sup>, Zhaohan Li<sup>11</sup>, Zhibing Li<sup>21</sup>, Ziyuan Li<sup>21</sup>, Zonghai Li<sup>34</sup>, Hao Liang<sup>10</sup>, Hao Liang<sup>23</sup>, Jiajun Liao<sup>21</sup>, Ayut Limphirat<sup>73</sup>, Guey-Lin Lin<sup>38</sup>, Shengxin Lin<sup>19</sup>, Tao Lin<sup>11</sup>, Jiajie Ling<sup>21</sup>, Xin Ling<sup>24</sup>, Ivano

Lippi<sup>60</sup>, Caimei Liu<sup>11</sup>, Fang Liu<sup>12</sup>, Fengcheng Liu<sup>12</sup>, Haidong Liu<sup>37</sup>, Haotian Liu<sup>34</sup>, Hongbang Liu<sup>28</sup>, Hongjuan Liu<sup>24</sup>, Hongtao Liu<sup>21</sup>, Hui Liu<sup>20</sup>, Jianglai Liu<sup>30,31</sup>, Jiaxi Liu<sup>11</sup>, Jinchang Liu<sup>11</sup>, Min Liu<sup>24</sup>, Qian Liu<sup>15</sup>, Qin Liu<sup>23</sup>, Runxuan Liu<sup>50,48</sup>, Shenghui Liu<sup>11</sup>, Shubin Liu<sup>23</sup>, Shulin Liu<sup>11</sup>, Xiaowei Liu<sup>21</sup>, Xiwen Liu<sup>28</sup>, Xuewei Liu<sup>14</sup>, Yankai Liu<sup>35</sup>, Zhen Liu<sup>11</sup>, Alexey Lokhov<sup>69,68</sup>, Paolo Lombardi<sup>57</sup>, Claudio Lombardo<sup>55</sup>, Kai Loo<sup>42</sup>, Chuan Lu<sup>32</sup>, Haoqi Lu<sup>11</sup>, Jingbin Lu<sup>16</sup>, Junguang Lu<sup>11</sup>, Peizhi Lu<sup>21</sup>, Shuxiang Lu<sup>37</sup>, Bayarto Lubsandorzhiev<sup>68</sup>, Sultim Lubsandorzhiev<sup>68</sup>, Livia Ludhova<sup>50,48</sup>, Arslan Lukanov<sup>68</sup>, Daibin Luo<sup>11</sup>, Fengjiao Luo<sup>24</sup>, Guang Luo<sup>21</sup>, Jianyi Luo<sup>21</sup>, Shu Luo<sup>36</sup>, Wuming Luo<sup>11</sup>, Xiaojie Luo<sup>11</sup>, Vladimir Lyashuk<sup>68</sup>, Bangzheng Ma<sup>26</sup>, Bing Ma<sup>37</sup>, Qiumei Ma<sup>11</sup>, Si Ma<sup>11</sup>, Xiaoyan Ma<sup>11</sup>, Xubo Ma<sup>12</sup>, Jihane Maalmi<sup>43</sup>, Marco Magoni<sup>57</sup>, Jingyu Mai<sup>21</sup>, Yury Malyshkin<sup>53,50</sup>, Roberto Carlos Mandujano<sup>74</sup>, Fabio Mantovani<sup>56</sup>, Xin Mao<sup>8</sup>, Yajun Mao<sup>13</sup>, Stefano M. Mari<sup>64</sup>, Filippo Marini<sup>61</sup>, Agnese Martini<sup>63</sup>, Matthias Mayer<sup>52</sup>, Davit Mayilyan<sup>1</sup>, Ints Mednieks<sup>65</sup>, Yue Meng<sup>30</sup>, Anita Meraviglia<sup>53,50,48</sup>, Anselmo Meregaglia<sup>44</sup>, Emanuela Meroni<sup>57</sup>, David Meyhöfer<sup>49</sup>, Lino Miramonti<sup>57</sup>, Nikhil Mohan<sup>53,50,48</sup>, Paolo Montini<sup>64</sup>, Michele Montuschi<sup>56</sup>, Axel Müller<sup>54</sup>, Massimiliano Nastasi<sup>58</sup>, Dmitry V. Naumov<sup>67</sup>, Elena Naumova<sup>67</sup>, Diana Navas-Nicolas<sup>43</sup>, Igor Nemchenok<sup>67</sup>, Minh Thuan Nguyen Thi<sup>38</sup>, Alexey Nikolaev<sup>69</sup>, Feipeng Ning<sup>11</sup>, Zhe Ning<sup>11</sup>, Hiroshi Nunokawa<sup>4</sup>, Lothar Oberauer<sup>52</sup>, Juan Pedro Ochoa-Ricoux<sup>74,6,5</sup>, Alexander Olshevskiy<sup>67</sup>, Domizia Orestano<sup>64</sup>, Fausto Ortica<sup>62</sup>, Rainer Othegraven<sup>51</sup>, Alessandro Paoloni<sup>63</sup>, Sergio Parmeggiano<sup>57</sup>, Yatian Pei<sup>11</sup>, Luca Pelicci<sup>50,48</sup>, Anguo Peng<sup>24</sup>, Haiping Peng<sup>23</sup>, Yu Peng<sup>11</sup>, Zhaoyuan Peng<sup>11</sup>, Frédéric Perrot<sup>44</sup>, Pierre-Alexandre Petitjean<sup>2</sup>, Fabrizio Petrucci<sup>64</sup>, Oliver Pilarczyk<sup>51</sup>, Luis Felipe Piñeres Rico<sup>45</sup>, Artyom Popov<sup>69</sup>, Pascal Poussot<sup>45</sup>, Ezio Previtali<sup>58</sup>, Fazhi Qi<sup>11</sup>, Ming Qi<sup>27</sup>, Xiaohui Qi<sup>11</sup>, Sen Qian<sup>11</sup>, Xiaohui Qian<sup>11</sup>, Zhen Qian<sup>21</sup>, Hao Qiao<sup>13</sup>, Zhonghua Qin<sup>11</sup>, Shoukang Qiu<sup>24</sup>, Gioacchino Ranucci<sup>57</sup>, Reem Rasheed<sup>44</sup>, Alessandra Re<sup>57</sup>, Abdel Rebii<sup>44</sup>, Mariia Redchuk<sup>60</sup>, Bin Ren<sup>19</sup>, Jie Ren<sup>10</sup>, Barbara Ricci<sup>56</sup>, Mariam Rifai<sup>50,48</sup>, Mathieu Roche<sup>44</sup>, Narongkiat Rodphai<sup>11</sup>, Aldo Romani<sup>62</sup>, Bedřich Roskovec<sup>41</sup>, Xichao Ruan<sup>10</sup>, Arseniy Rybnikov<sup>67</sup>, Andrey Sadovsky<sup>67</sup>, Paolo Saggese<sup>57</sup>, Deshan Sandanayake<sup>45</sup>, Simone Sanfilippo<sup>64</sup>, Anut Sangka<sup>72</sup>, Utane Sawangwit<sup>72</sup>, Michaela Schever<sup>50,48</sup>, Cédric Schwab<sup>45</sup>, Konstantin Schweizer<sup>52</sup>, Alexandr Selyunin<sup>67</sup>, Andrea Serafini<sup>61</sup>, Mariangela Settimo<sup>47</sup>, Vladislav Sharov<sup>67</sup>, Arina Shaydurova<sup>67</sup>, Jingyan Shi<sup>11</sup>, Yanan Shi<sup>11</sup>, Vitaly Shutov<sup>67</sup>, Andrey Sidorenkov<sup>68</sup>, Fedor Šimkovic<sup>70</sup>, Apeksha Singhal<sup>50,48</sup>, Chiara Sirignano<sup>61</sup>, Jaruchit Siripak<sup>73</sup>, Monica Sisti<sup>58</sup>, Mikhail Smirnov<sup>21</sup>, Oleg Smirnov<sup>67</sup>, Thiago Sogo-Bezerra<sup>47</sup>, Sergey Sokolov<sup>67</sup>, Julanan Songwadhana<sup>73</sup>, Boonrucksar Soonthornthum<sup>72</sup>, Albert Sotnikov<sup>67</sup>, Ondřej Šrámek<sup>41</sup>, Warintorn Sreethawong<sup>73</sup>, Achim Stahl<sup>48</sup>, Luca Stanco<sup>60</sup>, Konstantin Stankevich<sup>69</sup>, Hans Steiger<sup>51,52</sup>, Jochen Steinmann<sup>48</sup>, Tobias Sterr<sup>54</sup>, Matthias Raphael Stock<sup>52</sup>, Virginia Strati<sup>56</sup>, Alexander Studenikin<sup>69</sup>, Jun Su<sup>21</sup>, Shifeng Sun<sup>12</sup>, Xilei Sun<sup>11</sup>, Yongjie Sun<sup>23</sup>, Yongzhao Sun<sup>11</sup>, Zhengyang Sun<sup>31</sup>, Narumon Suwonjandee<sup>71</sup>, Michal Szelezniak<sup>45</sup>, Akira Takenaka<sup>31</sup>, Jian Tang<sup>21</sup>, Qiang Tang<sup>21</sup>, Quan Tang<sup>24</sup>, Xiao Tang<sup>11</sup>, Vidhya Thara Hariharan<sup>49</sup>, Eric Theisen<sup>51</sup>, Alexander Tietzsch<sup>54</sup>, Igor Tkachev<sup>68</sup>, Tomas Tmej<sup>41</sup>, Marco Danilo Claudio Torri<sup>57</sup>, Francesco Tortorici<sup>55</sup>, Konstantin Treskov<sup>67</sup>, Andrea Triossi<sup>61</sup>, Riccardo Triozzi<sup>61,60</sup>, Wladyslaw Trzaska<sup>42</sup>, Yu-Chen Tung<sup>40</sup>, Cristina Tuve<sup>55</sup>, Nikita Ushakov<sup>68</sup>, Vadim Vedin<sup>65</sup>, Giuseppe Verde<sup>55</sup>, Maxim Vialkov<sup>69</sup>, Benoit Viaud<sup>47</sup>, Cornelius Moritz Vollbrecht<sup>50,48</sup>, Katharina von Sturm<sup>61</sup>, Vit Vorobel<sup>41</sup>, Dmitriy Voronin<sup>68</sup>, Lucia Votano<sup>63</sup>, Pablo Walker<sup>6,5</sup>, Caishen Wang<sup>19</sup>, Chung-Hsiang Wang<sup>39</sup>, En Wang<sup>37</sup>, Guoli Wang<sup>22</sup>, Jian Wang<sup>23</sup>, Jun Wang<sup>21</sup>, Lu Wang<sup>11</sup>, Meng Wang<sup>24</sup>, Meng Wang<sup>26</sup>, Ruiguang Wang<sup>11</sup>, Siguang Wang<sup>13</sup>, Wei Wang<sup>21</sup>, Wenshuai Wang<sup>11</sup>, Xi Wang<sup>17</sup>, Xiangyue Wang<sup>21</sup>, Yangfu Wang<sup>11</sup>, Yaoguang Wang<sup>11</sup>, Yi Wang<sup>11</sup>, Yi Wang<sup>14</sup>, Yifang Wang<sup>11</sup>, Yuanqing Wang<sup>14</sup>, Yuyi Wang<sup>14</sup>, Zhe Wang<sup>14</sup>, Zheng Wang<sup>11</sup>, Zhimin Wang<sup>11</sup>, Apimook Watcharangkool<sup>72</sup>, Wei Wei<sup>11</sup>, Wei Wei<sup>26</sup>, Wenlu Wei<sup>11</sup>, Yadong Wei<sup>19</sup>, Kaile Wen<sup>11</sup>, Liangjian Wen<sup>11</sup>, Jun Weng<sup>14</sup>, Christopher Wiebusch<sup>48</sup>, Rosmarie Wirth<sup>49</sup>, Bjoern Wonsak<sup>49</sup>, Diru Wu<sup>11</sup>, Qun Wu<sup>26</sup>, Yiyang Wu<sup>14</sup>, Zhi Wu<sup>11</sup>, Michael Wurm<sup>51</sup>, Jacques Wurtz<sup>45</sup>, Christian Wysotzki<sup>48</sup>, Yufei Xi<sup>32</sup>, Dongmei Xia<sup>18</sup>, Xiang Xiao<sup>21</sup>, Xiaochuan Xie<sup>28</sup>, Yuguang Xie<sup>11</sup>, Zhangquan Xie<sup>11</sup>, Zhao Xin<sup>11</sup>, Zhizhong Xing<sup>11</sup>, Benda Xu<sup>14</sup>, Cheng Xu<sup>24</sup>, Donglian Xu<sup>31,30</sup>, Fanrong Xu<sup>20</sup>, Hangkun Xu<sup>11</sup>, Jilei Xu<sup>11</sup>, Jing Xu<sup>9</sup>, Meihang Xu<sup>11</sup>, Yin Xu<sup>33</sup>, Yu Xu<sup>21</sup>, Baojun Yan<sup>11</sup>, Qiyu Yan<sup>15</sup>, Taylor Yan<sup>73</sup>, Xiongbo Yan<sup>11</sup>, Yupeng Yan<sup>73</sup>, Changgen Yang<sup>11</sup>, Chengfeng Yang<sup>28</sup>, Jie Yang<sup>37</sup>, Lei Yang<sup>19</sup>, Xiaoyu Yang<sup>11</sup>, Yifan Yang<sup>11</sup>, Yifan Yang<sup>2</sup>, Haifeng Yao<sup>11</sup>, Jiaxuan Ye<sup>11</sup>, Mei Ye<sup>11</sup>, Ziping Ye<sup>31</sup>, Frédéric Yermia<sup>47</sup>, Zhengyun You<sup>21</sup>, Boxiang Yu<sup>11</sup>, Chiye Yu<sup>19</sup>, Chunxu Yu<sup>33</sup>, Guojun Yu<sup>27</sup>, Hongzhao Yu<sup>21</sup>, Miao Yu<sup>34</sup>, Xianghui Yu<sup>33</sup>, Zeyuan Yu<sup>11</sup>, Zezhong Yu<sup>11</sup>, Cenxi Yuan<sup>21</sup>, Chengzhuo Yuan<sup>11</sup>, Ying Yuan<sup>13</sup>, Zhenxiong Yuan<sup>14</sup>, Baobiao Yue<sup>21</sup>, Noman Zafar<sup>66</sup>, Vitalii Zavadskyi<sup>67</sup>, Shan Zeng<sup>11</sup>, Tingxuan Zeng<sup>11</sup>, Yuda Zeng<sup>21</sup>, Liang Zhan<sup>11</sup>, Aiqiang Zhang<sup>14</sup>, Bin Zhang<sup>37</sup>, Binting Zhang<sup>11</sup>, Feiyang Zhang<sup>30</sup>, Haosen Zhang<sup>11</sup>, Honghao Zhang<sup>21</sup>, Jialiang Zhang<sup>27</sup>, Jiawen Zhang<sup>11</sup>, Jie Zhang<sup>11</sup>, Jingbo Zhang<sup>22</sup>, Jinnan Zhang<sup>11</sup>, Mohan Zhang<sup>11</sup>, Peng Zhang<sup>11</sup>, Qingmin Zhang<sup>35</sup>, Shiqi Zhang<sup>21</sup>, Shu Zhang<sup>21</sup>, Shuihan Zhang<sup>11</sup>, Siyuan Zhang<sup>28</sup>, Tao Zhang<sup>30</sup>, Xiaomei Zhang<sup>11</sup>, Xin Zhang<sup>11</sup>, Xuantong Zhang<sup>11</sup>, Yinhong Zhang<sup>11</sup>, Yiyu Zhang<sup>11</sup>, Yongpeng Zhang<sup>11</sup>, Yu Zhang<sup>11</sup>, Yuanyuan Zhang<sup>31</sup>, Yumei Zhang<sup>21</sup>, Zhenyu Zhang<sup>34</sup>, Zhijian Zhang<sup>19</sup>, Jie Zhao<sup>11</sup>, Rong Zhao<sup>21</sup>, Runze Zhao<sup>11</sup>, Shujun Zhao<sup>37</sup>, Dongqin Zheng<sup>20</sup>, Hua Zheng<sup>19</sup>, Yangheng Zheng<sup>15</sup>, Weirong Zhong<sup>20</sup>, Jing Zhou<sup>10</sup>, Li Zhou<sup>11</sup>, Nan Zhou<sup>23</sup>, Shun Zhou<sup>11</sup>, Tong Zhou<sup>11</sup>, Xiang Zhou<sup>34</sup>, Jingsen Zhu<sup>29</sup>, Kangfu Zhu<sup>35</sup>, Kejun Zhu<sup>11</sup>, Zhihang Zhu<sup>11</sup>, Bo Zhuang<sup>11</sup>, Honglin Zhuang<sup>11</sup>, Liang Zong<sup>14</sup>, Jiaheng Zou<sup>11</sup>, Jan Züfle<sup>54</sup>, Sebastian Zwickel<sup>52</sup>

- <sup>2</sup> Université Libre de Bruxelles, Brussels, Belgium
- <sup>3</sup> Universidade Estadual de Londrina, Londrina, Brazil
- <sup>4</sup> Pontificia Universidade Catolica do Rio de Janeiro, Rio de Janeiro, Brazil
- <sup>5</sup> Millennium Institute for SubAtomic Physics at the High-energy Frontier (SAPHIR), ANID, Chile
- <sup>6</sup> Pontificia Universidad Católica de Chile, Santiago, Chile
- <sup>7</sup> Universidad Tecnica Federico Santa Maria, Valparaiso, Chile
- <sup>8</sup> Beijing Institute of Spacecraft Environment Engineering, Beijing, China
- <sup>9</sup> Beijing Normal University, Beijing, China
- <sup>10</sup> China Institute of Atomic Energy, Beijing, China
- <sup>11</sup> Institute of High Energy Physics, Beijing, China
- <sup>12</sup> North China Electric Power University, Beijing, China
- <sup>13</sup> School of Physics, Peking University, Beijing, China
- <sup>14</sup> Tsinghua University, Beijing, China
- <sup>15</sup> University of Chinese Academy of Sciences, Beijing, China
- $^{16}\ Jilin\ University,\ Changchun,\ China$
- <sup>17</sup> College of Electronic Science and Engineering, National University of Defense Technology, Changsha, China
- $^{18}\ Chongqing\ University,\ Chongqing,\ China$
- <sup>19</sup> Dongguan University of Technology, Dongguan, China
- <sup>20</sup> Jinan University, Guangzhou, China
- <sup>21</sup> Sun Yat-Sen University, Guangzhou, China
- <sup>22</sup> Harbin Institute of Technology, Harbin, China
- <sup>23</sup> University of Science and Technology of China, Hefei, China
- <sup>24</sup> The Radiochemistry and Nuclear Chemistry Group in University of South China, Hengyang, China
- <sup>25</sup> Wuyi University, Jiangmen, China
- <sup>26</sup> Shandong University, Jinan, China, and Key Laboratory of Particle Physics and Particle Irradiation of Ministry of Education, Shandong University, Qingdao, China
- <sup>27</sup> Nanjing University, Nanjing, China
- <sup>28</sup> Guangxi University, Nanning, China
- <sup>29</sup> East China University of Science and Technology, Shanghai, China
- <sup>30</sup> School of Physics and Astronomy, Shanghai Jiao Tong University, Shanghai, China
- <sup>31</sup> Tsung-Dao Lee Institute, Shanghai Jiao Tong University, Shanghai, China
- <sup>32</sup> Institute of Hydrogeology and Environmental Geology, Chinese Academy of Geological Sciences, Shijiazhuang, China

<sup>&</sup>lt;sup>1</sup> Yerevan Physics Institute, Yerevan, Armenia

- <sup>33</sup> Nankai University, Tianjin, China
- <sup>34</sup> Wuhan University, Wuhan, China
- <sup>35</sup> Xi'an Jiaotong University, Xi'an, China
- <sup>36</sup> Xiamen University, Xiamen, China
- <sup>37</sup> School of Physics and Microelectronics, Zhengzhou University, Zhengzhou, China
- <sup>38</sup> Institute of Physics, National Yang Ming Chiao Tung University, Hsinchu
- <sup>39</sup> National United University, Miao-Li
- <sup>40</sup> Department of Physics, National Taiwan University, Taipei
- <sup>41</sup> Charles University, Faculty of Mathematics and Physics, Prague, Czech Republic
- <sup>42</sup> University of Jyvaskyla, Department of Physics, Jyvaskyla, Finland
- <sup>43</sup> IJCLab, Université Paris-Saclay, CNRS/IN2P3, 91405 Orsay, France
- <sup>44</sup> Univ. Bordeaux, CNRS, LP2I, UMR 5797, F-33170 Gradignan, France
- <sup>45</sup> IPHC, Université de Strasbourg, CNRS/IN2P3, F-67037 Strasbourg, France
- <sup>46</sup> Aix Marseille Univ., CNRS/IN2P3, CPPM, Marseille, France
- <sup>47</sup> SUBATECH, Université de Nantes, IMT Atlantique, CNRS-IN2P3, Nantes, France
- <sup>48</sup> III. Physikalisches Institut B, RWTH Aachen University, Aachen, Germany
- <sup>49</sup> Institute of Experimental Physics, University of Hamburg, Hamburg, Germany
- <sup>50</sup> Forschungszentrum Jülich GmbH, Nuclear Physics Institute IKP-2, Jülich, Germany
- <sup>51</sup> Institute of Physics and EC PRISMA<sup>+</sup>, Johannes Gutenberg Universität Mainz, Mainz, Germany
- <sup>52</sup> Technische Universität München, München, Germany
- <sup>53</sup> Helmholtzzentrum für Schwerionenforschung, Planckstrasse 1, D-64291 Darmstadt, Germany
- <sup>54</sup> Eberhard Karls Universität Tübingen, Physikalisches Institut, Tübingen, Germany
- <sup>55</sup> INFN Catania and Dipartimento di Fisica e Astronomia dell Università di Catania, Catania, Italy
   <sup>56</sup> Department of Physics and Earth Science, University of Ferrara and INFN Sezione di Ferrara, Ferrara,
- Italy
- <sup>57</sup> INFN Sezione di Milano and Dipartimento di Fisica dell Università di Milano, Milano, Italy
- <sup>58</sup> INFN Milano Bicocca and University of Milano Bicocca, Milano, Italy
- <sup>59</sup> INFN Milano Bicocca and Politecnico of Milano, Milano, Italy
- <sup>60</sup> INFN Sezione di Padova, Padova, Italy
- <sup>61</sup> Dipartimento di Fisica e Astronomia dell'Università di Padova and INFN Sezione di Padova, Padova, Italy
- <sup>62</sup> INFN Sezione di Perugia and Dipartimento di Chimica, Biologia e Biotecnologie dell'Università di Perugia, Perugia, Italy
- 63 Laboratori Nazionali di Frascati dell'INFN, Roma, Italy
- <sup>64</sup> University of Roma Tre and INFN Sezione Roma Tre, Roma, Italy
- <sup>65</sup> Institute of Electronics and Computer Science, Riga, Latvia
- <sup>66</sup> Pakistan Institute of Nuclear Science and Technology, Islamabad, Pakistan
- <sup>67</sup> Joint Institute for Nuclear Research, Dubna, Russia
- <sup>68</sup> Institute for Nuclear Research of the Russian Academy of Sciences, Moscow, Russia
- <sup>69</sup> Lomonosov Moscow State University, Moscow, Russia
- <sup>70</sup> Comenius University Bratislava, Faculty of Mathematics, Physics and Informatics, Bratislava, Slovakia
- <sup>71</sup> Department of Physics, Faculty of Science, Chulalongkorn University, Bangkok, Thailand
- <sup>72</sup> National Astronomical Research Institute of Thailand, Chiang Mai, Thailand
- <sup>73</sup> Suranaree University of Technology, Nakhon Ratchasima, Thailand
- <sup>74</sup> Department of Physics and Astronomy, University of California, Irvine, California, U.S.A.